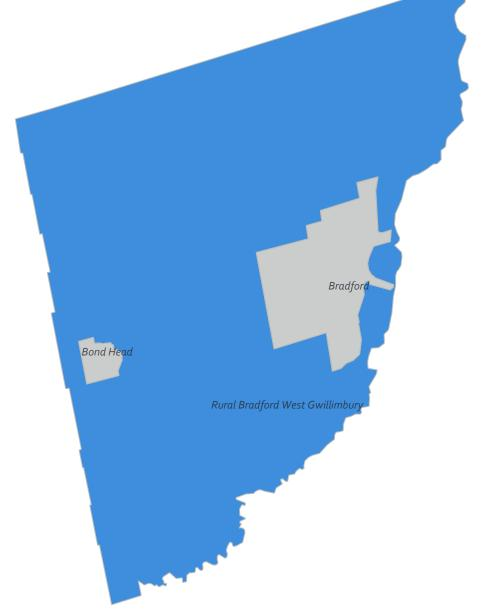
# **COMMUNITY HOUSING MARKET REPORT**



SIMCOE - Bradford West Gwillimbury Q1 2024



#### **SUMMARY OF EXISTING HOME TRANSACTIONS**

# All Home Types 2024 Q1

# **Bradford West Gwillimbury**

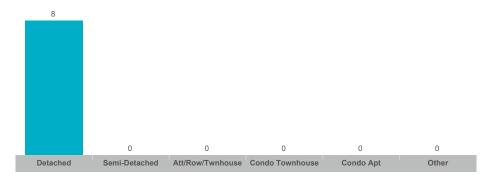
Community	Sales	Dollar Volume	Average Price	Median Price	New Listings	Active Listings	Avg. SP/LP	Avg. DOM
Bond Head	0				8	7		
Bradford	109	\$116,178,367	\$1,065,857	\$1,030,000	203	68	100%	26
Rural Bradford West Gwillimbury	8	\$10,937,500	\$1,367,188	\$1,172,500	23	11	98%	20

# Number of Transactions 0 0 0 0 0 0 0 0 Detached Semi-Detached Att/Row/Twnhouse Condo Townhouse Condo Apt Other

# Average/Median Selling Price



### **Number of New Listings**



Sales-to-New Listings Ratio

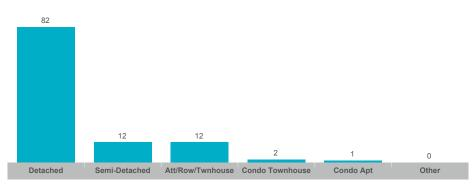


# **Average Days on Market**

# **Average Sales Price to List Price Ratio**

Detached	Semi-Detached	Att/Row/Twnhouse	Condo Townhouse	Condo Apt	Other	Detached	Semi-Detached	Att/Row/Twnhouse	Condo Townhouse	Condo Apt	Other

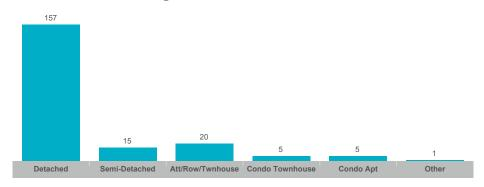
#### **Number of Transactions**



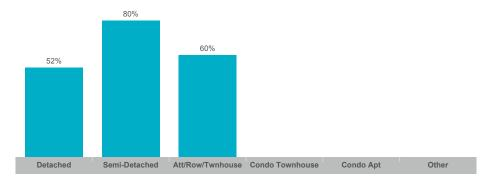
#### **Average/Median Selling Price**



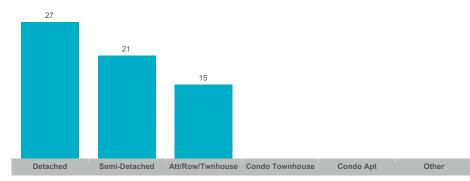
#### **Number of New Listings**



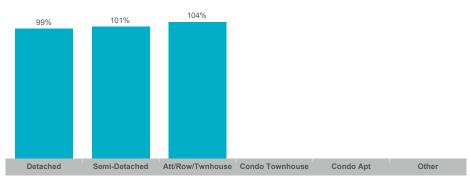
## Sales-to-New Listings Ratio



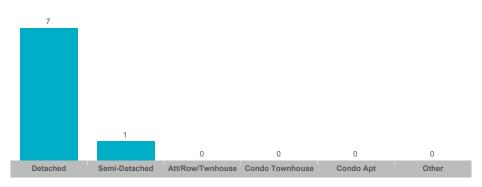
# **Average Days on Market**



# **Average Sales Price to List Price Ratio**



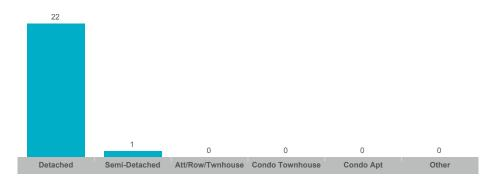
#### **Number of Transactions**



#### **Average/Median Selling Price**



#### **Number of New Listings**



# Sales-to-New Listings Ratio



# **Average Days on Market**



# **Average Sales Price to List Price Ratio**

