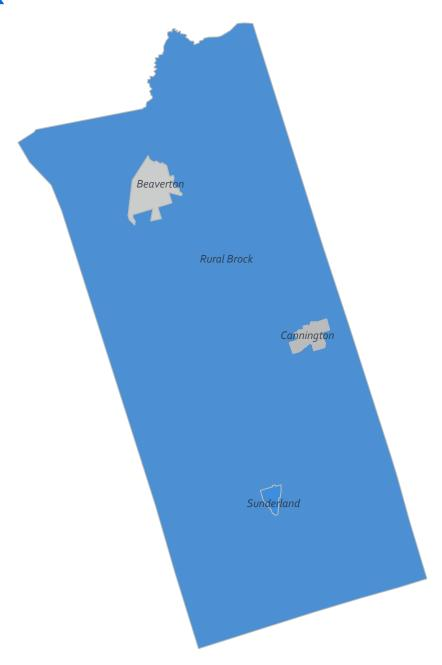
COMMUNITY HOUSING MARKET REPORT



DURHAM - Brock Q1 2024

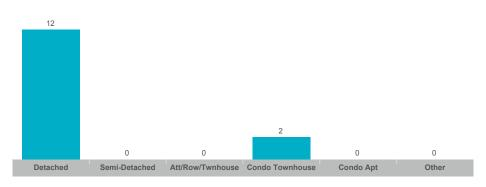


SUMMARY OF EXISTING HOME TRANSACTIONS

All Home Types 2024 Q1

Brock

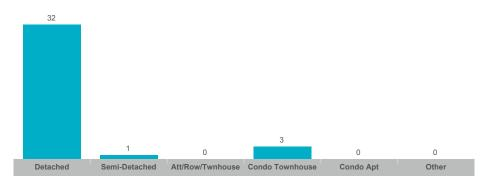
Community	Sales	Dollar Volume	Average Price	Median Price	New Listings	Active Listings	Avg. SP/LP	Avg. DOM
Beaverton	14	\$9,809,900	\$700,707	\$725,500	36	19	101%	37
Cannington	5	\$3,727,400	\$745,480	\$657,400	10	5	95%	39
Rural Brock	6	\$4,187,500	\$697,917	\$725,000	14	8	96%	54
Sunderland	11	\$8,638,000	\$785,273	\$800,000	13	0	94%	28



Average/Median Selling Price



Number of New Listings



Sales-to-New Listings Ratio

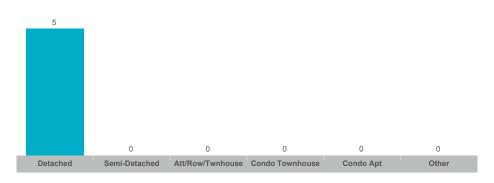


Average Days on Market



Average Sales Price to List Price Ratio

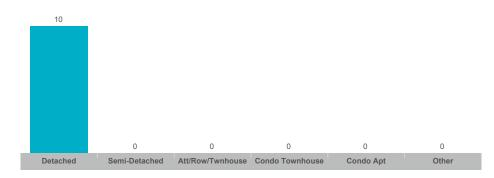




Average/Median Selling Price



Number of New Listings



Sales-to-New Listings Ratio

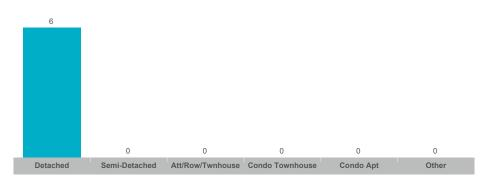


Average Days on Market



Average Sales Price to List Price Ratio

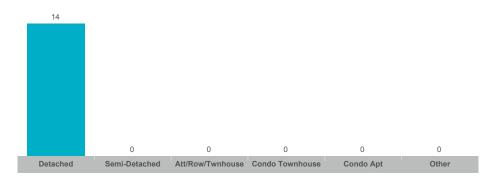




Average/Median Selling Price



Number of New Listings




Sales-to-New Listings Ratio

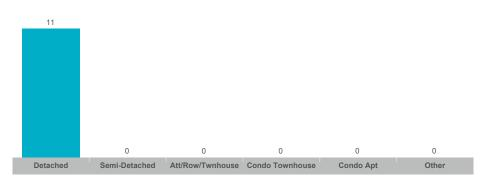


Average Days on Market



Average Sales Price to List Price Ratio

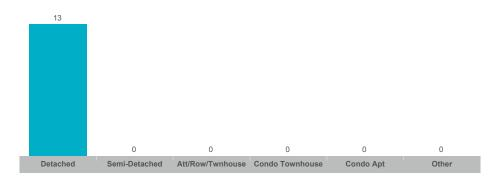




Average/Median Selling Price



Number of New Listings



Sales-to-New Listings Ratio



Average Days on Market



Average Sales Price to List Price Ratio

