COMMUNITY HOUSING MARKET REPORT



NORTHUMBERLAND - Cramahe

Q1 2024



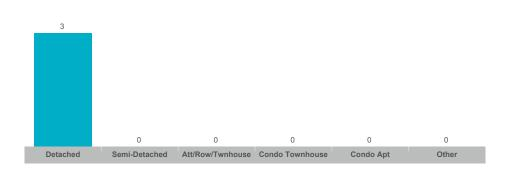
SUMMARY OF EXISTING HOME TRANSACTIONS

All Home Types 2024 Q1

Cramahe

Community	Sales	Dollar Volume	Average Price	Median Price	New Listings	Active Listings	Avg. SP/LP	Avg. DOM
Castleton	3	\$2,834,000	\$944,667	\$929,000	11	8	99%	52
Colborne	19	\$11,851,900	\$623,784	\$630,000	20	10	99%	60
Rural Cramahe	6	\$5,190,000	\$865,000	\$825,000	16	8	97%	53

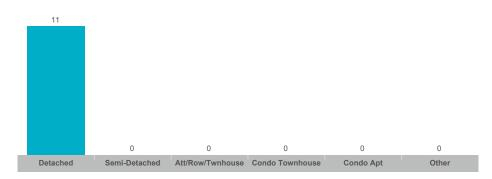
Number of Transactions



Average/Median Selling Price



Number of New Listings




Sales-to-New Listings Ratio



Average Days on Market

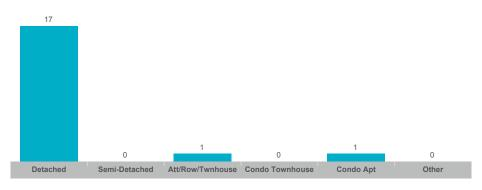


Average Sales Price to List Price Ratio



Cramahe: Colborne

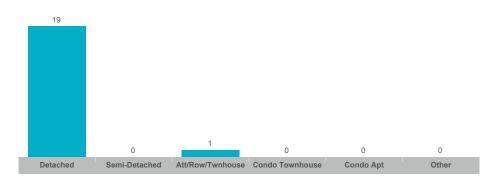
Number of Transactions



Average/Median Selling Price



Number of New Listings



Sales-to-New Listings Ratio



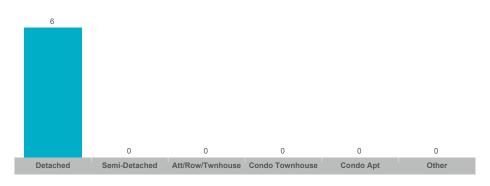
Average Days on Market



Average Sales Price to List Price Ratio



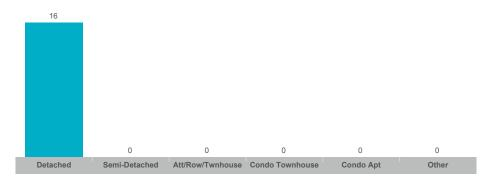
Number of Transactions



Average/Median Selling Price



Number of New Listings



Sales-to-New Listings Ratio



Average Days on Market



Average Sales Price to List Price Ratio

