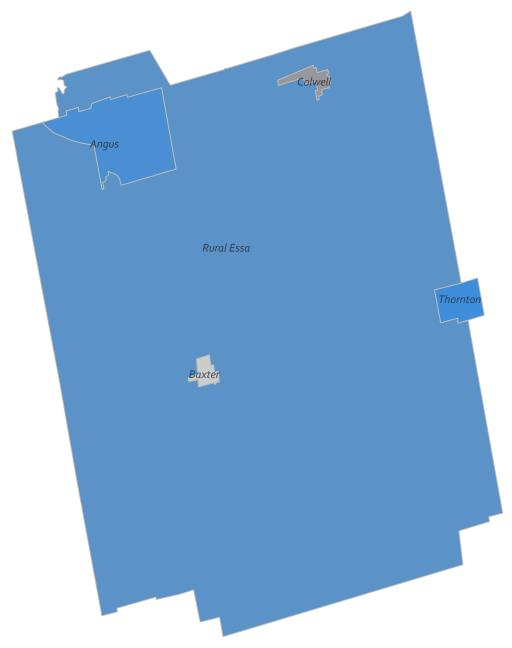
# **COMMUNITY HOUSING MARKET REPORT**



SIMCOE - Essa

Q1 2024

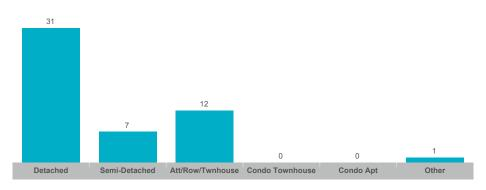


#### **SUMMARY OF EXISTING HOME TRANSACTIONS**

# All Home Types 2024 Q1

# Essa

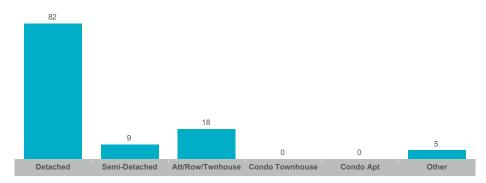
Community	Sales	Dollar Volume	Average Price	Median Price	New Listings	Active Listings	Avg. SP/LP	Avg. DOM
Angus	51	\$36,901,767	\$723,564	\$717,000	114	34	98%	28
Baxter	0				5	5		
Colwell	1				1	0		
Rural Essa	7	\$7,887,500	\$1,126,786	\$1,100,000	20	10	95%	28
Thornton	5	\$5,624,250	\$1,124,850	\$875,000	15	8	99%	15



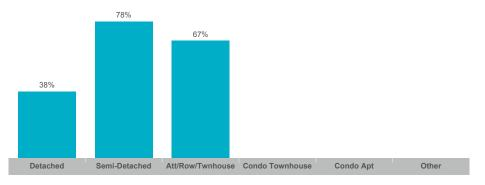
#### **Average/Median Selling Price**



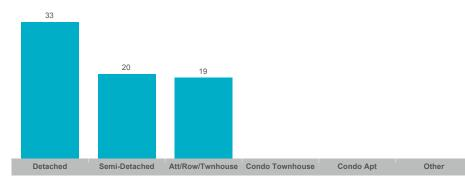
#### **Number of New Listings**



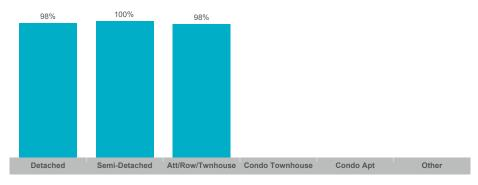
Sales-to-New Listings Ratio



# **Average Days on Market**



# **Average Sales Price to List Price Ratio**

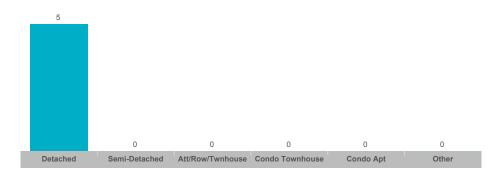


# Number of Transactions 0 0 0 0 0 0 0 Detached Semi-Detached Att/Row/Twnhouse Condo Townhouse Condo Apt Other

# Average/Median Selling Price



# **Number of New Listings**



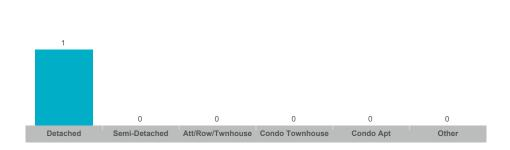
Sales-to-New Listings Ratio



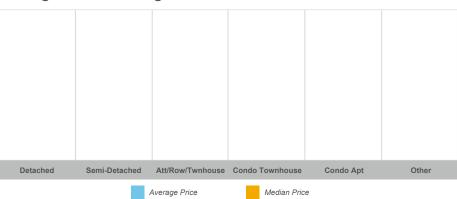
# **Average Days on Market**

# **Average Sales Price to List Price Ratio**

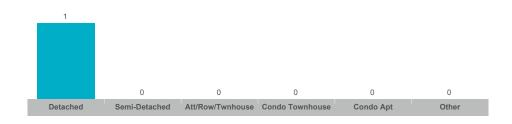
Detached	Semi-Detached	Att/Row/Twnhouse	Condo Townhouse	Condo Apt	Other	Detached	Semi-Detached	Att/Row/Twnhouse	Condo Townhouse	Condo Apt	Other



#### Average/Median Selling Price



# **Number of New Listings**



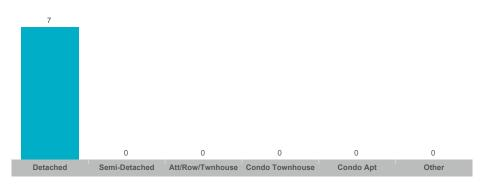
Sales-to-New Listings Ratio



# **Average Days on Market**

# **Average Sales Price to List Price Ratio**

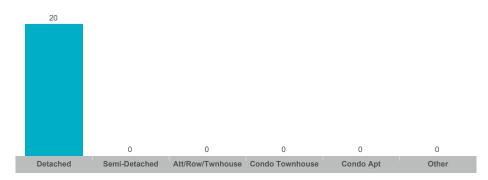
Detached Semi-Detached Att/Row/Twnhouse Condo Townhouse Condo Apt Other Detached Semi-Detached Att/Row/Twnhouse Condo Townhouse Condo Apt Other												
	Detached	Semi-Detached	Att/Row/Twnhouse	Condo Townhouse	Condo Apt	Other	Detached	Semi-Detached	Att/Row/Twnhouse	Condo Townhouse	Condo Apt	Other



#### Average/Median Selling Price



#### **Number of New Listings**



## Sales-to-New Listings Ratio

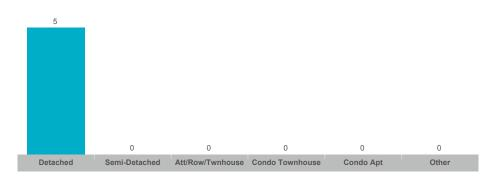


# **Average Days on Market**



## **Average Sales Price to List Price Ratio**

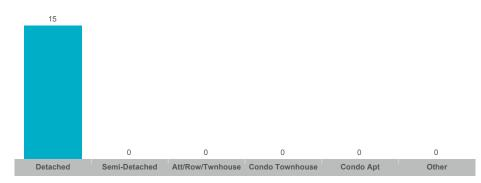




#### **Average/Median Selling Price**



#### **Number of New Listings**



## Sales-to-New Listings Ratio



# **Average Days on Market**



# **Average Sales Price to List Price Ratio**

