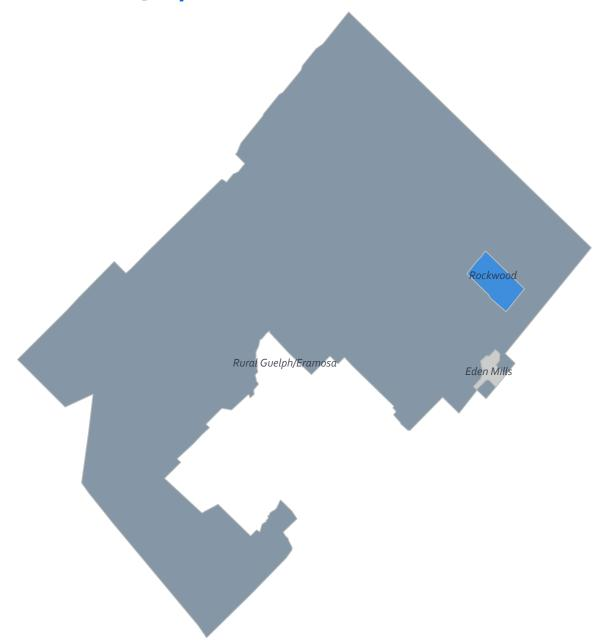
COMMUNITY HOUSING MARKET REPORT



WELLINGTON - Guelph/Eramosa

Q1 2024




SUMMARY OF EXISTING HOME TRANSACTIONS

All Home Types 2024 Q1

Guelph/Eramosa

Community	Sales	Dollar Volume	Average Price	Median Price	New Listings	Active Listings	Avg. SP/LP	Avg. DOM
Eden Mills	0	•			1	0		
Rockwood	12	\$13,555,500	\$1,129,625	\$1,036,500	27	4	95%	22
Rural Guelph/Eramosa	6	\$7,599,900	\$1,266,650	\$990,000	19	8	96%	32

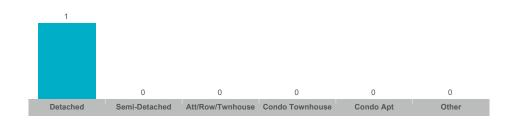
Number of Transactions



Average/Median Selling Price



Number of New Listings



Sales-to-New Listings Ratio

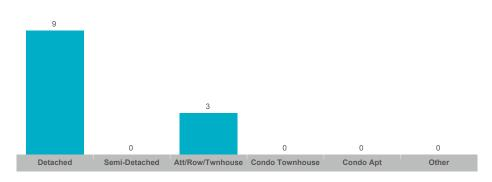


Average Days on Market

Average Sales Price to List Price Ratio

Detached S	Semi-Detached	Att/Row/Twnhouse	Condo Townhouse	Condo Apt	Other	Detached	Semi-Detached	Att/Row/Twnhouse	Condo Townhouse	Condo Apt	Other

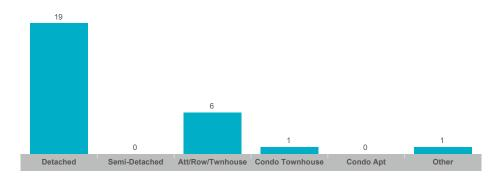
Number of Transactions



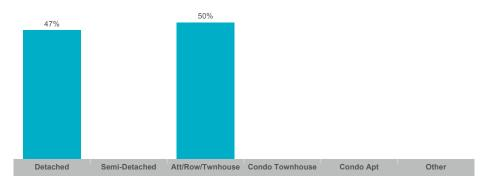
Average/Median Selling Price



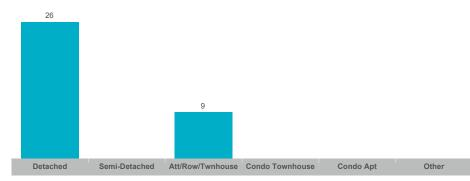
Number of New Listings



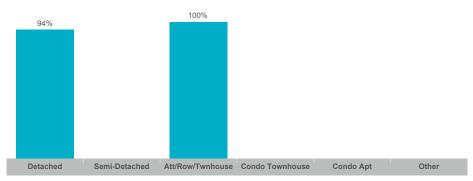
Sales-to-New Listings Ratio



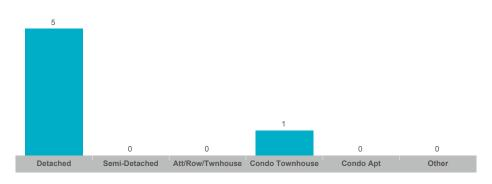
Average Days on Market



Average Sales Price to List Price Ratio



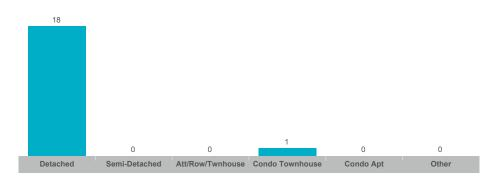
Number of Transactions



Average/Median Selling Price



Number of New Listings



Sales-to-New Listings Ratio



Average Days on Market



Average Sales Price to List Price Ratio

