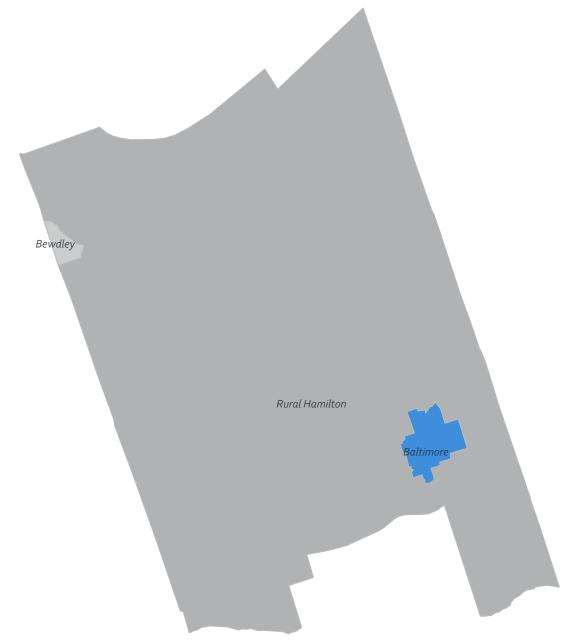
# **COMMUNITY HOUSING MARKET REPORT**



**NORTHUMBERLAND - Hamilton Township** 

Q1 2024



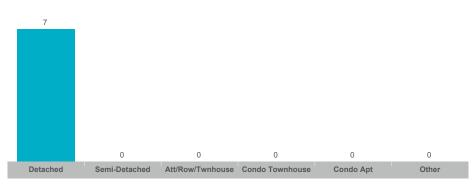
#### **SUMMARY OF EXISTING HOME TRANSACTIONS**

# All Home Types 2024 Q1

# **Hamilton Township**

Community	Sales	Dollar Volume	Average Price	Median Price	New Listings	Active Listings	Avg. SP/LP	Avg. DOM
Baltimore	7	\$5,185,899	\$740,843	\$740,000	16	8	99%	53
Bewdley	3	\$1,735,000	\$578,333	\$540,000	10	3	99%	25
Rural Hamilton	7	\$5,700,000	\$814,286	\$510,000	4	4	99%	50

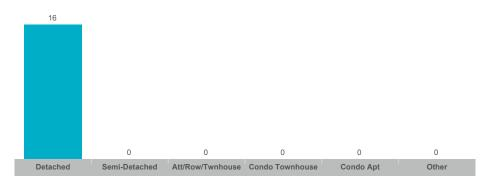
#### **Number of Transactions**



#### **Average/Median Selling Price**



#### **Number of New Listings**



#### Sales-to-New Listings Ratio



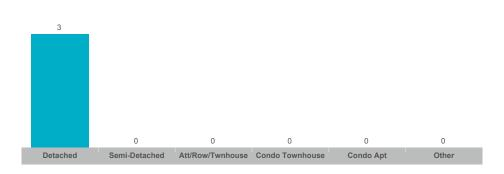
# **Average Days on Market**



# **Average Sales Price to List Price Ratio**



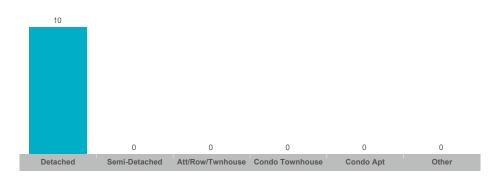
#### **Number of Transactions**



#### **Average/Median Selling Price**



#### **Number of New Listings**




#### Sales-to-New Listings Ratio



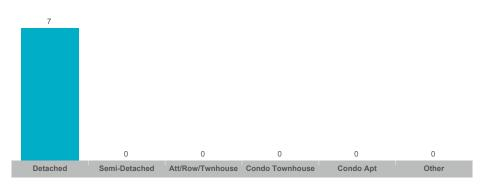
# **Average Days on Market**



# **Average Sales Price to List Price Ratio**



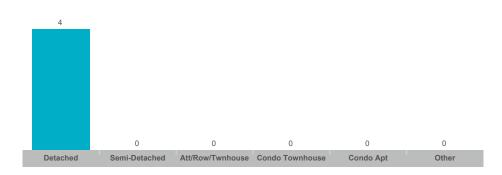
#### **Number of Transactions**



#### **Average/Median Selling Price**



### **Number of New Listings**



## Sales-to-New Listings Ratio



# **Average Days on Market**



# **Average Sales Price to List Price Ratio**

