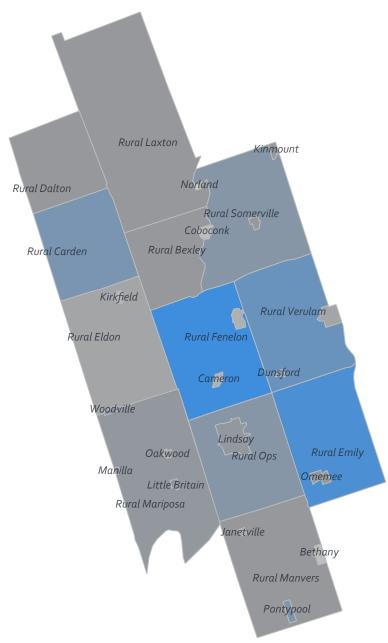
COMMUNITY HOUSING MARKET REPORT



KAWARTHA LAKES

Q1 2024



SUMMARY OF EXISTING HOME TRANSACTIONS

All Home Types 2024 Q1

Kawartha Lakes

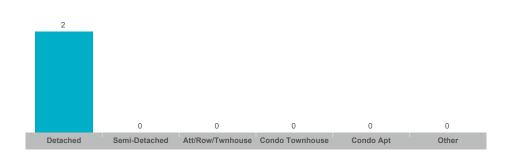
Community	Sales	Dollar Volume	Average Price	Median Price	New Listings	Active Listings	Avg. SP/LP	Avg. DOM
Bethany	2				4	1		
Bobcaygeon	14	\$9,243,000	\$660,214	\$682,500	54	27	97%	42
Burnt River	3	\$1,820,000	\$606,667	\$615,000	3	0	98%	25
Cameron	2				16	8		
Coboconk	1				10	7		
Dunsford	3	\$1,560,000	\$520,000	\$560,000	13	9	99%	26
Fenelon Falls	9	\$8,722,000	\$969,111	\$835,000	29	24	94%	73
Havelock	0				0	0		
Janetville	3	\$3,305,000	\$1,101,667	\$810,000	7	4	96%	55
Kinmount	4	\$1,725,000	\$431,250	\$400,000	3	1	94%	88
Kirkfield	2				16	9		
Lindsay	96	\$60,401,688	\$629,184	\$600,000	199	75	98%	38
Little Britain	8	\$7,715,000	\$964,375	\$815,000	17	7	97%	32
Manilla	2				1	0		
Norland	0				3	4		
Oakwood	2				1	1		
Omemee	11	\$8,266,000	\$751,455	\$600,000	18	7	98%	61
Pontypool	7	\$5,749,500	\$821,357	\$849,500	9	2	98%	41
Rural Bexley	2				10	4		
Rural Carden	6	\$4,451,500	\$741,917	\$702,500	17	5	96%	39
Rural Dalton	2				4	1		
Rural Eldon	3	\$1,439,500	\$479,833	\$496,000	14	7	100%	26
Rural Emily	6	\$4,847,900	\$807,983	\$718,950	16	9	99%	29
Rural Fenelon	7	\$5,193,900	\$741,986	\$605,000	22	8	96%	57
Rural Galway-Cavendish and Harvey	0				0	0		
Rural Laxton	1				2	4		

SUMMARY OF EXISTING HOME TRANSACTIONS

All Home Types 2024 Q1

Kawartha Lakes

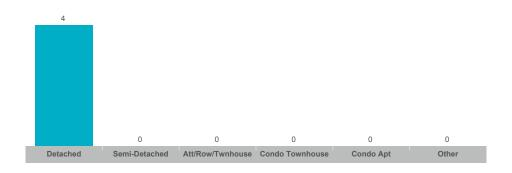
Community	Sales	Dollar Volume	Average Price	Median Price	New Listings	Active Listings	Avg. SP/LP	Avg. DOM
Rural Manvers	3	\$3,515,000	\$1,171,667	\$555,000	3	0	91%	82
Rural Mariposa	10	\$7,970,000	\$797,000	\$750,000	21	7	97%	37
Rural Ops	4	\$3,389,000	\$847,250	\$762,500	6	3	97%	28
Rural Somerville	2				8	4		
Rural Verulam	8	\$3,906,000	\$488,250	\$451,750	17	7	96%	55
Woodville	4	\$3,703,000	\$925,750	\$889,000	9	6	91%	44



Average/Median Selling Price



Number of New Listings



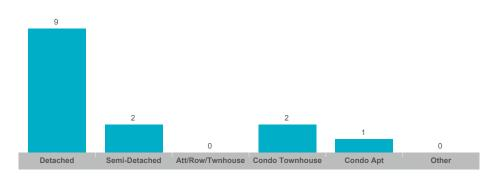
Sales-to-New Listings Ratio



Average Days on Market

Average Sales Price to List Price Ratio

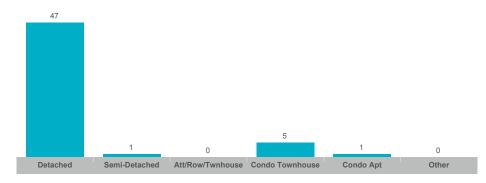
Detached	Semi-Detached	Att/Row/Twnhouse	Condo Townhouse	Condo Apt	Other	Detached	Semi-Detached	Att/Row/Twnhouse	Condo Townhouse	Condo Apt	Other



Average/Median Selling Price



Number of New Listings



Sales-to-New Listings Ratio

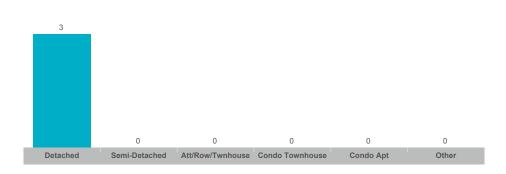


Average Days on Market



Average Sales Price to List Price Ratio

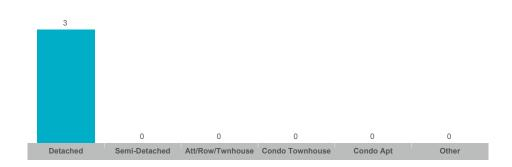




Average/Median Selling Price



Number of New Listings




Sales-to-New Listings Ratio

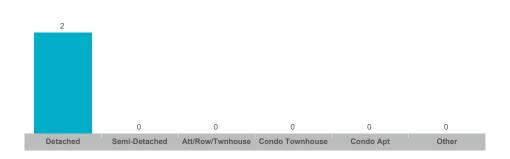


Average Days on Market



Average Sales Price to List Price Ratio

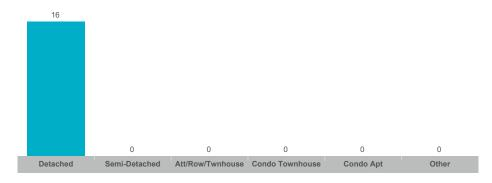




Average/Median Selling Price



Number of New Listings



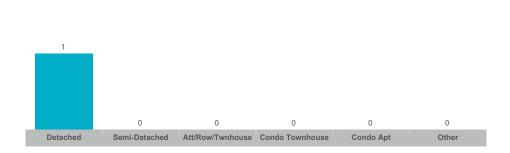
Sales-to-New Listings Ratio



Average Days on Market

Average Sales Price to List Price Ratio

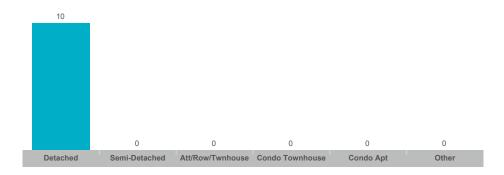
Detached	Semi-Detached	Att/Row/Twnhouse	Condo Townhouse	Condo Apt	Other	Detached	Semi-Detached	Att/Row/Twnhouse	Condo Townhouse	Condo Apt	Other



Average/Median Selling Price



Number of New Listings



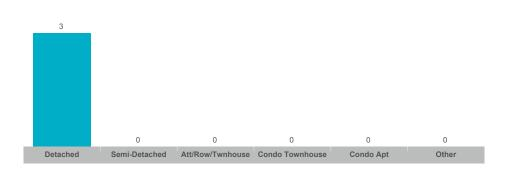
Sales-to-New Listings Ratio



Average Days on Market

Average Sales Price to List Price Ratio

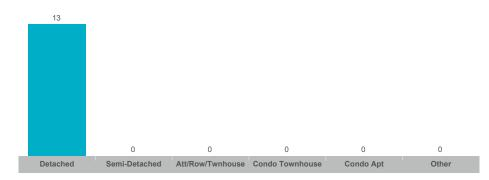
Detached	Semi-Detached	Att/Row/Twnhouse	Condo Townhouse	Condo Apt	Other	Detached	Semi-Detached	Att/Row/Twnhouse	Condo Townhouse	Condo Apt	Other



Average/Median Selling Price



Number of New Listings



Sales-to-New Listings Ratio

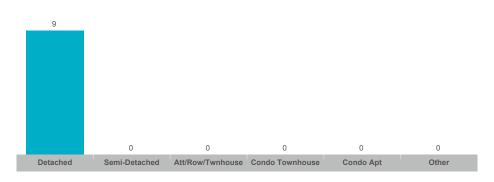


Average Days on Market



Average Sales Price to List Price Ratio

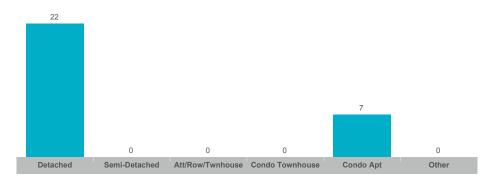




Average/Median Selling Price



Number of New Listings



Sales-to-New Listings Ratio



Average Days on Market



Average Sales Price to List Price Ratio



Number of Transactions 0 0 0 0 0 0 0 0 Detached Semi-Detached Att/Row/Twnhouse Condo Townhouse Condo Apt Other





Number of New Listings



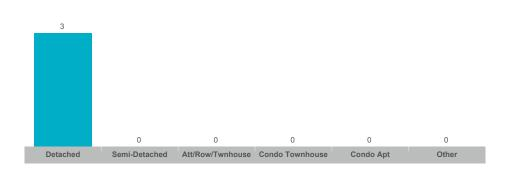


Detached Semi-Detached Att/Row/Twnhouse Condo Townhouse Condo Apt Other

Average Days on Market

Average Sales Price to List Price Ratio

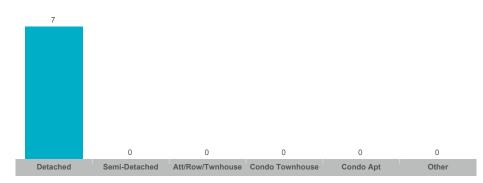
Detached Semi-Detached Att/Row/Twnhouse Condo Townhouse Condo Apt Other Detached Semi-Detached Att/Row/Twnhouse Condo Townhouse Condo Apt Other



Average/Median Selling Price



Number of New Listings



Sales-to-New Listings Ratio

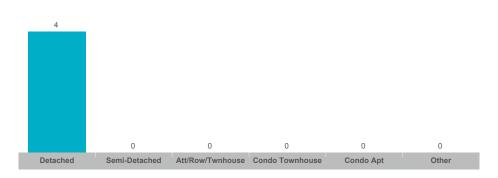


Average Days on Market



Average Sales Price to List Price Ratio

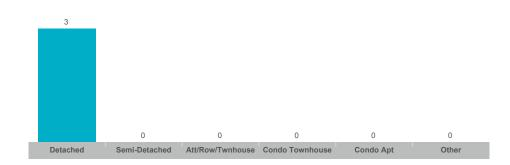




Average/Median Selling Price



Number of New Listings




Sales-to-New Listings Ratio

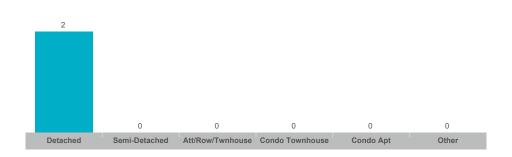


Average Days on Market



Average Sales Price to List Price Ratio

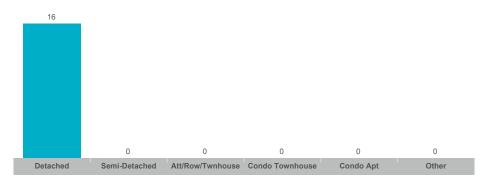




Average/Median Selling Price



Number of New Listings



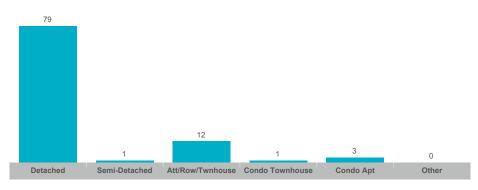
Sales-to-New Listings Ratio



Average Days on Market

Average Sales Price to List Price Ratio

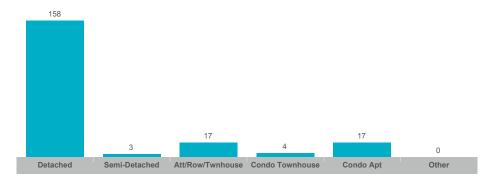
					0.0	1	54.1.1					0.0
Detached	Semi-Detached	Att/Row/Twnhouse	Condo Townhouse	Condo Apt	Other		Detached	Semi-Detached	Att/Row/Twnhouse	Condo Townhouse	Condo Apt	Other



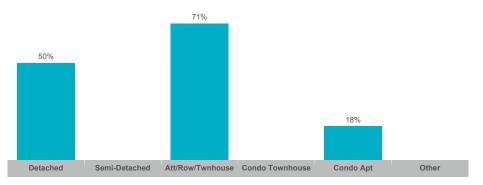
Average/Median Selling Price



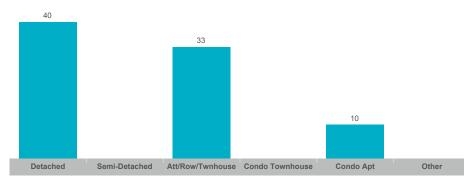
Number of New Listings



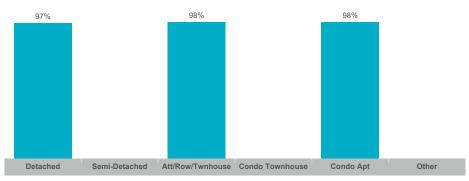
Sales-to-New Listings Ratio

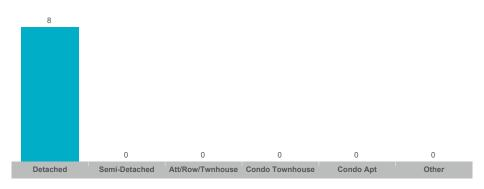


Average Days on Market



Average Sales Price to List Price Ratio

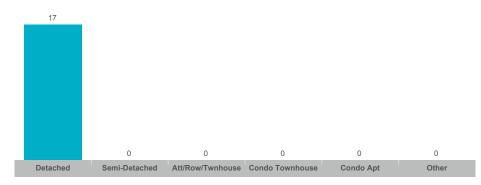




Average/Median Selling Price



Number of New Listings



Sales-to-New Listings Ratio

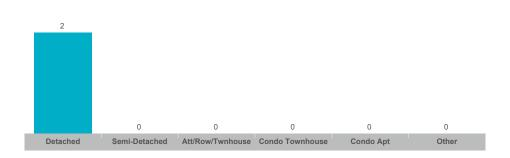


Average Days on Market

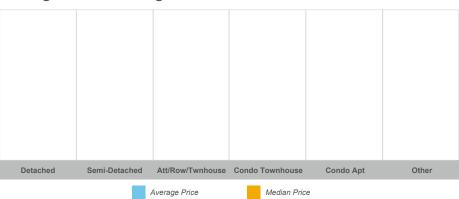


Average Sales Price to List Price Ratio

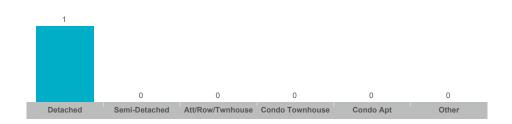




Average/Median Selling Price



Number of New Listings



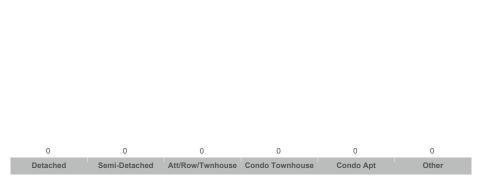
Sales-to-New Listings Ratio



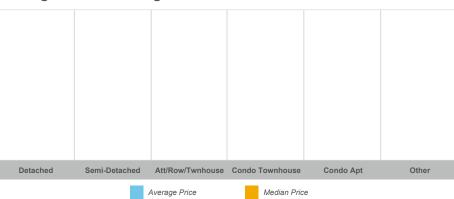
Average Days on Market

Average Sales Price to List Price Ratio

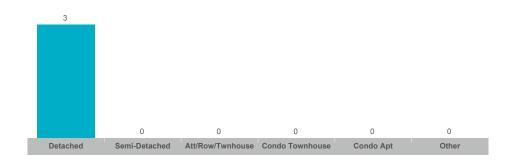
Detached	Semi-Detached	Att/Row/Twnhouse	Condo Townhouse	Condo Apt	Other	Detached	Semi-Detached	Att/Row/Twnhouse	Condo Townhouse	Condo Apt	Other



Average/Median Selling Price



Number of New Listings



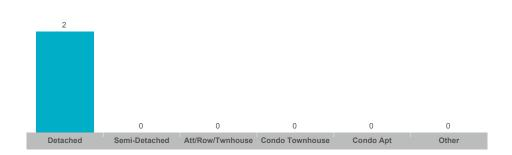
Sales-to-New Listings Ratio



Average Days on Market

Average Sales Price to List Price Ratio

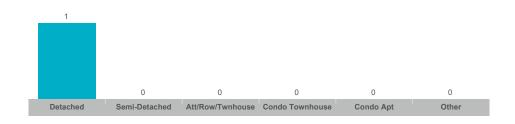
Detached	Semi-Detached	Att/Row/Twnhouse	Condo Townhouse	Condo Apt	Other	Detached	Semi-Detached	Att/Row/Twnhouse	Condo Townhouse	Condo Apt	Other



Average/Median Selling Price



Number of New Listings



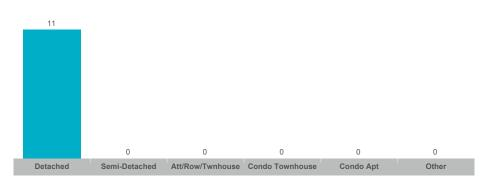
Sales-to-New Listings Ratio



Average Days on Market

Average Sales Price to List Price Ratio

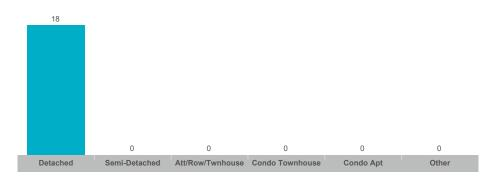
Detached	Semi-Detached	Att/Row/Twnhouse	Condo Townhouse	Condo Apt	Other	Detached	Semi-Detached	Att/Row/Twnhouse	Condo Townhouse	Condo Apt	Other



Average/Median Selling Price



Number of New Listings




Sales-to-New Listings Ratio

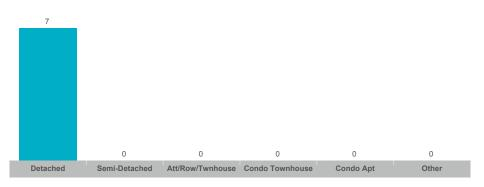


Average Days on Market



Average Sales Price to List Price Ratio

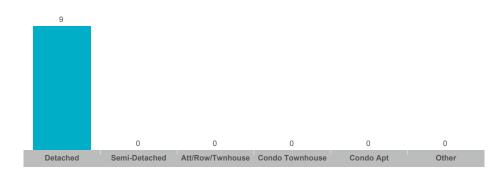




Average/Median Selling Price



Number of New Listings



Sales-to-New Listings Ratio

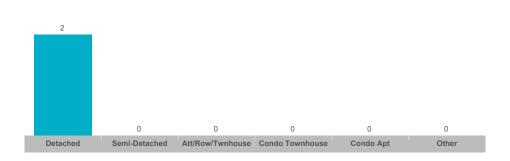


Average Days on Market



Average Sales Price to List Price Ratio

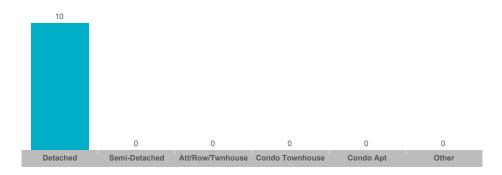




Average/Median Selling Price



Number of New Listings



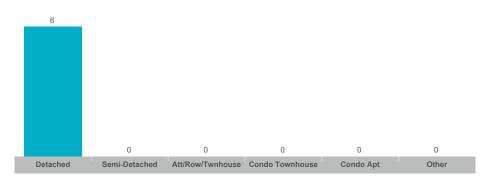
Sales-to-New Listings Ratio



Average Days on Market

Average Sales Price to List Price Ratio

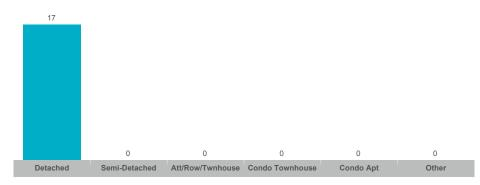
Detached	Semi-Detached	Att/Row/Twnhouse	Condo Townhouse	Condo Apt	Other	Detached	Semi-Detached	Att/Row/Twnhouse	Condo Townhouse	Condo Apt	Other



Average/Median Selling Price



Number of New Listings



Sales-to-New Listings Ratio

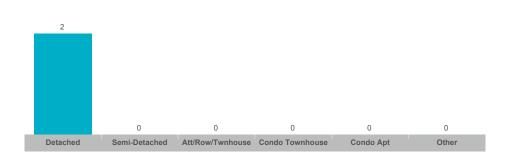


Average Days on Market



Average Sales Price to List Price Ratio

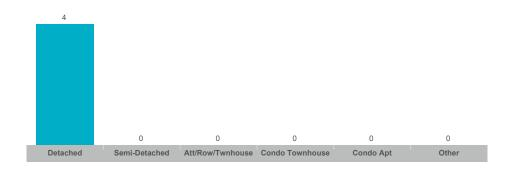




Average/Median Selling Price



Number of New Listings



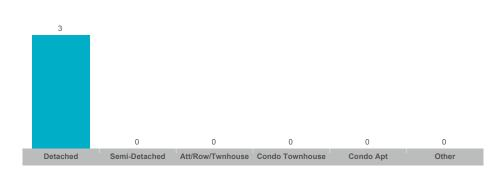
Sales-to-New Listings Ratio



Average Days on Market

Average Sales Price to List Price Ratio

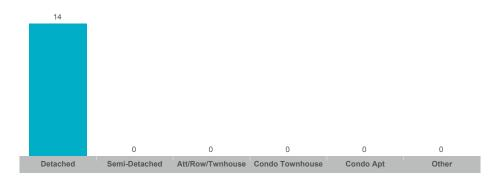
Detached	Semi-Detached	Att/Row/Twnhouse	Condo Townhouse	Condo Apt	Other	Detached	Semi-Detached	Att/Row/Twnhouse	Condo Townhouse	Condo Apt	Other



Average/Median Selling Price



Number of New Listings




Sales-to-New Listings Ratio

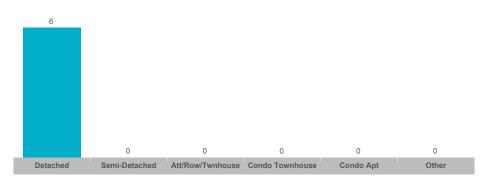


Average Days on Market



Average Sales Price to List Price Ratio

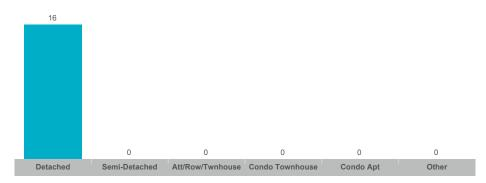




Average/Median Selling Price



Number of New Listings



Sales-to-New Listings Ratio

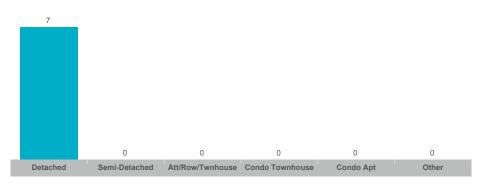


Average Days on Market



Average Sales Price to List Price Ratio

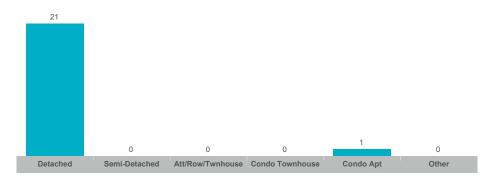




Average/Median Selling Price



Number of New Listings



Sales-to-New Listings Ratio



Average Days on Market



Average Sales Price to List Price Ratio



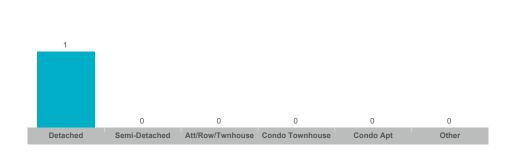




Average Days on Market

Average Sales Price to List Price Ratio

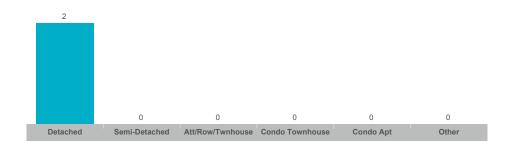
Detached Semi-Detached Att/Row/Twnhouse Condo Townhouse Condo Apt Other Detached Semi-Detached Att/Row/Twnhouse Condo Townhouse Condo Apt Other



Average/Median Selling Price



Number of New Listings



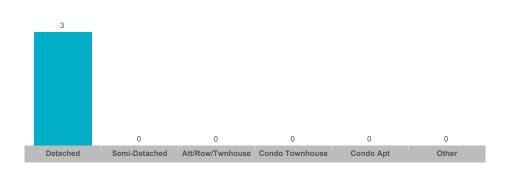
Sales-to-New Listings Ratio



Average Days on Market

Average Sales Price to List Price Ratio

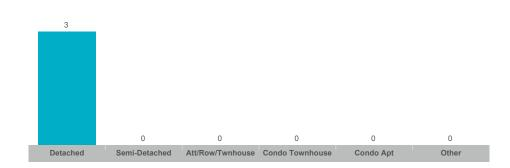
Detached Sen	emi-Detached	Att/Row/Twnhouse	Condo Townhouse	Condo Apt	Other	Detached	Semi-Detached	Att/Row/Twnhouse	Condo Townhouse	Condo Apt	Other



Average/Median Selling Price



Number of New Listings




Sales-to-New Listings Ratio

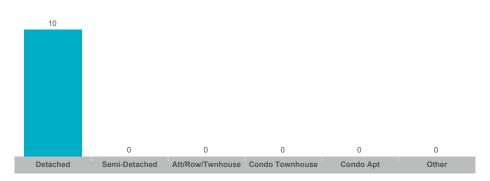


Average Days on Market



Average Sales Price to List Price Ratio

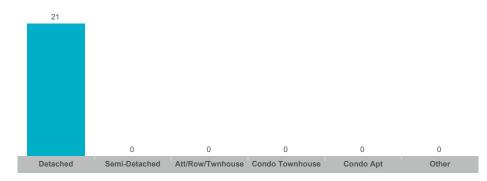




Average/Median Selling Price



Number of New Listings



Sales-to-New Listings Ratio

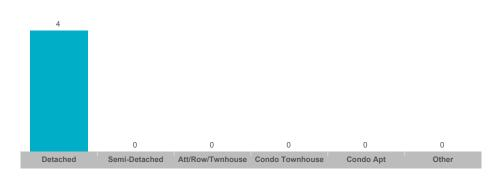


Average Days on Market



Average Sales Price to List Price Ratio

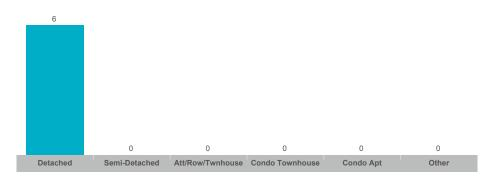




Average/Median Selling Price



Number of New Listings




Sales-to-New Listings Ratio




Average Days on Market



Average Sales Price to List Price Ratio

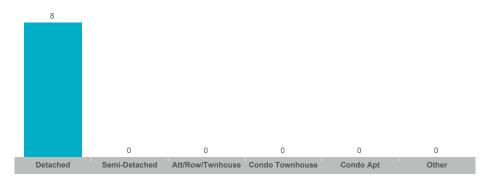




Average/Median Selling Price



Number of New Listings



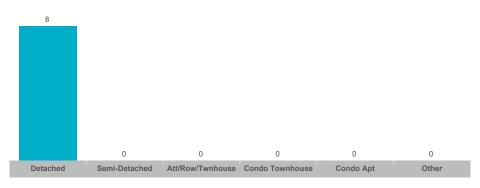
Sales-to-New Listings Ratio



Average Days on Market

Average Sales Price to List Price Ratio

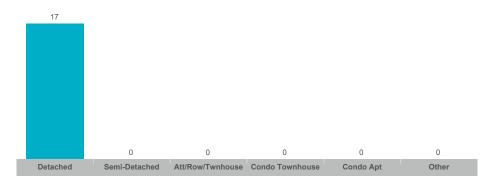
Detached	Semi-Detached	Att/Row/Twnhouse	Condo Townhouse	Condo Apt	Other	Detached	Semi-Detached	Att/Row/Twnhouse	Condo Townhouse	Condo Apt	Other



Average/Median Selling Price



Number of New Listings



Sales-to-New Listings Ratio




Average Days on Market



Average Sales Price to List Price Ratio

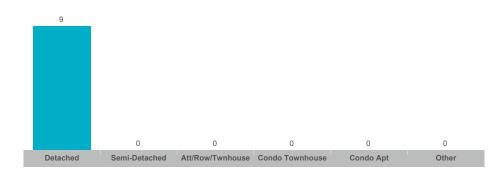




Average/Median Selling Price



Number of New Listings



Sales-to-New Listings Ratio



Average Days on Market



Average Sales Price to List Price Ratio

