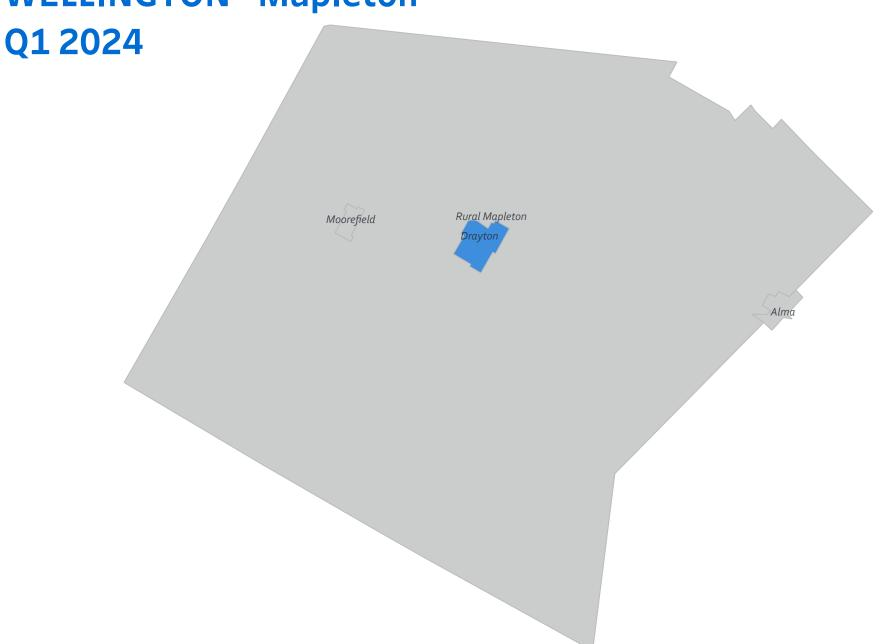
# **COMMUNITY HOUSING MARKET REPORT**



**WELLINGTON - Mapleton** 



### **SUMMARY OF EXISTING HOME TRANSACTIONS**

# All Home Types 2024 Q1

## **Mapleton**

Community	Sales	Dollar Volume	Average Price	Median Price	New Listings	Active Listings	Avg. SP/LP	Avg. DOM
Alma	0				0	0		
Drayton	5	\$3,990,000	\$798,000	\$635,000	11	7	98%	48
Moorefield	2				2	0		
Rural Mapleton	2				5	1		

# Number of Transactions 0 0 0 0 0 0 0 0 Detached Semi-Detached Att/Row/Twnhouse Condo Townhouse Condo Apt Other





**Number of New Listings** 





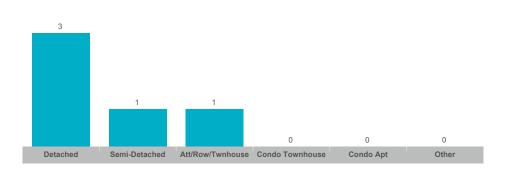
Detached Semi-Detached Att/Row/Twnhouse Condo Townhouse Condo Apt Other

### **Average Days on Market**

### **Average Sales Price to List Price Ratio**

Detached Semi-Detached Att/Row/Twnhouse Condo Townhouse Condo Apt Other Detached Semi-Detached Att/Row/Twnhouse Condo Townhouse Condo Apt Other

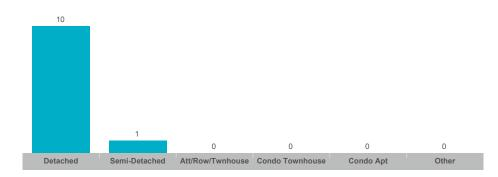
### **Number of Transactions**



### **Average/Median Selling Price**



### **Number of New Listings**



### Sales-to-New Listings Ratio



### **Average Days on Market**



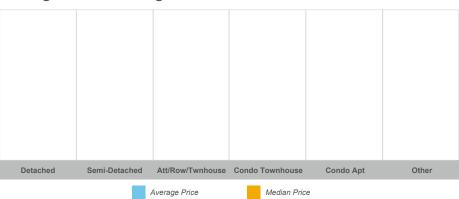
### **Average Sales Price to List Price Ratio**



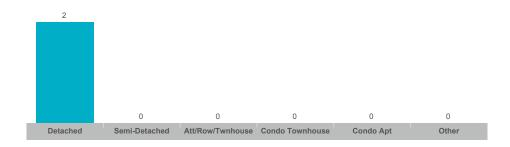
### **Number of Transactions**



### **Average/Median Selling Price**



### **Number of New Listings**



Sales-to-New Listings Ratio

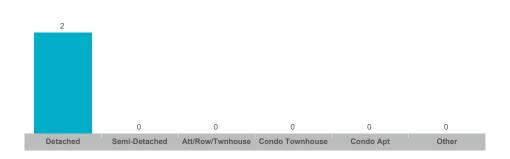


### **Average Days on Market**

### **Average Sales Price to List Price Ratio**

Detached Semi-	i-Detached Att/Row/Twnhouse	Condo Townhouse	Condo Apt	Other	Detached	Semi-Detached	Att/Row/Twnhouse	Condo Townhouse	Condo Apt	Other

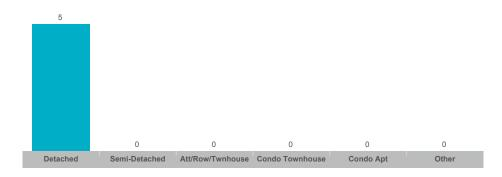
### **Number of Transactions**



### Average/Median Selling Price



### **Number of New Listings**



Sales-to-New Listings Ratio



### **Average Days on Market**

### **Average Sales Price to List Price Ratio**

Detached	Semi-Detached	Att/Row/Twnhouse	Condo Townhouse	Condo Apt	Other	Detached	Semi-Detached	Att/Row/Twnhouse	Condo Townhouse	Condo Apt	Other