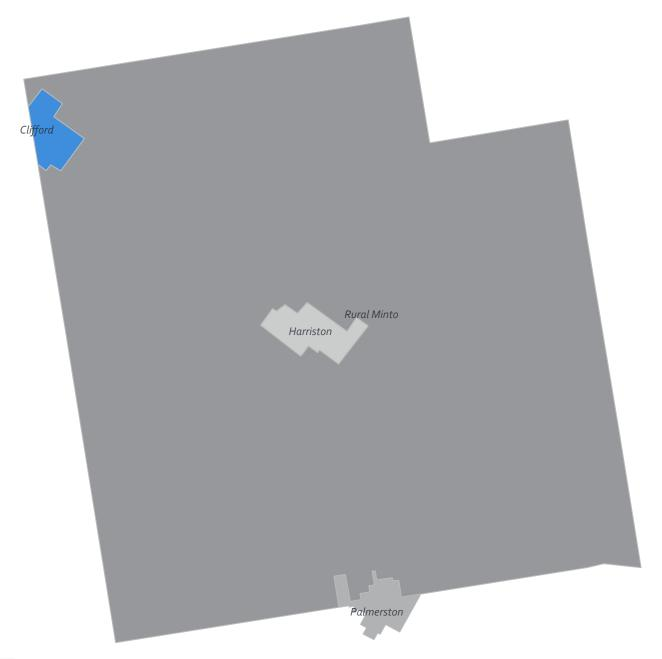
COMMUNITY HOUSING MARKET REPORT



WELLINGTON - Minto

Q1 2024

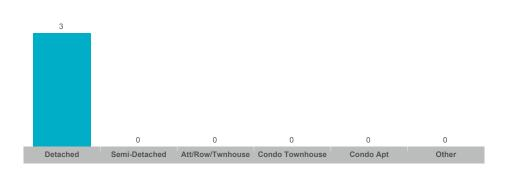


SUMMARY OF EXISTING HOME TRANSACTIONS

All Home Types 2024 Q1

Minto

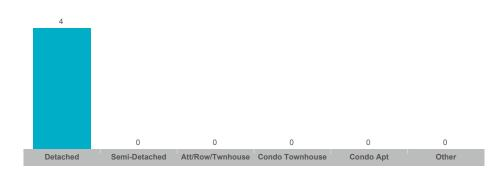
Community	Sales	Dollar Volume	Average Price	Median Price	New Listings	Active Listings	Avg. SP/LP	Avg. DOM
Clifford	3	\$2,148,000	\$716,000	\$678,000	4	1	93%	81
Harriston	0				2	1		
Palmerston	1				7	2		
Rural Minto	0				5	4		



Average/Median Selling Price



Number of New Listings



Sales-to-New Listings Ratio



Average Days on Market



Average Sales Price to List Price Ratio



Att/Row/Twnhouse Condo Townhouse

0

Condo Apt

0

Other





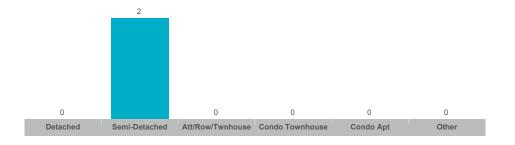
Number of New Listings

Semi-Detached

0

Detached

Sales-to-New Listings Ratio

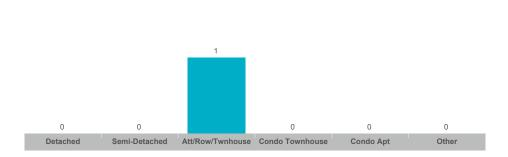


Detached Semi-Detached Att/Row/Twnhouse Condo Townhouse Condo Apt Other

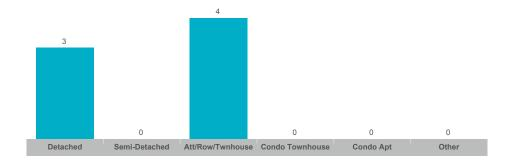
Average Days on Market

Average Sales Price to List Price Ratio

Detached	Semi-Detached	Att/Row/Twnhouse	Condo Townhouse	Condo Apt	Other	Detached	Semi-Detached	Att/Row/Twnhouse	Condo Townhouse	Condo Apt	Other



Number of New Listings



Average Days on Market

Detached Semi-Detached Att/Row/Twnhouse Condo Townhouse Condo Apt Other

Average/Median Selling Price



Sales-to-New Listings Ratio



Average Sales Price to List Price Ratio

Detached Semi-Detached	Att/Row/Twnhouse	Condo Townhouse	Condo Apt	Other
------------------------	------------------	-----------------	-----------	-------

Att/Row/Twnhouse Condo Townhouse

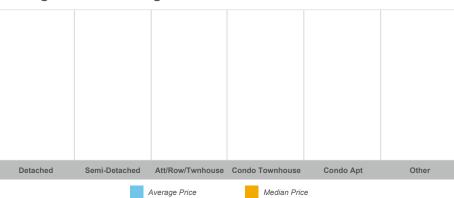
0

Condo Apt

0

Other





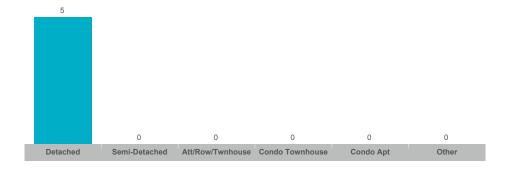
Number of New Listings

Semi-Detached

0

Detached





Detached Semi-Detached Att/Row/Twnhouse Condo Townhouse Condo Apt Other

Average Days on Market

Average Sales Price to List Price Ratio

Detached Semi-Detached Att/Row/Twnhouse Condo Townhouse Condo Apt Other Detached Semi-Detached Att/Row/Twnhouse Condo Townhouse Condo Apt Other