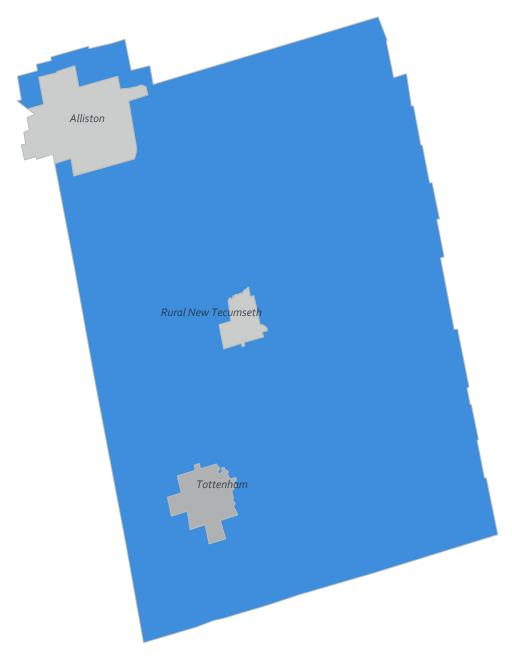
COMMUNITY HOUSING MARKET REPORT



SIMCOE - New Tecumseth

Q1 2024

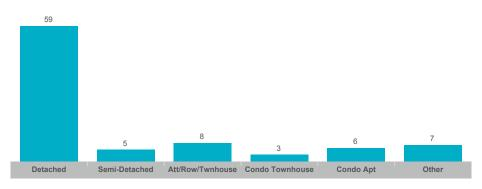


SUMMARY OF EXISTING HOME TRANSACTIONS

All Home Types 2024 Q1

New Tecumseth

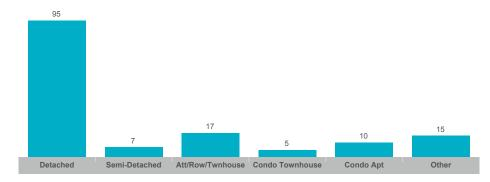
Community	Sales	Dollar Volume	Average Price	Median Price	New Listings	Active Listings	Avg. SP/LP	Avg. DOM
Alliston	88	\$72,277,387	\$821,334	\$790,000	149	51	99%	39
Beeton	21	\$17,959,000	\$855,190	\$775,000	26	8	99%	41
Rural New Tecumseth	26	\$27,927,288	\$1,074,126	\$920,000	50	22	95%	56
Tottenham	36	\$37,757,500	\$1,048,819	\$976,000	74	21	97%	28



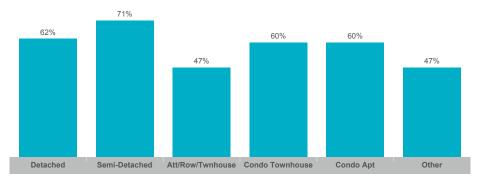
Average/Median Selling Price



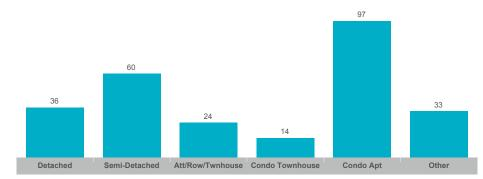
Number of New Listings



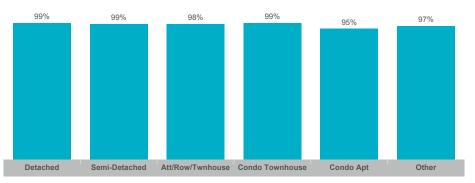
Sales-to-New Listings Ratio

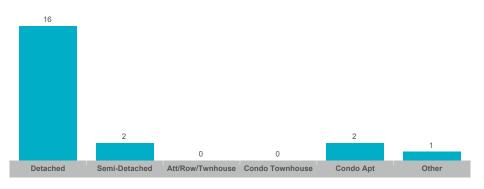


Average Days on Market



Average Sales Price to List Price Ratio

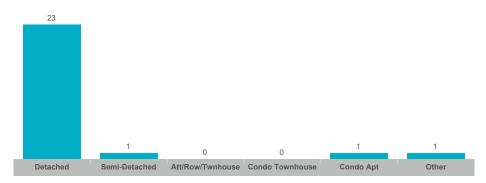




Average/Median Selling Price



Number of New Listings



Sales-to-New Listings Ratio

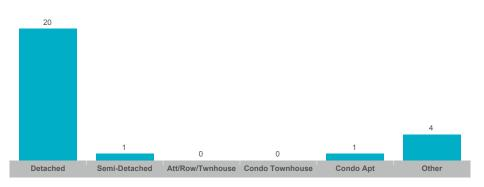


Average Days on Market



Average Sales Price to List Price Ratio

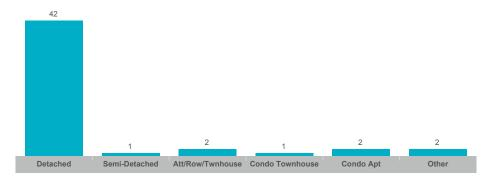




Average/Median Selling Price



Number of New Listings



Sales-to-New Listings Ratio

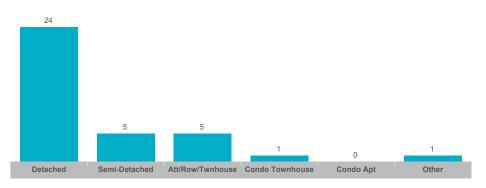


Average Days on Market



Average Sales Price to List Price Ratio

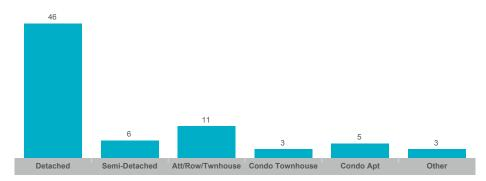




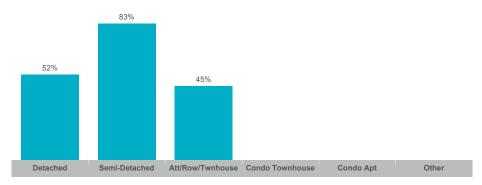
Average/Median Selling Price



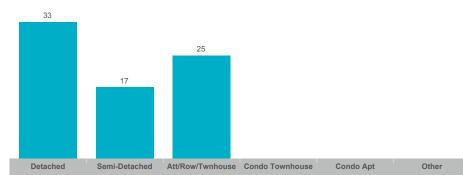
Number of New Listings



Sales-to-New Listings Ratio



Average Days on Market



Average Sales Price to List Price Ratio

