# **COMMUNITY HOUSING MARKET REPORT**



**DURHAM - Scugog** Q1 2024 Rural Scugog Port Perry

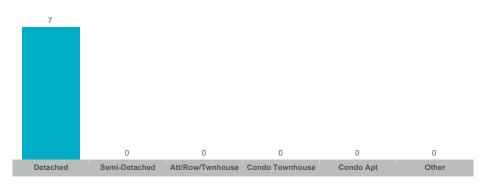
#### **SUMMARY OF EXISTING HOME TRANSACTIONS**

# All Home Types 2024 Q1

# Scugog

Community	Sales	Dollar Volume	Average Price	Median Price	New Listings	Active Listings	Avg. SP/LP	Avg. DOM
Blackstock	7	\$5,299,000	\$757,000	\$720,000	6	2	98%	26
Port Perry	30	\$32,983,524	\$1,099,451	\$992,500	62	21	97%	33
Rural Scugog	12	\$12,317,400	\$1,026,450	\$930,000	38	21	97%	38

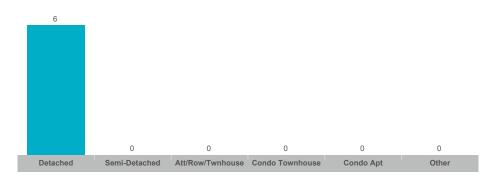
#### **Number of Transactions**



#### **Average/Median Selling Price**



#### **Number of New Listings**




## Sales-to-New Listings Ratio



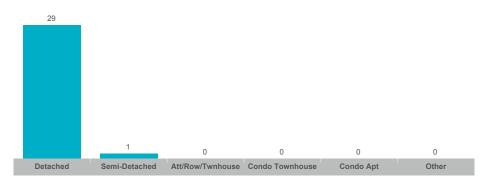
# **Average Days on Market**



# **Average Sales Price to List Price Ratio**



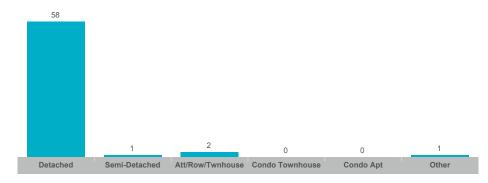
#### **Number of Transactions**



#### **Average/Median Selling Price**



#### **Number of New Listings**




## Sales-to-New Listings Ratio



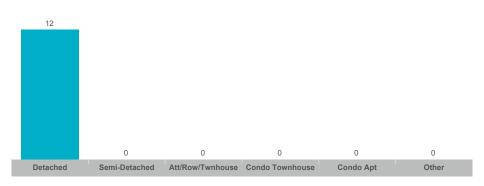
# **Average Days on Market**



# **Average Sales Price to List Price Ratio**



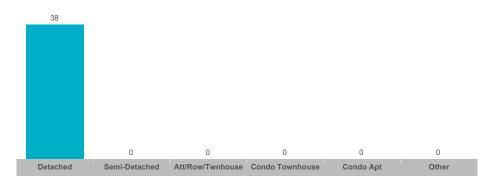
#### **Number of Transactions**



#### **Average/Median Selling Price**



#### **Number of New Listings**



#### Sales-to-New Listings Ratio



# **Average Days on Market**



# **Average Sales Price to List Price Ratio**

