COMMUNITY HOUSING MARKET REPORT



YORK - Whitchurch-Stouffville

Q1 2024



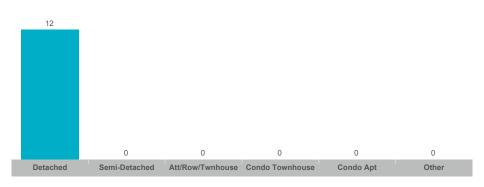
SUMMARY OF EXISTING HOME TRANSACTIONS

All Home Types 2024 Q1

Whitchurch-Stouffville

Community	Sales	Dollar Volume	Average Price	Median Price	New Listings	Active Listings	Avg. SP/LP	Avg. DOM
Ballantrae	12	\$18,103,920	\$1,508,660	\$1,461,000	32	11	95%	40
Rural Whitchurch-Stouffville	23	\$49,403,768	\$2,147,990	\$2,320,000	66	42	96%	37
Stouffville	138	\$165,785,662	\$1,201,345	\$1,110,500	222	54	102%	22

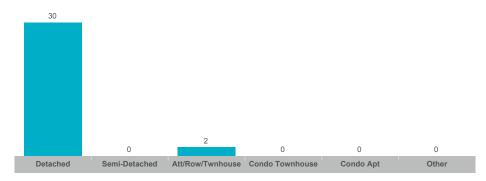
Number of Transactions



Average/Median Selling Price



Number of New Listings



Sales-to-New Listings Ratio



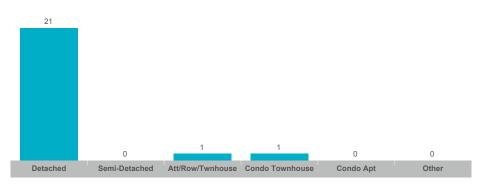
Average Days on Market



Average Sales Price to List Price Ratio



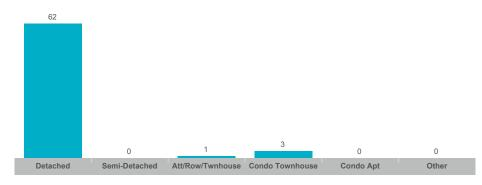
Number of Transactions



Average/Median Selling Price



Number of New Listings



Sales-to-New Listings Ratio



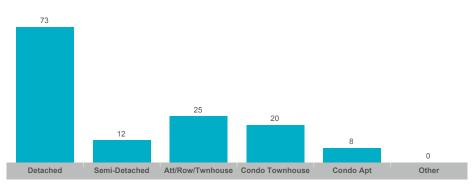
Average Days on Market



Average Sales Price to List Price Ratio



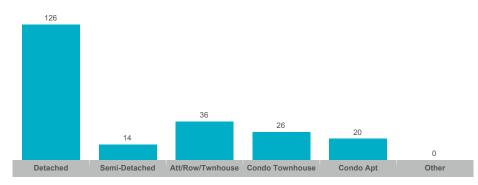
Number of Transactions



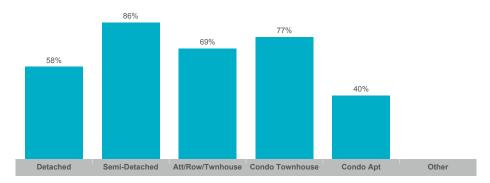
Average/Median Selling Price



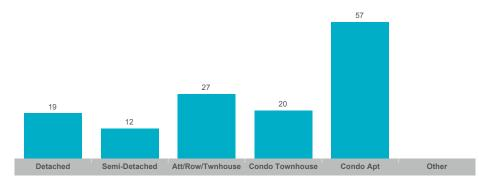
Number of New Listings



Sales-to-New Listings Ratio



Average Days on Market



Average Sales Price to List Price Ratio

