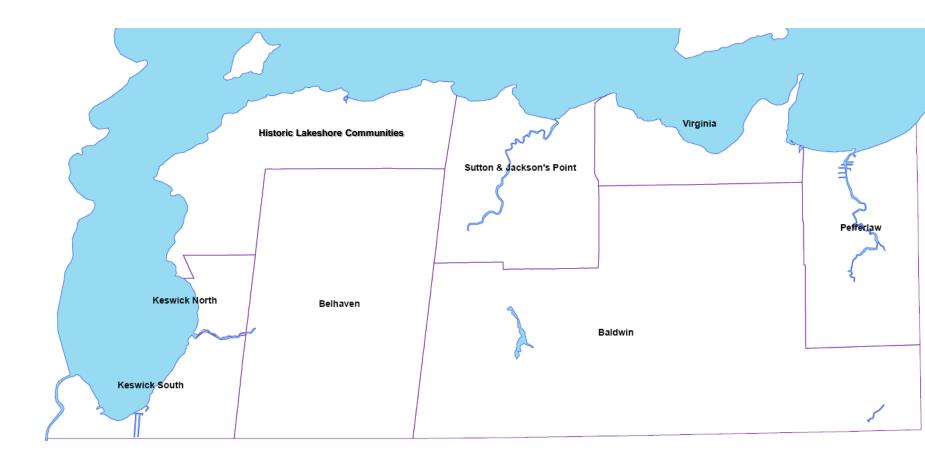


Community Housing Market Report York Region: Georgina

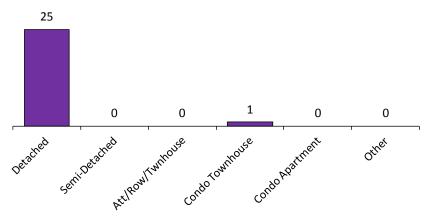


SUMMARY OF EXISTING HOME TRANSACTIONS

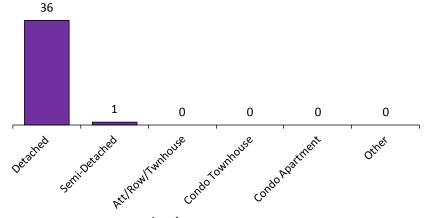
ALL HOME TYPES, THIRD QUARTER 2012 GEORGINA COMMUNITY BREAKDOWN

	Sales	Dollar Volume	Average Price	Median Price	New Listings	Active Listings	Avg. SP/LP	Avg. DOM
Georgina	193	\$62,930,806	\$326,066	\$301,000	313	241	98%	43
Historic Lakeshore								
Communities	26	\$11,072,815	\$425,878	\$309,250	37	33	98%	69
Keswick North	41	\$13,409,550	\$327,062	\$325,000	64	39	98%	24
Keswick South	64	\$21,131,740	\$330,183	\$327,000	91	48	98%	31
Belhaven	1	-	-	-	3	4	-	-
Sutton & Jackson's Point	33	\$8,789,101	\$266,336	\$235,000	58	49	96%	48
Virginia	10	\$2,796,600	\$279,660	\$232,450	13	16	96%	56
Baldwin	6	\$2,451,000	\$408,500	\$433,000	11	10	96%	57
Pefferlaw	12	\$3,062,500	\$255,208	\$230,000	36	42	97%	87

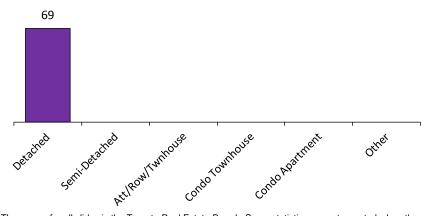
Number of Transactions*







Average Days on Market*



Georgina: Historic Lakeshore Communities



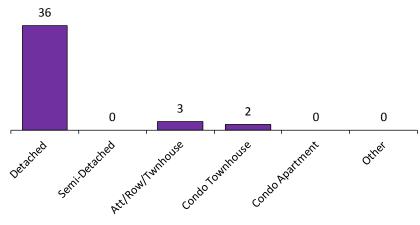
Third Quarter 2012

*The source for all slides is the Toronto Real Estate Board. Some statistics are not reported when the number of transactions is two (2) or less. Statistics are updated on a monthly basis. Quarterly community statistics in this report may not match quarterly sums calculated from past TREB publications.

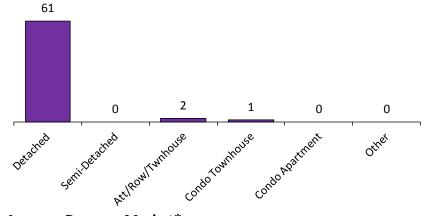
2

Georgina: Keswick North

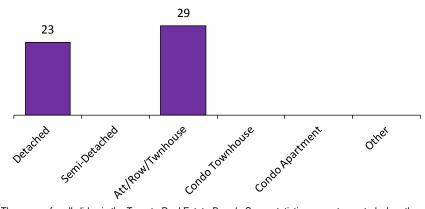








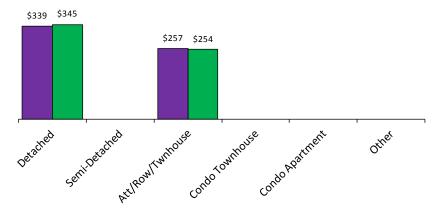
Average Days on Market*



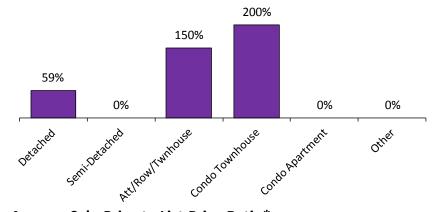
*The source for all slides is the Toronto Real Estate Board. Some statistics are not reported when the number of transactions is two (2) or less. Statistics are updated on a monthly basis. Quarterly community statistics in this report may not match quarterly sums calculated from past TREB publications.



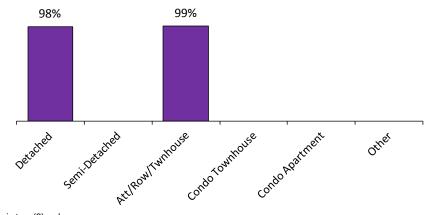
Average Selling PriceMedian Selling Price



Sales-to-New Listings Ratio*

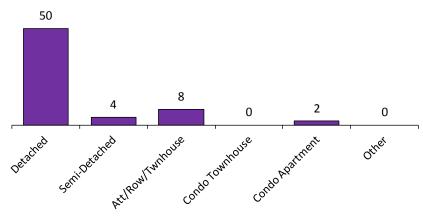


Average Sale Price to List Price Ratio*

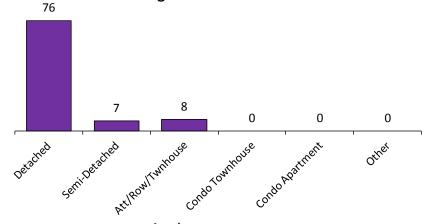


Georgina: Keswick South

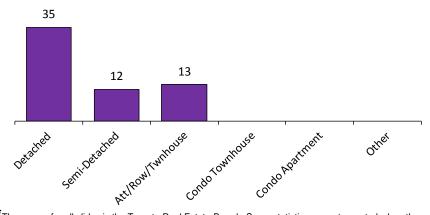
Number of Transactions*





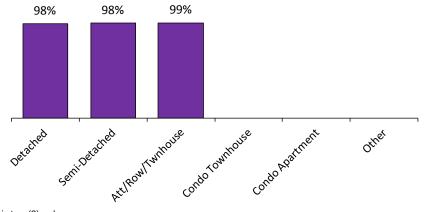


Average Days on Market*



*The source for all slides is the Toronto Real Estate Board. Some statistics are not reported when the number of transactions is two (2) or less. Statistics are updated on a monthly basis. Quarterly community statistics in this report may not match quarterly sums calculated from past TREB publications.





Third Quarter 2012

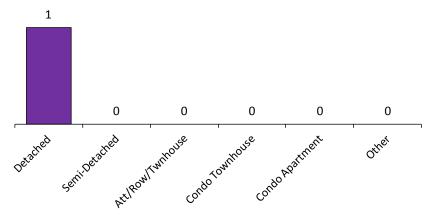
4

Number of Transactions*

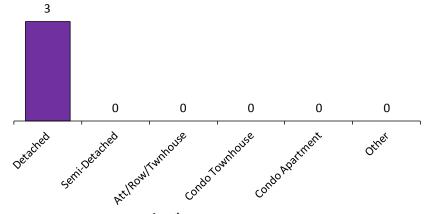
Georgina: Belhaven

Average/Median Selling Price (,000s)*

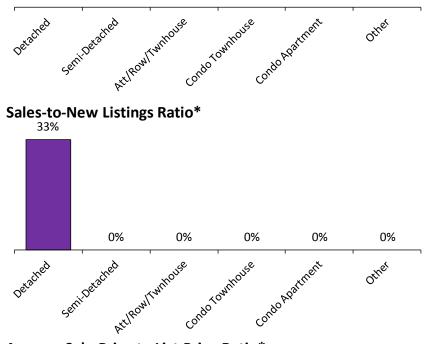
Average Selling Price
Median Selling Price






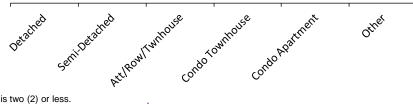


Average Days on Market*



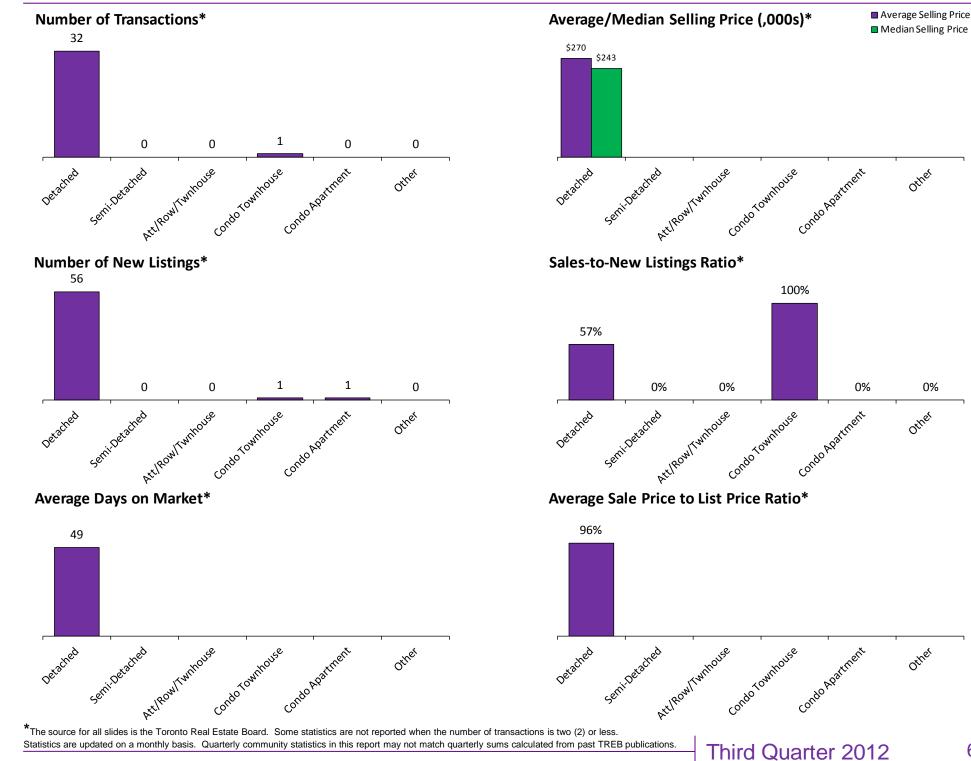
Average Sale Price to List Price Ratio*





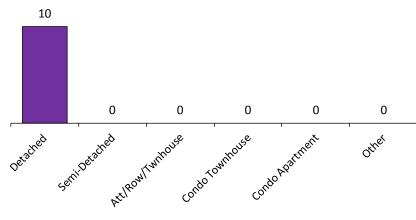
*The source for all slides is the Toronto Real Estate Board. Some statistics are not reported when the number of transactions is two (2) or less. Statistics are updated on a monthly basis. Quarterly community statistics in this report may not match quarterly sums calculated from past TREB publications.

Georgina: Sutton & Jackson's Point

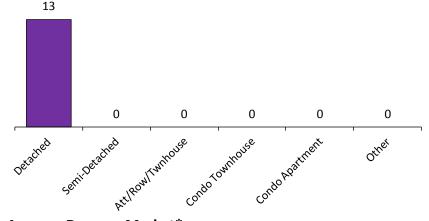


Georgina: Virginia

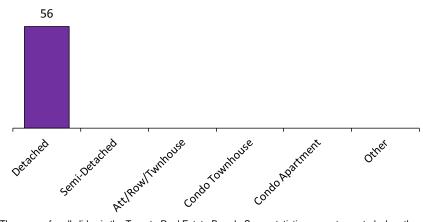


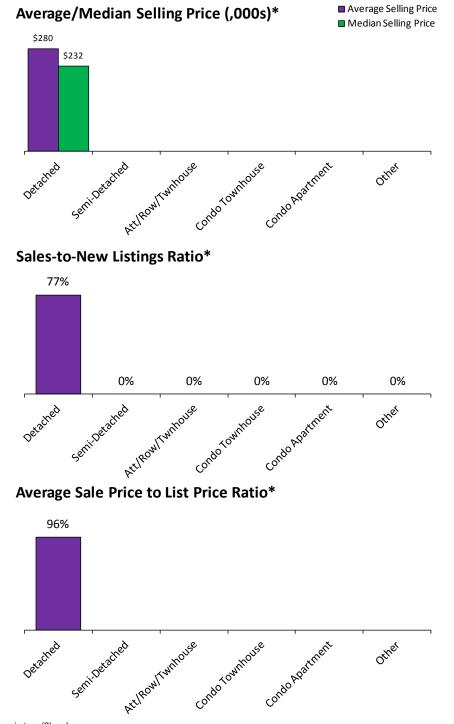






Average Days on Market*



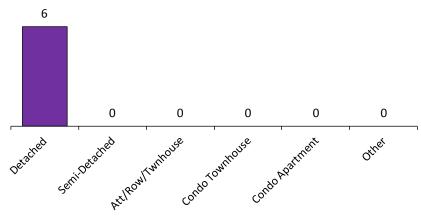


*The source for all slides is the Toronto Real Estate Board. Some statistics are not reported when the number of transactions is two (2) or less. Statistics are updated on a monthly basis. Quarterly community statistics in this report may not match quarterly sums calculated from past TREB publications.

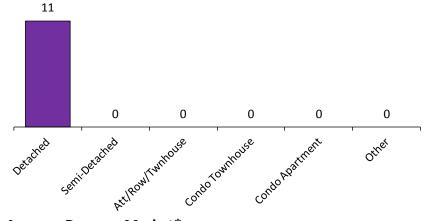
7

Georgina: Baldwin

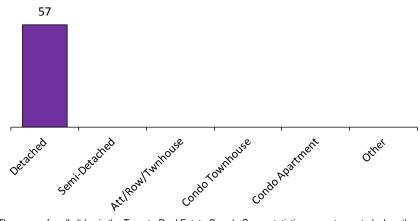


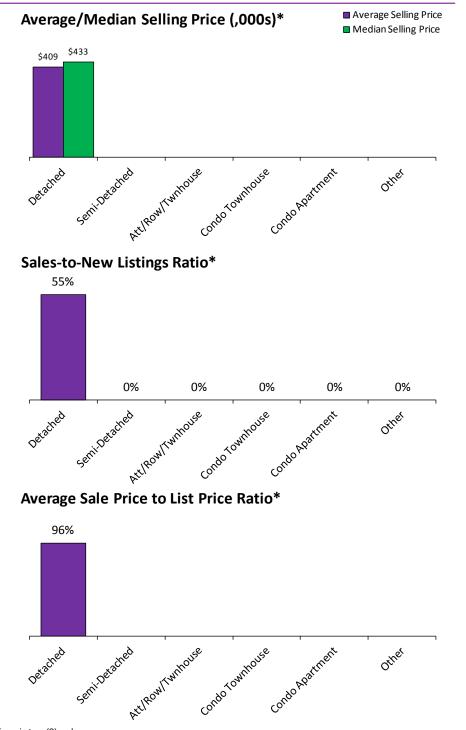






Average Days on Market*

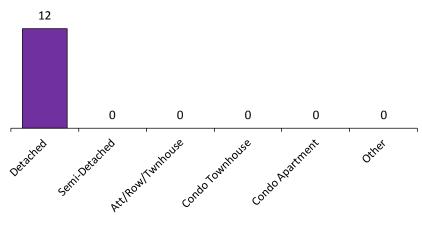




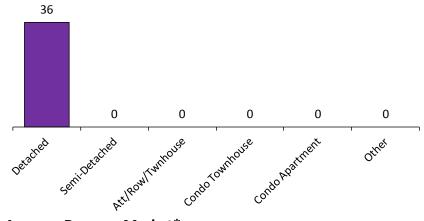
*The source for all slides is the Toronto Real Estate Board. Some statistics are not reported when the number of transactions is two (2) or less. Statistics are updated on a monthly basis. Quarterly community statistics in this report may not match quarterly sums calculated from past TREB publications.

Georgina: Pefferlaw

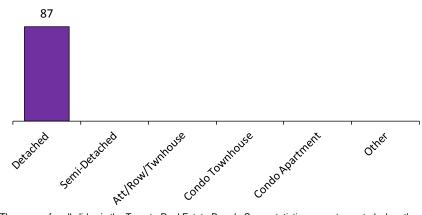








Average Days on Market*





*The source for all slides is the Toronto Real Estate Board. Some statistics are not reported when the number of transactions is two (2) or less. Statistics are updated on a monthly basis. Quarterly community statistics in this report may not match quarterly sums calculated from past TREB publications.