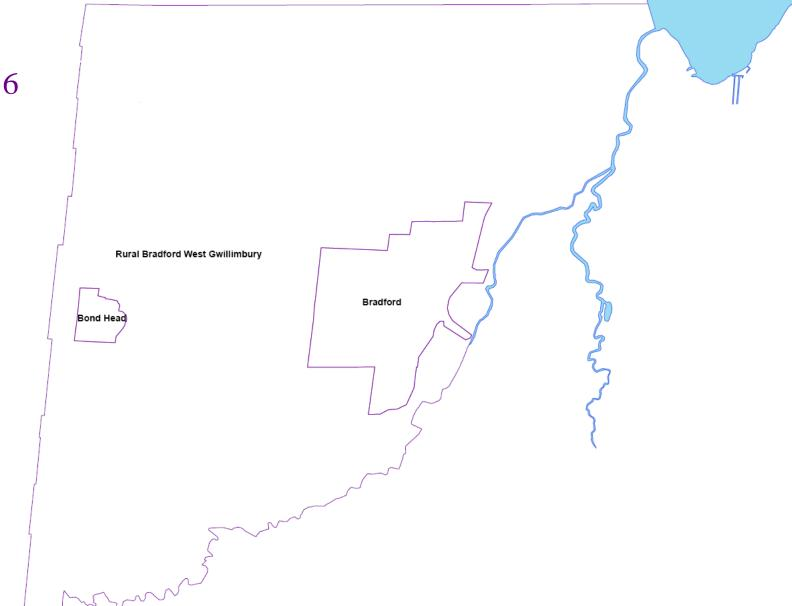


Community Housing Market Report Simcoe County: Bradford West Gwillimbury



SUMMARY OF EXISTING HOME TRANSACTIONS ALL HOME TYPES, THIRD QUARTER 2016 BRADFORD WEST GWILLIMBURY COMMUNITY BREAKDOWN

	Sales	Dollar Volume	Average Price	Median Price	New Listings	Active Listings	Avg. SP/LP	Avg. DOM
Bradford West Gwillimbu	234	\$153,594,079	\$656,385	\$614,950	300	60	100%	18
Bond Head	1	-	-	-	1	2	-	-
Rural Bradford West Gwillimb	22	\$15,499,186	\$704,508	\$675,500	25	6	98%	22
Bradford	211	\$136,594,893	\$647,369	\$605,000	274	52	100%	18

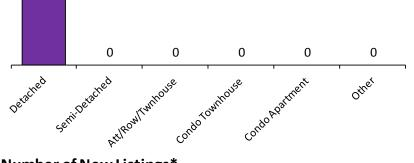
*The source for all slides is the Toronto Real Estate Board. Some statistics are not reported when the number of transactions is two (2) or less. Statistics are updated on a monthly basis. Quarterly community statistics in this report may not match quarterly sums calculated from past TREB publications.

Toronto Real Estate Board

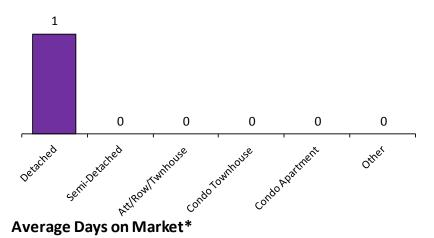
Bradford West Gwillimbury: Bond Head



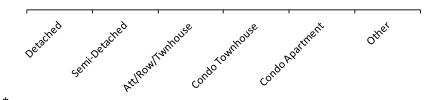
Average Selling Price
Median Selling Price












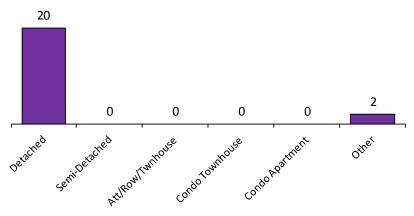


*The source for all slides is the Toronto Real Estate Board. Some statistics are not reported when the number of transactions is two (2) or less. Statistics are updated on a monthly basis. Quarterly community statistics in this report may not match quarterly sums calculated from past TREB publications.

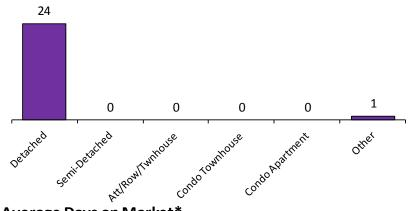
Toronto Real Estate Board

Average/Median Selling Price (,000s)*

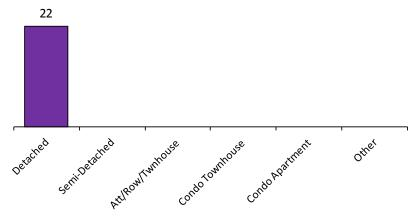
Number of Transactions*



Number of New Listings*



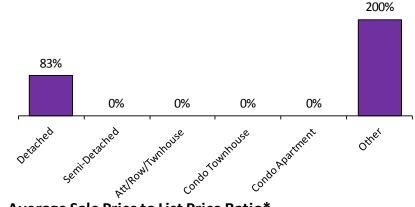
Average Days on Market*



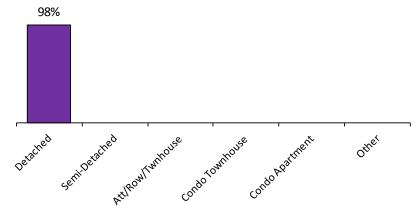
Median Selling Price

Average Selling Price

Sales-to-New Listings Ratio*



Average Sale Price to List Price Ratio*



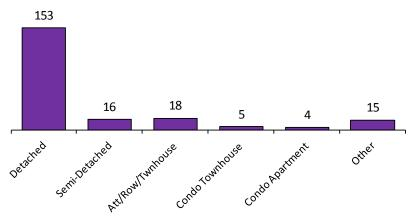
*The source for all slides is the Toronto Real Estate Board. Some statistics are not reported when the number of transactions is two (2) or less. Statistics are updated on a monthly basis. Quarterly community statistics in this report may not match quarterly sums calculated from past TREB publications.

Toronto Real Estate Board

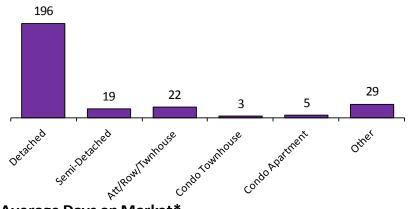
Bradford West Gwillimbury: Bradford

Average Selling Price

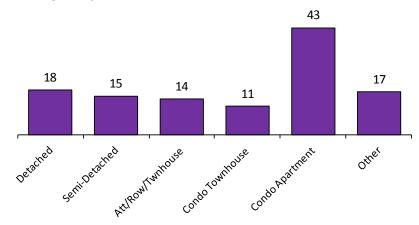




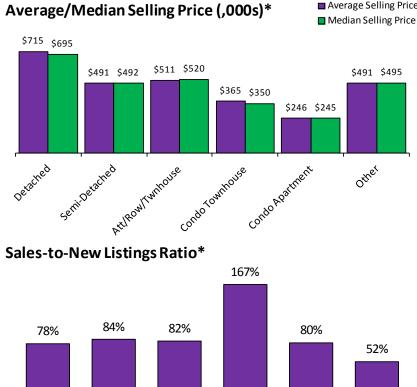




Average Days on Market*



*The source for all slides is the Toronto Real Estate Board. Some statistics are not reported when the number of transactions is two (2) or less. Statistics are updated on a monthly basis. Quarterly community statistics in this report may not match quarterly sums calculated from past TREB publications.





Average Sale Price to List Price Ratio*

