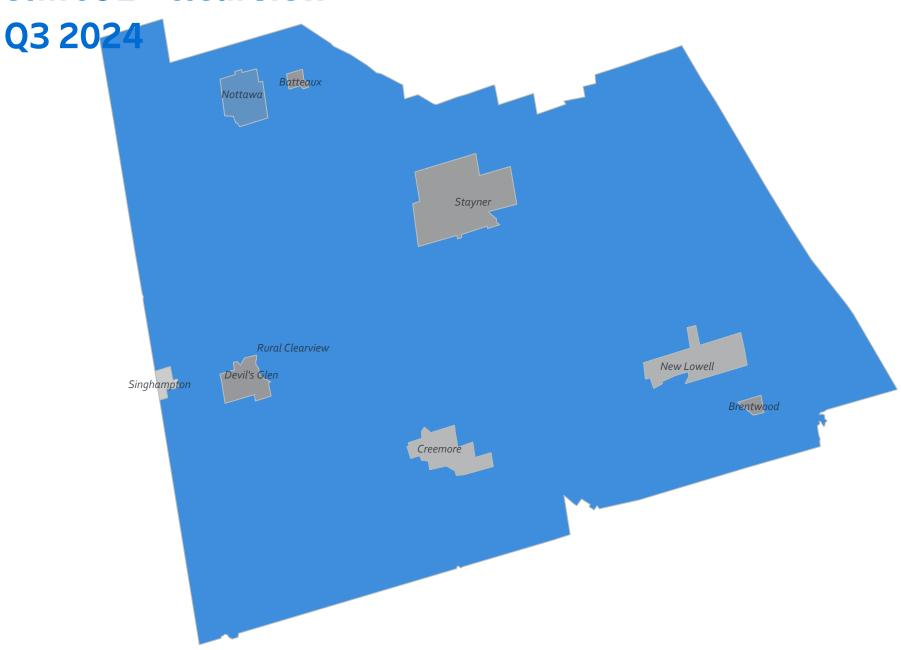
COMMUNITY HOUSING MARKET REPORT



SIMCOE - Clearview



SUMMARY OF EXISTING HOME TRANSACTIONS

All Home Types 2024 Q3

Clearview

Community	Sales	Dollar Volume	Average Price	Median Price	New Listings	Active Listings	Avg. SP/LP	Avg. DOM
Batteaux	0				0	0		
Brentwood	1				0	0		
Creemore	3	\$5,000,888	\$1,666,963	\$1,350,000	20	17	93%	37
Devil's Glen	0				0	0		
New Lowell	5	\$4,127,600	\$825,520	\$850,000	20	13	97%	46
Nottawa	3	\$4,705,000	\$1,568,333	\$1,270,000	6	4	95%	175
Rural Clearview	7	\$13,806,500	\$1,972,357	\$1,570,000	37	32	94%	59
Singhampton	0				0	0		
Stayner	12	\$7,470,000	\$622,500	\$625,000	50	40	97%	34

Number of Transactions 0 0 0 0 0 0 0 0 Detached Semi-Detached Att/Row/Twnhouse Condo Townhouse Condo Apt Other





Number of New Listings



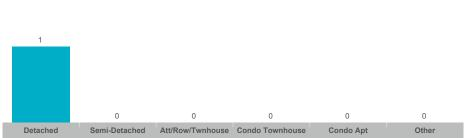


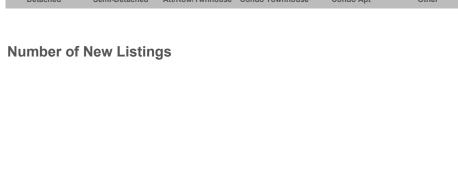
Detached Semi-Detached Att/Row/Twnhouse Condo Townhouse Condo Apt Other

Average Days on Market

Average Sales Price to List Price Ratio

Detached Semi-Detached Att/Row/Twnhouse Condo Townhouse Condo Apt Other Detached Semi-Detached Att/Row/Twnhouse Condo Townhouse Condo Apt Other





Average Days on Market

Semi-Detached

0

Detached



Att/Row/Twnhouse Condo Townhouse

0

Condo Apt

0

Other

Detached Semi-Detached Att/Row/Twnhouse Condo Townhouse Condo Apt Other

Average/Median Selling Price

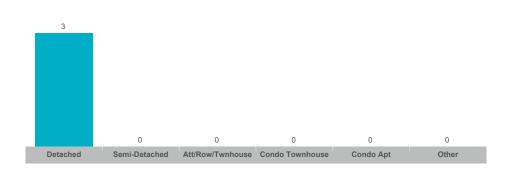


Sales-to-New Listings Ratio

Detach	ed Semi-Deta	ched Att/Row/Twr	nhouse Condo Townh	ouse Condo Apt	Other

Average Sales Price to List Price Ratio

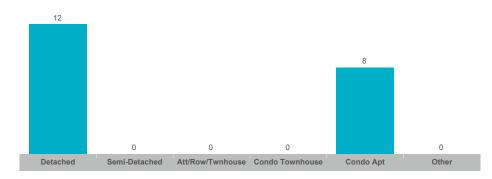
Detached Semi-Detached Att/Row/Twnhouse Condo Townhouse Condo Apt Other



Average/Median Selling Price



Number of New Listings



Sales-to-New Listings Ratio



Average Days on Market

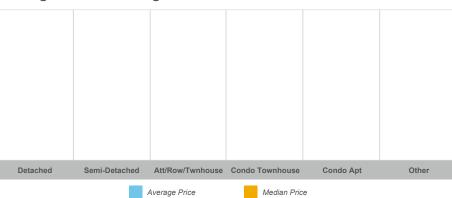


Average Sales Price to List Price Ratio



Number of Transactions 0 0 0 0 0 0 0 0 Detached Semi-Detached Att/Row/Twnhouse Condo Townhouse Condo Apt Other





Number of New Listings



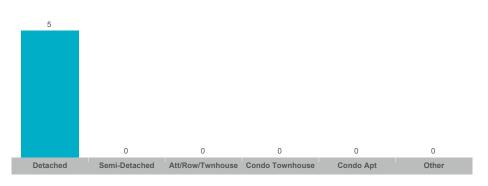


Detached Semi-Detached Att/Row/Twnhouse Condo Townhouse Condo Apt Other

Average Days on Market

Average Sales Price to List Price Ratio

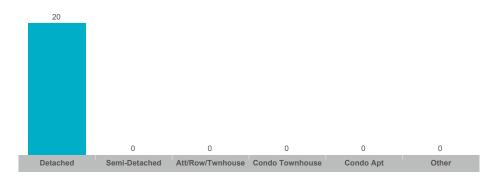
Detached Semi-Detached Att/Row/Twnhouse Condo Townhouse Condo Apt Other Detached Semi-Detached Att/Row/Twnhouse Condo Townhouse Condo Apt Other



Average/Median Selling Price



Number of New Listings



Sales-to-New Listings Ratio

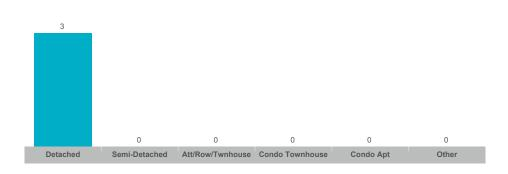


Average Days on Market



Average Sales Price to List Price Ratio

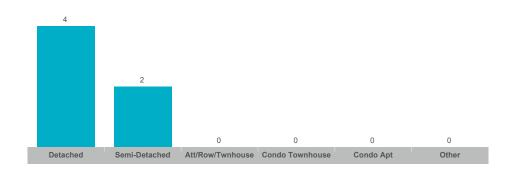




Average/Median Selling Price



Number of New Listings



Sales-to-New Listings Ratio

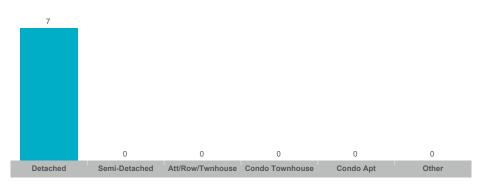


Average Days on Market



Average Sales Price to List Price Ratio

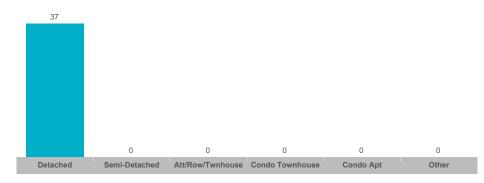




Average/Median Selling Price



Number of New Listings



Sales-to-New Listings Ratio



Average Days on Market



Average Sales Price to List Price Ratio



Number of Transactions 0 0 0 0 0 0 0 Detached Semi-Detached Att/Row/Twnhouse Condo Townhouse Condo Apt Other





Number of New Listings



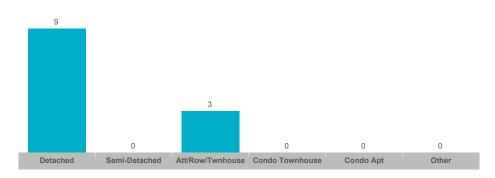


Detached Semi-Detached Att/Row/Twnhouse Condo Townhouse Condo Apt Other

Average Days on Market

Average Sales Price to List Price Ratio

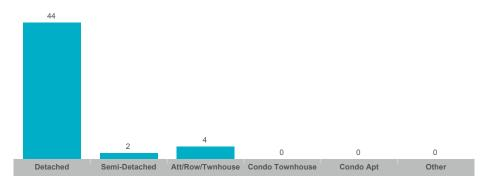
Detached Semi-Detached Att/Row/Twnhouse Condo Townhouse Condo Apt Other Detached Semi-Detached Att/Row/Twnhouse Condo Townhouse Condo Apt Other



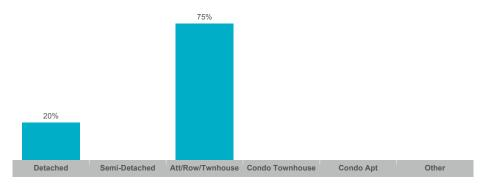
Average/Median Selling Price



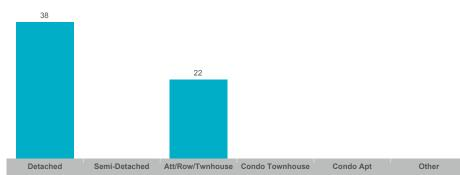
Number of New Listings



Sales-to-New Listings Ratio



Average Days on Market



Average Sales Price to List Price Ratio

