COMMUNITY HOUSING MARKET REPORT



NORTHUMBERLAND - Cramahe

Q3 2024



SUMMARY OF EXISTING HOME TRANSACTIONS

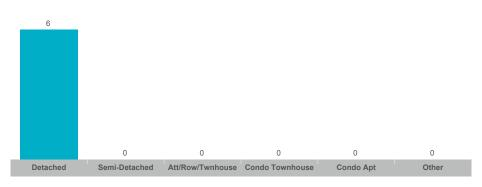
All Home Types 2024 Q3

Cramahe

Community	Sales	Dollar Volume	Average Price	Median Price	New Listings	Active Listings	Avg. SP/LP	Avg. DOM
Castleton	6	\$4,480,900	\$746,817	\$737,450	10	8	98%	76
Colborne	17	\$9,682,000	\$569,529	\$542,500	38	29	97%	46
Rural Cramahe	11	\$9,622,800	\$874,800	\$715,000	23	11	96%	48

Cramahe: Castleton

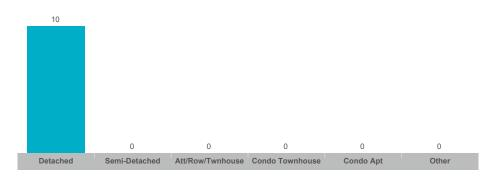
Number of Transactions



Average/Median Selling Price



Number of New Listings




Sales-to-New Listings Ratio



Average Days on Market

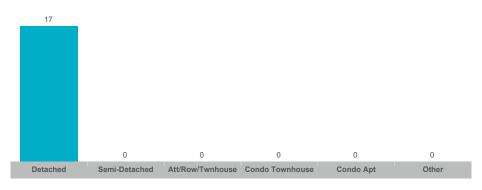


Average Sales Price to List Price Ratio



Cramahe: Colborne

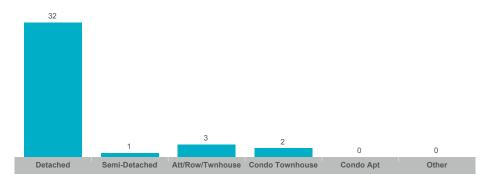
Number of Transactions



Average/Median Selling Price



Number of New Listings




Sales-to-New Listings Ratio



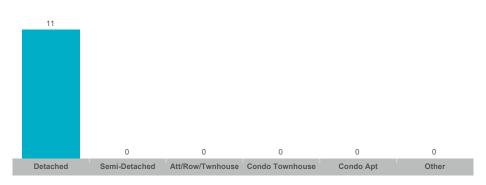
Average Days on Market



Average Sales Price to List Price Ratio



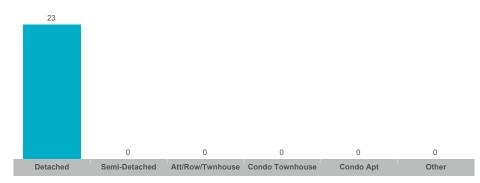
Number of Transactions



Average/Median Selling Price



Number of New Listings



Sales-to-New Listings Ratio



Average Days on Market



Average Sales Price to List Price Ratio

