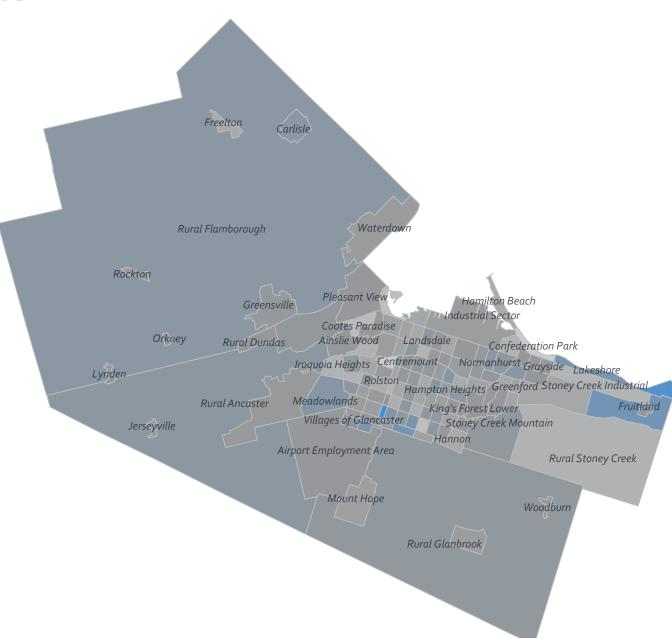
COMMUNITY HOUSING MARKET REPORT



HAMILTON Q3 2024



All Home Types 2024 Q3

Hamilton

Community	Sales	Dollar Volume	Average Price	Median Price	New Listings	Active Listings	Avg. SP/LP	Avg. DOM
Ainslie Wood	23	\$15,267,900	\$663,822	\$725,000	51	37	97%	41
Airport Employment Area	1				4	5		
Albion Falls	0				1	1		
Allison	6	\$5,128,879	\$854,813	\$784,440	14	8	100%	19
Ancaster	74	\$89,261,295	\$1,206,234	\$1,147,500	222	141	96%	36
Balfour	11	\$7,860,500	\$714,591	\$700,000	18	9	98%	33
Barnstown	2				6	2		
Bartonville	10	\$6,501,899	\$650,190	\$645,000	19	8	97%	34
Beasley	4	\$1,853,500	\$463,375	\$448,750	71	65	98%	35
Berrisfield	9	\$5,710,900	\$634,544	\$665,000	14	4	105%	16
Bilbert	0				0	0		
Binbrook	29	\$24,681,000	\$851,069	\$778,500	77	48	98%	35
Blakeley	5	\$3,137,500	\$627,500	\$665,000	16	7	97%	36
Bonnington	3	\$3,196,000	\$1,065,333	\$730,000	4	3	101%	21
Broughton	3	\$1,801,000	\$600,333	\$580,000	10	6	96%	20
Bruleville	10	\$6,987,500	\$698,750	\$664,500	22	9	99%	32
Buchanan	8	\$5,894,000	\$736,750	\$718,500	22	14	100%	20
Burkholme	2				12	8		
Butler	5	\$4,069,000	\$813,800	\$800,000	7	1	96%	29
Carlisle	6	\$8,942,000	\$1,490,333	\$1,319,500	8	7	96%	37
Carpenter	4	\$3,174,000	\$793,500	\$742,000	7	3	97%	26
Central	11	\$5,392,500	\$490,227	\$515,000	60	40	97%	42
Centremount	10	\$6,296,000	\$629,600	\$640,000	14	8	98%	23
Chappel	3	\$2,257,000	\$752,333	\$817,000	5	2	102%	22
Chedoke Park	0				1	1		
Confederation Park	0				2	2		

All Home Types 2024 Q3

Hamilton

Community	Sales	Dollar Volume	Average Price	Median Price	New Listings	Active Listings	Avg. SP/LP	Avg. DOM
Cootes Paradise	1				3	2		
Corktown	14	\$5,833,000	\$416,643	\$355,000	29	21	95%	48
Corman	6	\$3,794,900	\$632,483	\$719,950	29	19	99%	13
Crerar	8	\$5,795,900	\$724,488	\$709,950	9	5	97%	36
Crown Point	43	\$21,557,650	\$501,341	\$495,000	104	47	100%	25
Delta	10	\$6,402,500	\$640,250	\$572,000	26	13	100%	14
Dundas	42	\$42,333,949	\$1,007,951	\$1,037,500	86	51	98%	34
Dundurn	0				1	1		
Durand	11	\$7,474,400	\$679,491	\$739,900	51	35	98%	46
Eastmount	13	\$7,739,000	\$595,308	\$580,000	23	14	98%	36
Eleanor	0				4	4		
Falkirk	5	\$3,915,000	\$783,000	\$850,000	12	8	99%	37
Fessenden	3	\$2,183,900	\$727,967	\$789,900	10	6	100%	24
Freelton	4	\$5,341,000	\$1,335,250	\$1,337,500	25	20	98%	47
Fruitland	4	\$3,437,000	\$859,250	\$832,500	10	6	98%	11
Gershome	10	\$9,319,800	\$931,980	\$977,500	18	10	96%	27
Gibson	14	\$7,930,500	\$566,464	\$518,000	54	40	97%	30
Gilbert	5	\$4,058,508	\$811,702	\$837,000	12	5	103%	28
Gilkson	3	\$2,550,000	\$850,000	\$690,000	6	5	99%	47
Glenview	2				8	8		
Gourley	11	\$9,336,999	\$848,818	\$849,000	19	10	97%	67
Grayside	0				0	0		
Greenford	3	\$1,974,000	\$658,000	\$590,000	5	4	99%	33
Greeningdon	5	\$3,908,000	\$781,600	\$750,000	8	5	100%	31
Greensville	5	\$6,411,000	\$1,282,200	\$1,115,000	10	9	94%	44
Gurnett	9	\$8,364,999	\$929,444	\$755,000	11	7	98%	34

All Home Types 2024 Q3

Hamilton

Community	Sales	Dollar Volume	Average Price	Median Price	New Listings	Active Listings	Avg. SP/LP	Avg. DOM
Hamilton Beach	5	\$3,887,000	\$777,400	\$690,000	23	17	98%	43
Hampton Heights	7	\$4,948,500	\$706,929	\$723,000	25	13	98%	23
Hannon	5	\$5,373,000	\$1,074,600	\$1,150,000	14	6	105%	41
Hill Park	6	\$3,907,000	\$651,167	\$671,000	23	11	98%	12
Homeside	21	\$10,809,800	\$514,752	\$515,000	44	24	102%	21
Huntington	12	\$8,977,500	\$748,125	\$754,250	17	8	100%	19
Inch Park	7	\$4,685,550	\$669,364	\$665,000	29	18	100%	22
Industrial Sector	6	\$2,432,000	\$405,333	\$395,000	23	14	103%	19
Iroquoia Heights	0				2	2		
Jerome	1				4	3		
Jerseyville	1				0	0		
Kennedy	0				7	1		
Kentley	12	\$6,838,500	\$569,875	\$484,450	21	10	98%	25
Kernighan	3	\$2,610,500	\$870,167	\$895,500	8	4	93%	41
King's Forest Lower	0				0	0		
King's Forest Upper	0				0	0		
Kirkendall	16	\$13,707,900	\$856,744	\$790,500	42	27	96%	28
Lakely	0				0	0		
Lakeshore	15	\$12,058,000	\$803,867	\$720,000	51	33	97%	37
Landsdale	17	\$8,195,122	\$482,066	\$525,000	48	28	102%	24
Lawfield	3	\$2,085,000	\$695,000	\$640,000	17	5	100%	16
Lisgar	10	\$7,236,500	\$723,650	\$670,000	21	6	98%	20
Lynden	0				3	2		
Macassa	3	\$1,870,000	\$623,333	\$710,000	11	6	98%	12
McQuesten	12	\$6,985,200	\$582,100	\$585,000	36	19	98%	29
Meadowlands	20	\$22,431,499	\$1,121,575	\$1,122,500	51	28	98%	25

All Home Types 2024 Q3

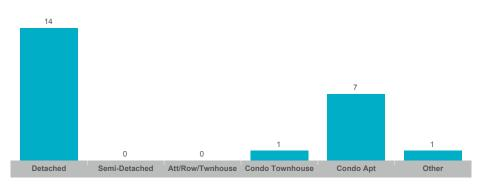
Hamilton

Community	Sales	Dollar Volume	Average Price	Median Price	New Listings	Active Listings	Avg. SP/LP	Avg. DOM
Mewburn	2				6	0		
Mohawk	0				2	2		
Mount Hope	21	\$17,351,086	\$826,242	\$785,000	54	29	99%	30
Mountview	16	\$12,580,000	\$786,250	\$782,500	27	14	98%	35
Nashdale	1				2	0		
Normanhurst	13	\$6,412,610	\$493,278	\$475,000	20	7	102%	15
North End	6	\$4,374,000	\$729,000	\$577,500	30	26	97%	23
Orkney	0				0	0		
Parkview	7	\$4,226,000	\$603,714	\$610,000	16	11	100%	26
Pleasant View	0				0	0		
Quinndale	11	\$6,354,000	\$577,636	\$550,000	19	5	98%	30
Raleigh	9	\$5,549,500	\$616,611	\$625,000	26	17	97%	32
Randall	5	\$3,683,900	\$736,780	\$765,000	13	7	97%	17
Red Hill	7	\$4,557,000	\$651,000	\$550,000	15	10	98%	48
Riverdale	16	\$11,595,400	\$724,713	\$770,750	33	14	98%	39
Rockton	2				3	1		
Rolston	8	\$4,794,000	\$599,250	\$600,000	17	8	99%	23
Rosedale	5	\$3,394,000	\$678,800	\$660,000	17	12	96%	77
Rural Ancaster	3	\$4,760,000	\$1,586,667	\$1,520,000	4	6	100%	68
Rural Dundas	0				1	2		
Rural Flamborough	28	\$38,651,999	\$1,380,429	\$1,242,000	60	66	96%	57
Rural Glanbrook	27	\$29,594,999	\$1,096,111	\$845,000	53	33	97%	39
Rural Stoney Creek	0				3	5		
Rushdale	1				7	4		
Ryckmans	6	\$4,972,000	\$828,667	\$762,500	14	6	99%	24
Rymal	1				4	3		

All Home Types 2024 Q3

Hamilton

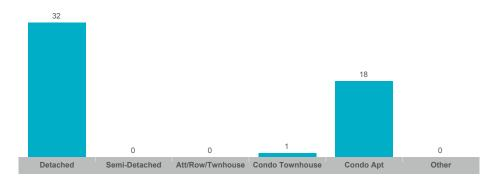
Community	Sales	Dollar Volume	Average Price	Median Price	New Listings	Active Listings	Avg. SP/LP	Avg. DOM
Sheldon	1				10	8		
Sherwood	3	\$1,658,000	\$552,667	\$448,000	2	1	98%	25
Southam	4	\$3,012,000	\$753,000	\$743,500	6	3	97%	38
St. Clair	9	\$6,996,548	\$777,394	\$674,648	10	4	98%	29
Stinson	2				28	20		
Stipley	5	\$2,867,500	\$573,500	\$585,000	17	12	96%	47
Stoney Creek	90	\$76,994,973	\$855,500	\$754,000	230	144	97%	33
Stoney Creek Industrial	1				9	8		
Stoney Creek Mountain	53	\$42,779,673	\$807,164	\$738,000	153	84	99%	24
Strathcona	13	\$9,095,000	\$699,615	\$625,000	32	19	99%	35
Stripley	0				0	0		
Sunninghill	5	\$4,470,000	\$894,000	\$755,000	9	5	98%	25
Templemead	8	\$5,636,000	\$704,500	\$737,000	15	5	100%	45
Thorner	2				6	3		
Trenholme	2				7	2		
Twenty Place	5	\$3,790,000	\$758,000	\$751,000	10	8	97%	24
Villages of Glancaster	4	\$4,557,235	\$1,139,309	\$1,256,250	9	2	100%	21
Vincent	14	\$7,359,900	\$525,707	\$535,000	44	27	97%	29
Waterdown	100	\$97,760,263	\$977,603	\$912,500	277	132	98%	31
Westcliffe	5	\$4,579,500	\$915,900	\$845,000	21	15	98%	41
Westdale	9	\$7,474,300	\$830,478	\$778,000	26	11	98%	12
Winona	4	\$4,189,900	\$1,047,475	\$882,450	21	11	94%	88
Winona Park	7	\$7,669,900	\$1,095,700	\$980,000	21	19	98%	22
Woodburn	0				0	0		
Yeoville	0				5	2		



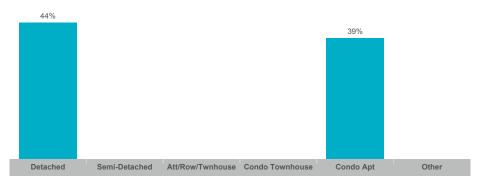
Average/Median Selling Price



Number of New Listings



Sales-to-New Listings Ratio

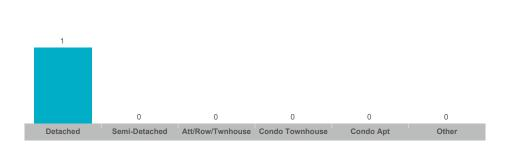


Average Days on Market



Average Sales Price to List Price Ratio

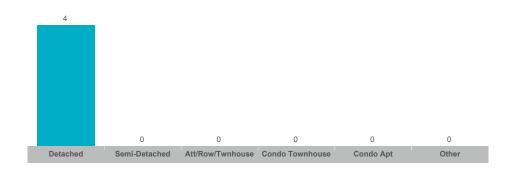




Average/Median Selling Price



Number of New Listings



Sales-to-New Listings Ratio



Average Days on Market

Average Sales Price to List Price Ratio

Detached	Semi-Detached	Att/Row/Twnhouse	Condo Townhouse	Condo Apt	Other	Detached	Semi-Detached	Att/Row/Twnhouse	Condo Townhouse	Condo Apt	Other

Att/Row/Twnhouse Condo Townhouse

0

Condo Apt

0

Other

Average/Median Selling Price



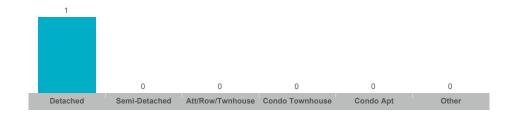
Number of New Listings

Semi-Detached

0

Detached



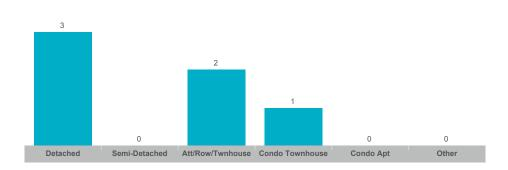


Detached Semi-Detached Att/Row/Twnhouse Condo Townhouse Condo Apt Other

Average Days on Market

Average Sales Price to List Price Ratio

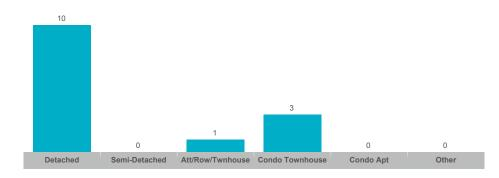
Detached	Semi-Detached	Att/Row/Twnhouse	Condo Townhouse	Condo Apt	Other	Detached	Semi-Detached	Att/Row/Twnhouse	Condo Townhouse	Condo Apt	Other



Average/Median Selling Price



Number of New Listings



Sales-to-New Listings Ratio

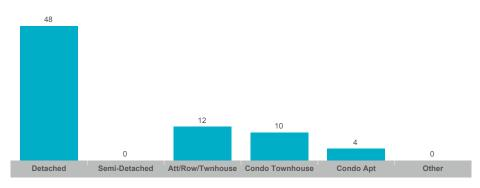


Average Days on Market



Average Sales Price to List Price Ratio

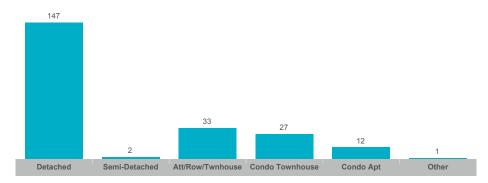




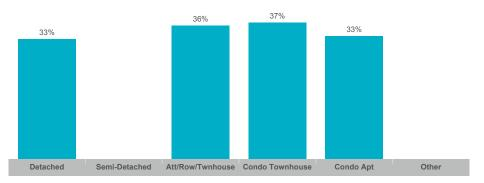
Average/Median Selling Price



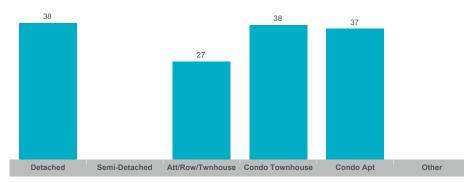
Number of New Listings



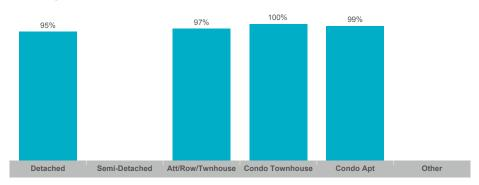
Sales-to-New Listings Ratio

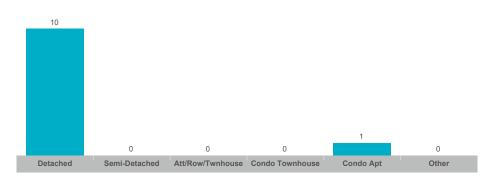


Average Days on Market



Average Sales Price to List Price Ratio

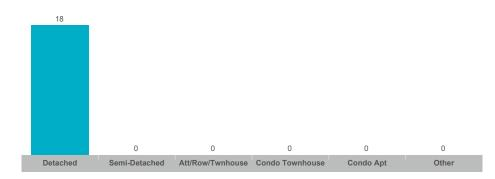




Average/Median Selling Price



Number of New Listings



Sales-to-New Listings Ratio

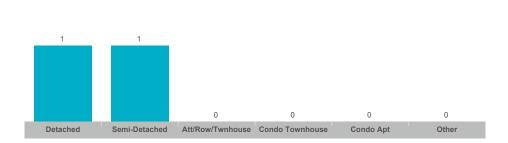


Average Days on Market

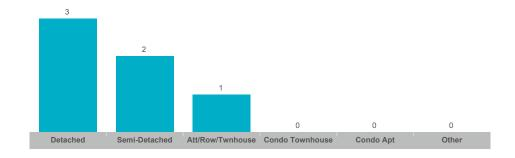


Average Sales Price to List Price Ratio





Number of New Listings



Average Days on Market

Detached Semi-Detached Att/Row/Twnhouse Condo Townhouse Condo Apt Other

Average/Median Selling Price

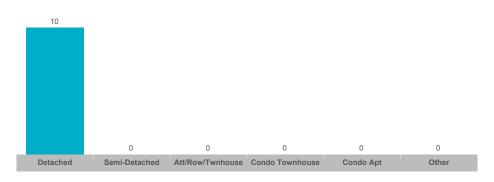


Sales-to-New Listings Ratio

Detached	Semi-Detached	Att/Row/Twnhouse	Condo Townhouse	Condo Apt	Other

Average Sales Price to List Price Ratio

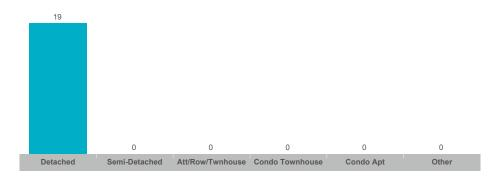
	Detached	Semi-Detached	Att/Row/Twnhouse	Condo Townhouse	Condo Apt	Other
--	----------	---------------	------------------	-----------------	-----------	-------



Average/Median Selling Price



Number of New Listings




Sales-to-New Listings Ratio

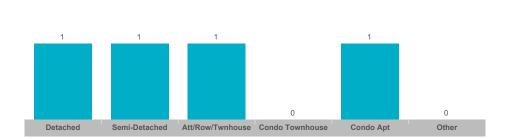


Average Days on Market



Average Sales Price to List Price Ratio

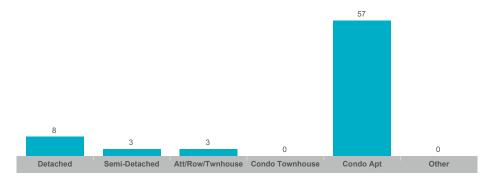




Average/Median Selling Price



Number of New Listings



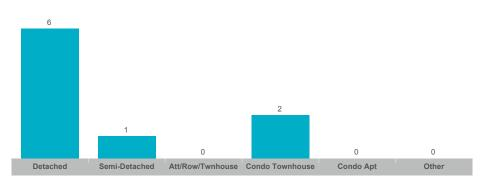
Sales-to-New Listings Ratio



Average Days on Market

Average Sales Price to List Price Ratio

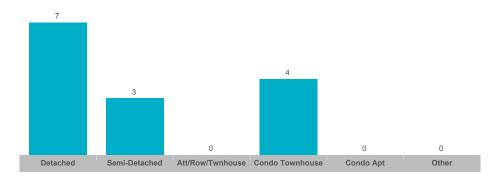
Detached Semi-Detached Att/Row/Twnhouse Condo Townhouse Condo Apt Other Detached Semi-Detached Att/Row/Twnhouse Condo Townhouse Condo	pt Other



Average/Median Selling Price



Number of New Listings



Sales-to-New Listings Ratio



Average Days on Market



Average Sales Price to List Price Ratio



Number of Transactions 0 0 0 0 0 0 0 Detached Semi-Detached Att/Row/Twnhouse Condo Townhouse Condo Apt Other





Number of New Listings





Detached Semi-Detached Att/Row/Twnhouse Condo Townhouse Condo Apt Other

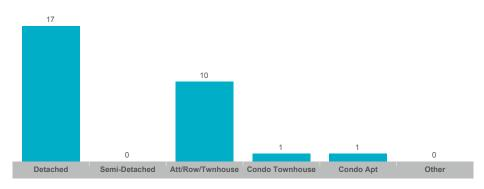
Average Days on Market

Average Sales Price to List Price Ratio

Detached Semi-Detached Att/Row/Twnhouse Condo Townhouse Condo Apt Other Detached Semi-Detached Att/Row/Twnhouse Condo Townhouse Condo Apt Other

Hamilton: Binbrook

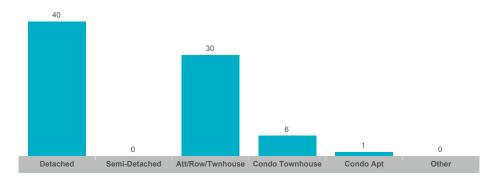
Number of Transactions



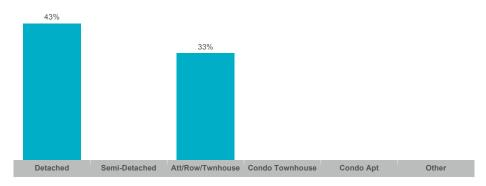
Average/Median Selling Price



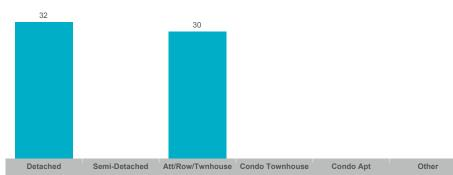
Number of New Listings



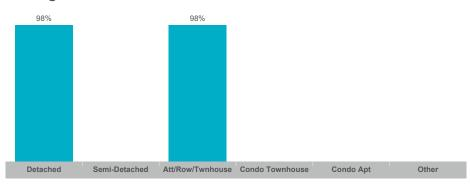
Sales-to-New Listings Ratio

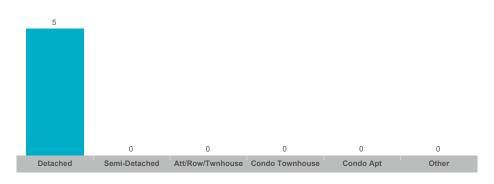


Average Days on Market



Average Sales Price to List Price Ratio

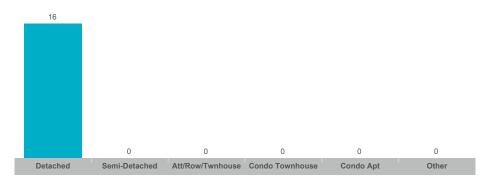




Average/Median Selling Price



Number of New Listings




Sales-to-New Listings Ratio

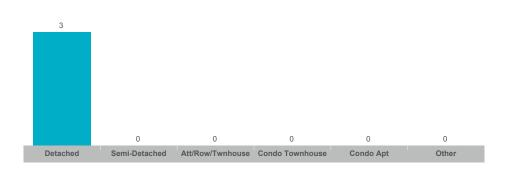


Average Days on Market



Average Sales Price to List Price Ratio

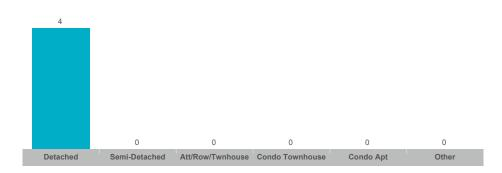




Average/Median Selling Price



Number of New Listings



Sales-to-New Listings Ratio

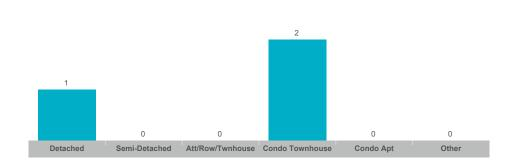


Average Days on Market



Average Sales Price to List Price Ratio

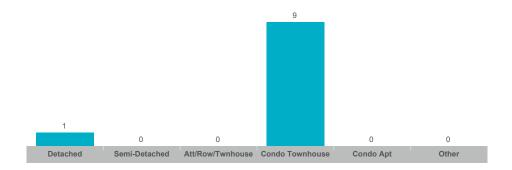




Average/Median Selling Price



Number of New Listings



Sales-to-New Listings Ratio



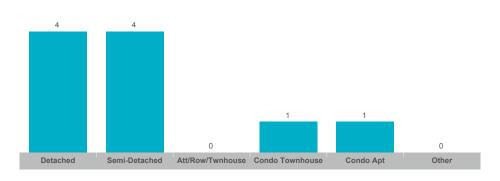
Average Days on Market

Average Sales Price to List Price Ratio

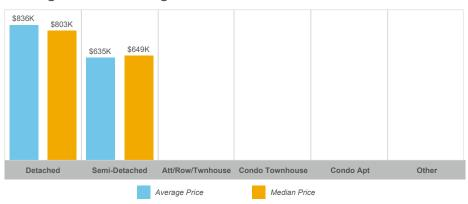
Detached	Semi-Detached	Att/Row/Twnhouse	Condo Townhouse	Condo Apt	Other	Detached	Semi-Detached	Att/Row/Twnhouse	Condo Townhouse	Condo Apt	Other

Hamilton: Bruleville

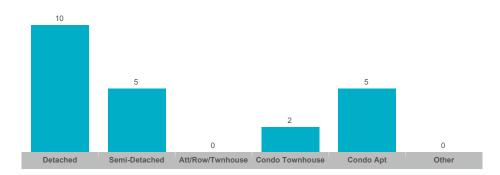
Number of Transactions



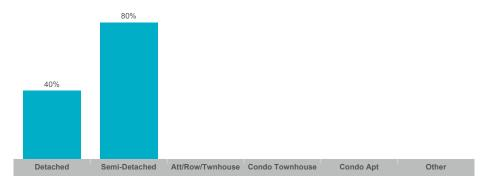
Average/Median Selling Price



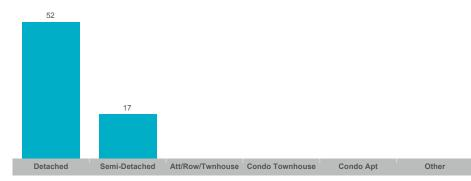
Number of New Listings



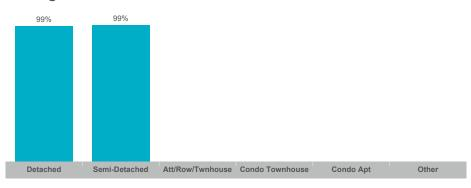
Sales-to-New Listings Ratio

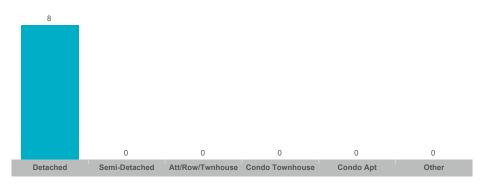


Average Days on Market



Average Sales Price to List Price Ratio

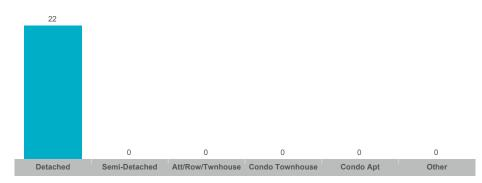




Average/Median Selling Price



Number of New Listings



Sales-to-New Listings Ratio

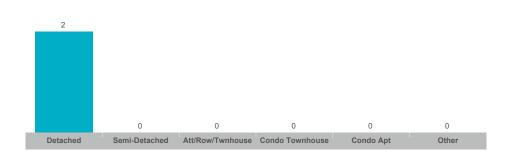


Average Days on Market



Average Sales Price to List Price Ratio

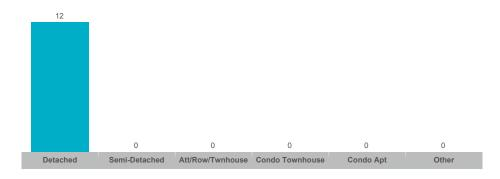




Average/Median Selling Price



Number of New Listings



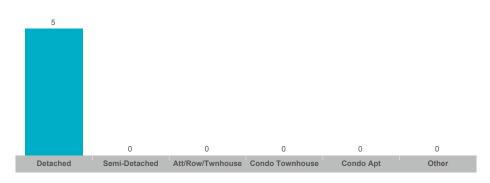
Sales-to-New Listings Ratio



Average Days on Market

Average Sales Price to List Price Ratio

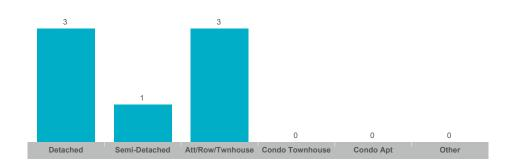
Detached	Semi-Detached	Att/Row/Twnhouse	Condo Townhouse	Condo Apt	Other	Detached	Semi-Detached	Att/Row/Twnhouse	Condo Townhouse	Condo Apt	Other



Average/Median Selling Price



Number of New Listings



Sales-to-New Listings Ratio

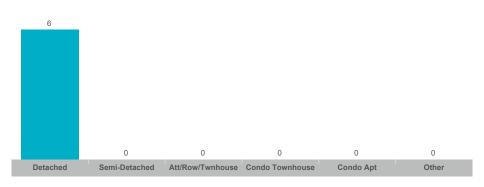


Average Days on Market



Average Sales Price to List Price Ratio

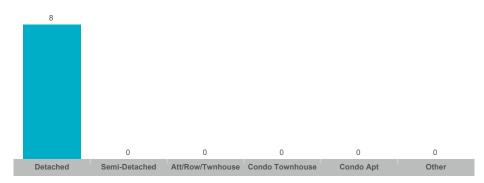




Average/Median Selling Price



Number of New Listings



Sales-to-New Listings Ratio



Average Days on Market

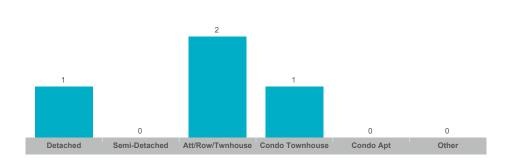


Average Sales Price to List Price Ratio



Hamilton: Carpenter

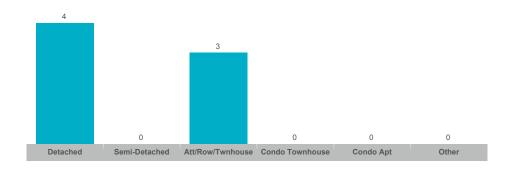
Number of Transactions



Average/Median Selling Price



Number of New Listings



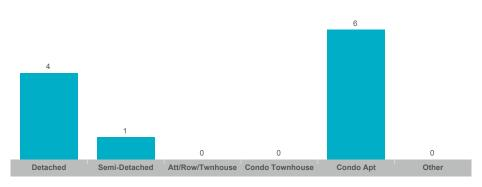
Sales-to-New Listings Ratio



Average Days on Market

Average Sales Price to List Price Ratio

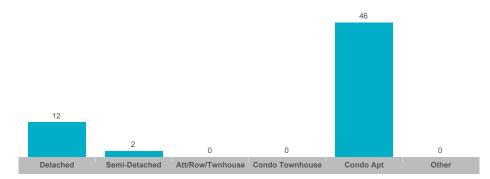
Detached	Semi-Detached	Att/Row/Twnhouse	Condo Townhouse	Condo Apt	Other	Detached	Semi-Detached	Att/Row/Twnhouse	Condo Townhouse	Condo Apt	Other



Average/Median Selling Price



Number of New Listings




Sales-to-New Listings Ratio

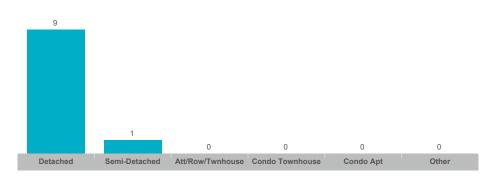


Average Days on Market



Average Sales Price to List Price Ratio

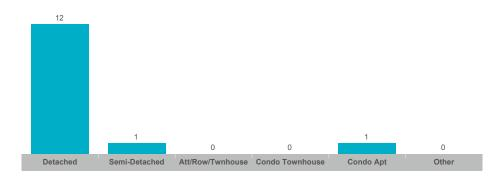




Average/Median Selling Price



Number of New Listings




Sales-to-New Listings Ratio



Average Days on Market



Average Sales Price to List Price Ratio

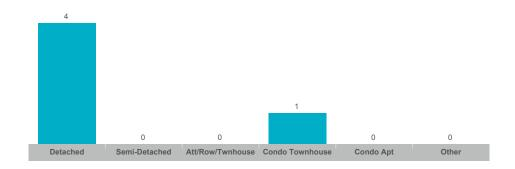




Average/Median Selling Price



Number of New Listings



Sales-to-New Listings Ratio



Average Days on Market

Average Sales Price to List Price Ratio

Detached	Semi-Detached	Att/Row/Twnhouse	Condo Townhouse	Condo Apt	Other	Detached	Semi-Detached	Att/Row/Twnhouse	Condo Townhouse	Condo Apt	Other

Semi-Detached

Number of Transactions

Att/Row/Twnhouse Condo Townhouse

Condo Apt

Other

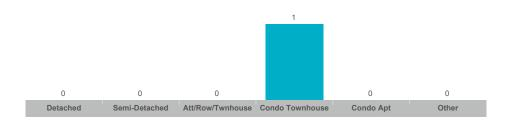
Average/Median Selling Price



Number of New Listings

Detached





Detached Semi-Detached Att/Row/Twnhouse Condo Townhouse Condo Apt Other

Average Days on Market

Average Sales Price to List Price Ratio

Detached	Semi-Detached	Att/Row/Twnhouse	Condo Townhouse	Condo Apt	Other	Detached	Semi-Detached	Att/Row/Twnhouse	Condo Townhouse	Condo Apt	Other

Att/Row/Twnhouse Condo Townhouse

Condo Apt

Other

Average/Median Selling Price

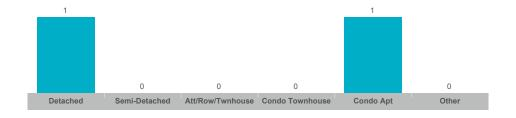


Number of New Listings

Semi-Detached

Detached



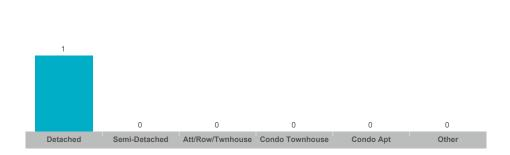


Detached Semi-Detached Att/Row/Twnhouse Condo Townhouse Condo Apt Other

Average Days on Market

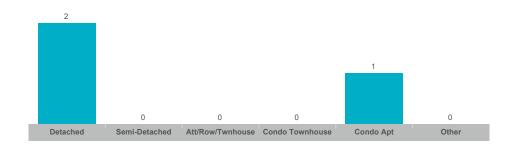
Average Sales Price to List Price Ratio

Detached Semi-Detached Att/Row/Twnhouse Condo Townhouse Condo Apt Other Detached Semi-Detached Att/Row/Twnhouse Condo Townhouse Condo Apt Other





Number of New Listings



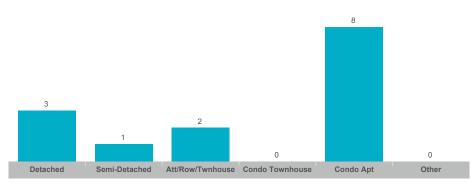
Sales-to-New Listings Ratio



Average Days on Market

Average Sales Price to List Price Ratio

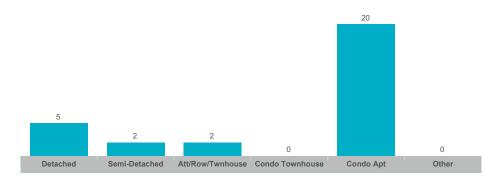
Detached Semi-Detached Att/Row/Twnhouse Condo Townhouse Condo Apt Other Detached Semi-Detached Att/Row/Twnhouse Condo Townhouse Condo Apt Other												
	Detached	Semi-Detached	Att/Row/Twnhouse	Condo Townhouse	Condo Apt	Other	Detached	Semi-Detached	Att/Row/Twnhouse	Condo Townhouse	Condo Apt	Other



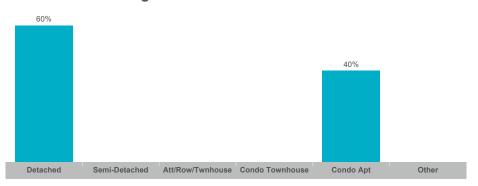
Average/Median Selling Price



Number of New Listings



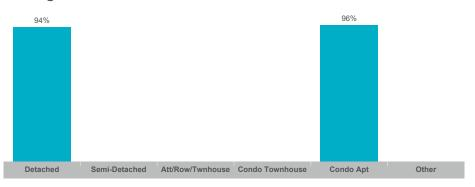
Sales-to-New Listings Ratio

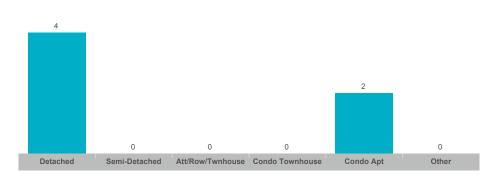


Average Days on Market



Average Sales Price to List Price Ratio

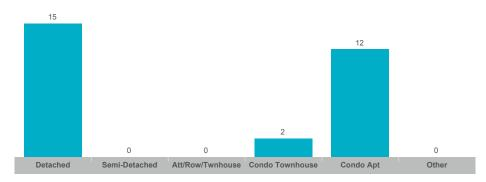




Average/Median Selling Price



Number of New Listings



Sales-to-New Listings Ratio

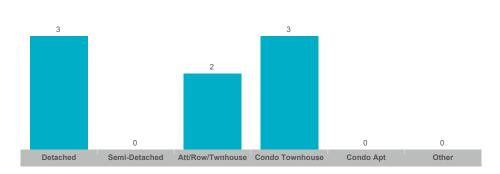


Average Days on Market



Average Sales Price to List Price Ratio

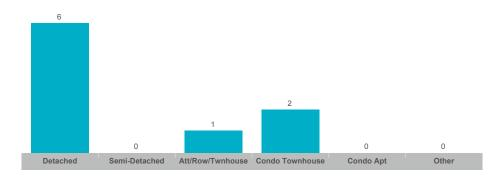




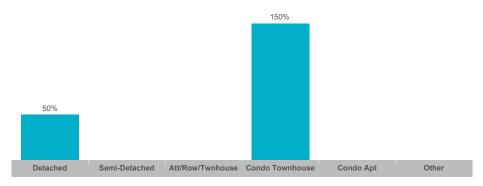
Average/Median Selling Price



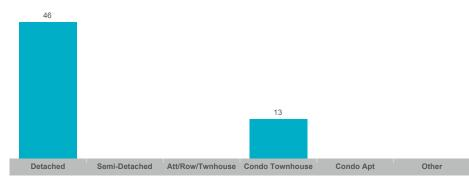
Number of New Listings



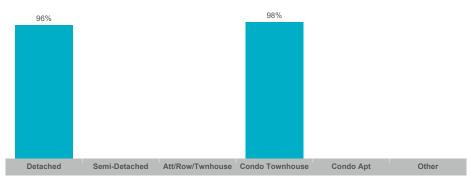
Sales-to-New Listings Ratio

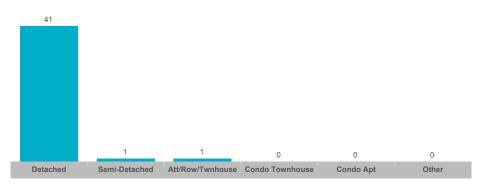


Average Days on Market



Average Sales Price to List Price Ratio

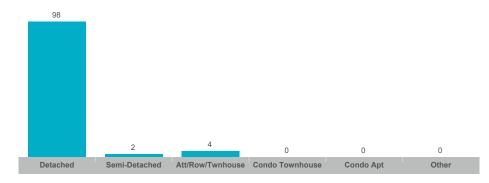




Average/Median Selling Price



Number of New Listings




Sales-to-New Listings Ratio

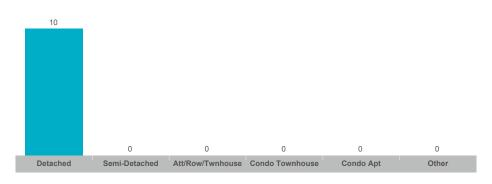


Average Days on Market



Average Sales Price to List Price Ratio

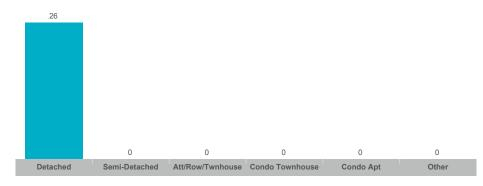




Average/Median Selling Price



Number of New Listings




Sales-to-New Listings Ratio

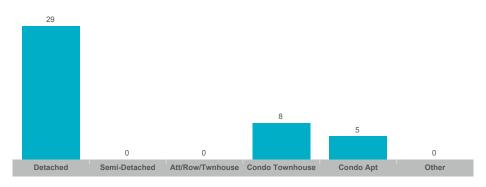


Average Days on Market



Average Sales Price to List Price Ratio

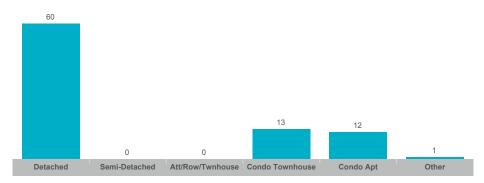




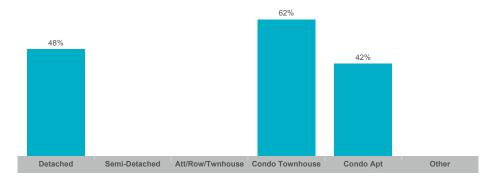
Average/Median Selling Price



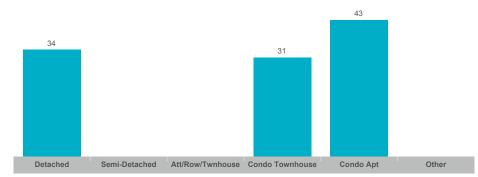
Number of New Listings



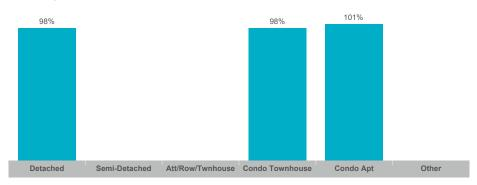
Sales-to-New Listings Ratio



Average Days on Market

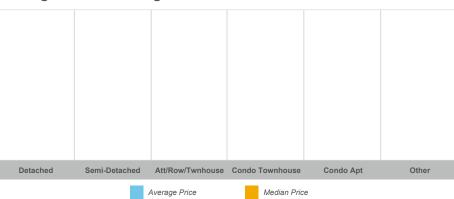


Average Sales Price to List Price Ratio



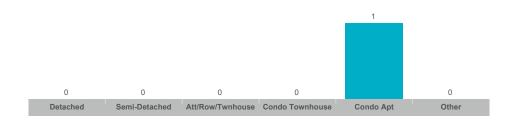
Number of Transactions 0 0 0 0 0 0 0 Detached Semi-Detached Att/Row/Twnhouse Condo Townhouse Condo Apt Other

Average/Median Selling Price



Number of New Listings



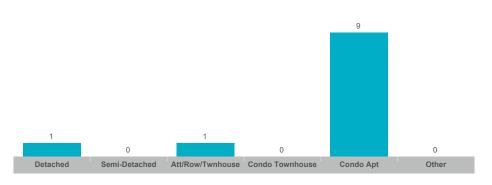


Detached Semi-Detached Att/Row/Twnhouse Condo Townhouse Condo Apt Other

Average Days on Market

Average Sales Price to List Price Ratio

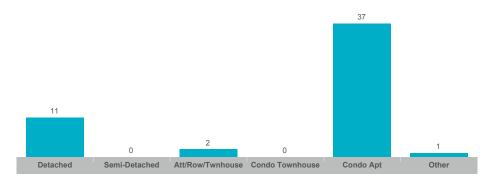
Detached Sem	mi-Detached Att/Ro	ow/Twnhouse (Condo Townhouse	Condo Apt	Other	Detached	Semi-Detached	Att/Row/Twnhouse	Condo Townhouse	Condo Apt	Other



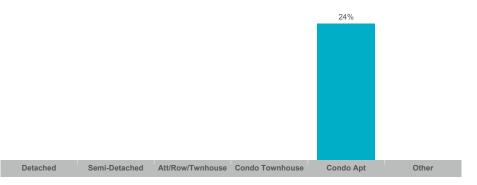
Average/Median Selling Price




Number of New Listings



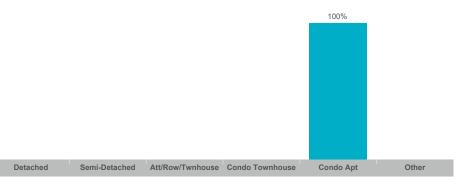
Sales-to-New Listings Ratio

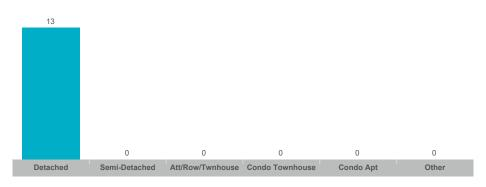


Average Days on Market



Average Sales Price to List Price Ratio

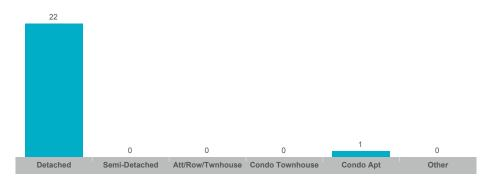




Average/Median Selling Price



Number of New Listings



Sales-to-New Listings Ratio

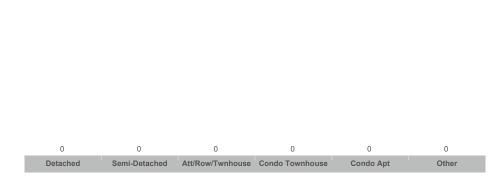


Average Days on Market

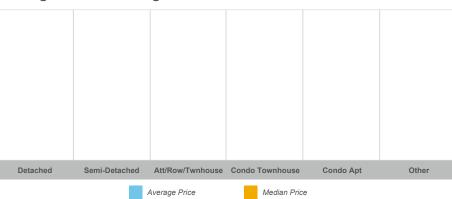


Average Sales Price to List Price Ratio

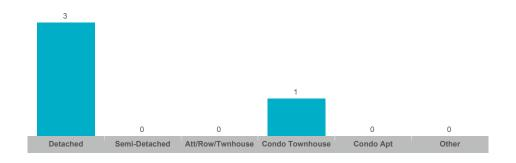




Average/Median Selling Price



Number of New Listings



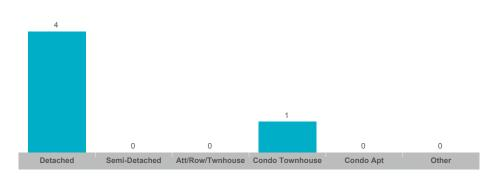
Sales-to-New Listings Ratio



Average Days on Market

Average Sales Price to List Price Ratio

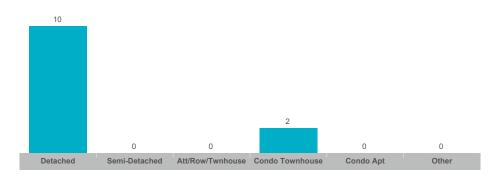
Detached	Semi-Detached	Att/Row/Twnhouse	Condo Townhouse	Condo Apt	Other	Detached	Semi-Detached	Att/Row/Twnhouse	Condo Townhouse	Condo Apt	Other



Average/Median Selling Price



Number of New Listings



Sales-to-New Listings Ratio

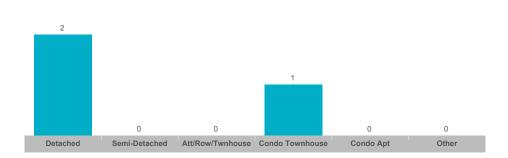


Average Days on Market



Average Sales Price to List Price Ratio

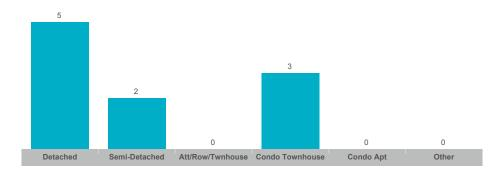




Average/Median Selling Price



Number of New Listings



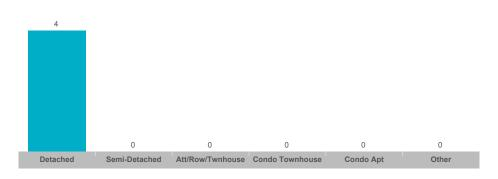
Sales-to-New Listings Ratio



Average Days on Market

Average Sales Price to List Price Ratio

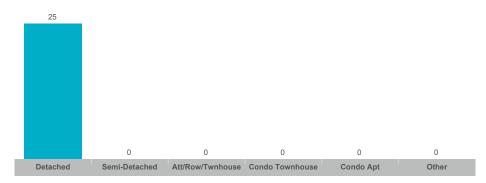
Detached	Semi-Detached	Att/Row/Twnhouse	Condo Townhouse	Condo Apt	Other	Detached	Semi-Detached	Att/Row/Twnhouse	Condo Townhouse	Condo Apt	Other



Average/Median Selling Price



Number of New Listings



Sales-to-New Listings Ratio

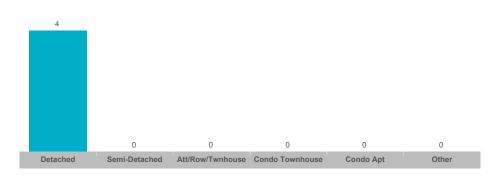


Average Days on Market



Average Sales Price to List Price Ratio

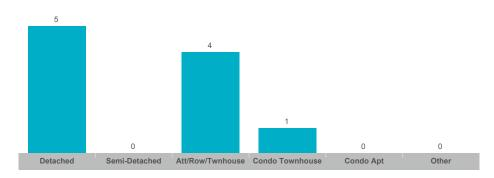




Average/Median Selling Price



Number of New Listings



Sales-to-New Listings Ratio

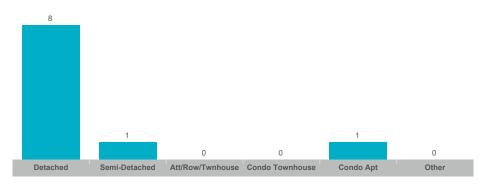


Average Days on Market



Average Sales Price to List Price Ratio

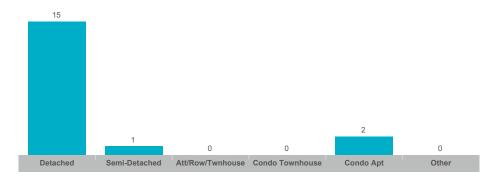





Average/Median Selling Price



Number of New Listings



Sales-to-New Listings Ratio

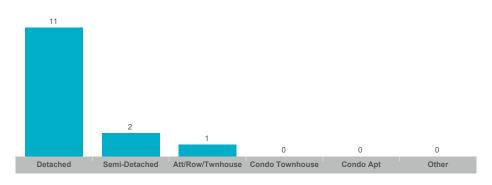


Average Days on Market



Average Sales Price to List Price Ratio

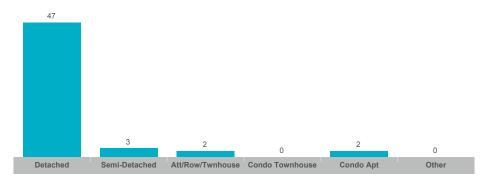




Average/Median Selling Price



Number of New Listings



Sales-to-New Listings Ratio

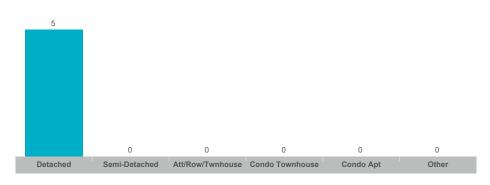


Average Days on Market



Average Sales Price to List Price Ratio

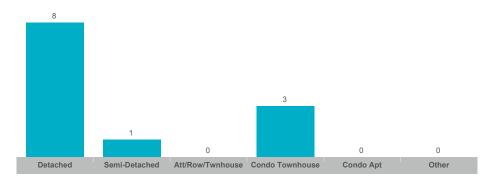




Average/Median Selling Price



Number of New Listings



Sales-to-New Listings Ratio

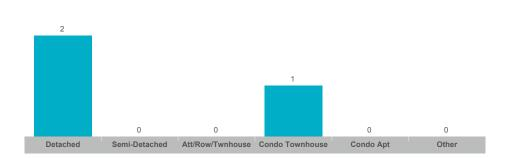


Average Days on Market

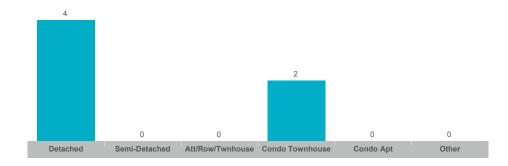


Average Sales Price to List Price Ratio





Number of New Listings



Average Days on Market

Detached Semi-Detached Att/Row/Twnhouse Condo Townhouse Condo Apt Other

Average/Median Selling Price

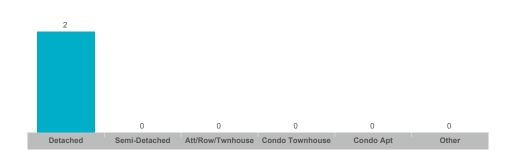


Sales-to-New Listings Ratio

Detached	Semi-Detached	Att/Row/Twnhouse	Condo Townhouse	Condo Apt	Other

Average Sales Price to List Price Ratio

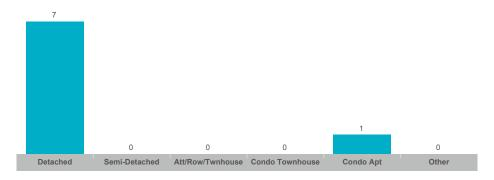
1	Detached	Semi-Detached	Att/Row/Twnhouse	Condo Townhouse	Condo Apt	Other	
---	----------	---------------	------------------	-----------------	-----------	-------	--



Average/Median Selling Price



Number of New Listings



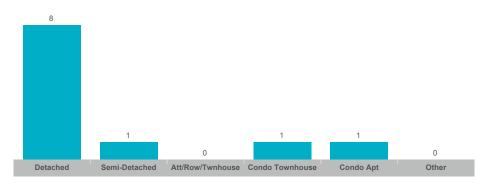
Sales-to-New Listings Ratio



Average Days on Market

Average Sales Price to List Price Ratio

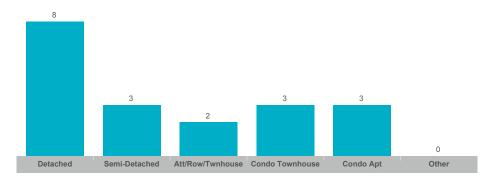
Detached Semi-Detached Att/Row/Twnhouse Condo Townhouse Condo Apt Other Detached Semi-Detached Att/Row/Twnhouse Condo Townhouse Condo Apt Other												
	Detached	Semi-Detached	Att/Row/Twnhouse	Condo Townhouse	Condo Apt	Other	Detached	Semi-Detached	Att/Row/Twnhouse	Condo Townhouse	Condo Apt	Other



Average/Median Selling Price



Number of New Listings



Sales-to-New Listings Ratio



Average Days on Market



Average Sales Price to List Price Ratio



Number of Transactions 0 0 0 0 0 0 0 Detached Semi-Detached Att/Row/Twnhouse Condo Townhouse Condo Apt Other





Number of New Listings



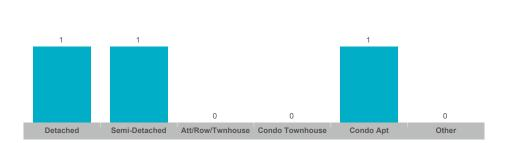


Detached Semi-Detached Att/Row/Twnhouse Condo Townhouse Condo Apt Other

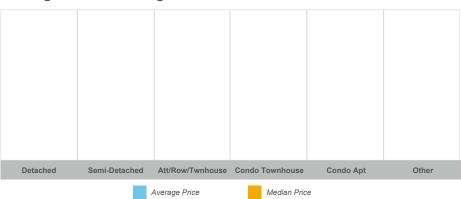
Average Days on Market

Average Sales Price to List Price Ratio

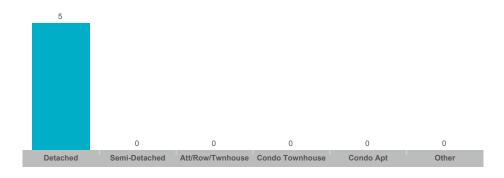
Detached Semi-Detached Att/Row/Twnhouse Condo Townhouse Condo Apt Other Detached Semi-Detached Att/Row/Twnhouse Condo Townhouse Condo Apt Other



Average/Median Selling Price



Number of New Listings



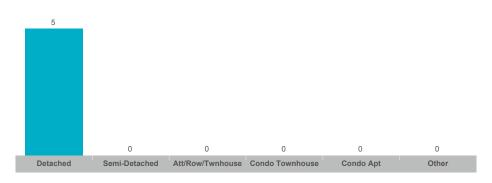
Sales-to-New Listings Ratio



Average Days on Market

Average Sales Price to List Price Ratio

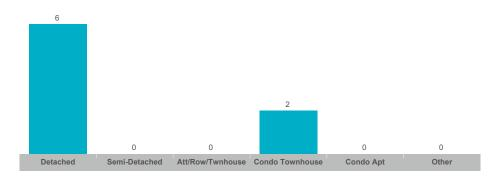
Detached	Semi-Detached	Att/Row/Twnhouse	Condo Townhouse	Condo Apt	Other	Detached	Semi-Detached	Att/Row/Twnhouse	Condo Townhouse	Condo Apt	Other



Average/Median Selling Price



Number of New Listings




Sales-to-New Listings Ratio




Average Days on Market



Average Sales Price to List Price Ratio

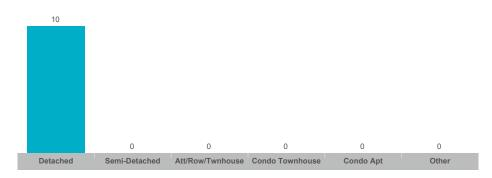




Average/Median Selling Price



Number of New Listings




Sales-to-New Listings Ratio

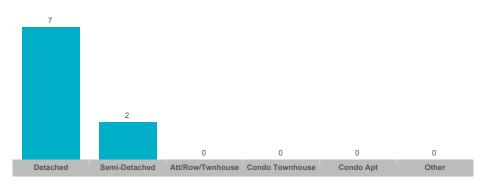


Average Days on Market



Average Sales Price to List Price Ratio

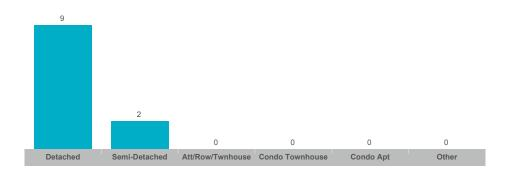




Average/Median Selling Price



Number of New Listings



Sales-to-New Listings Ratio

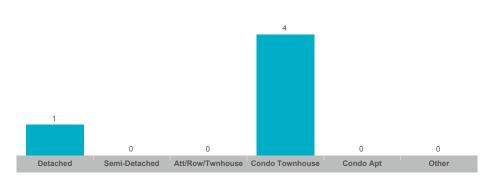


Average Days on Market



Average Sales Price to List Price Ratio

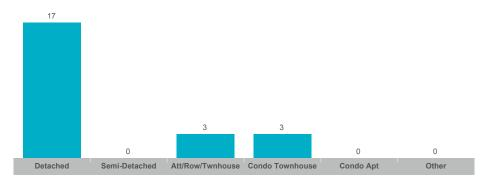




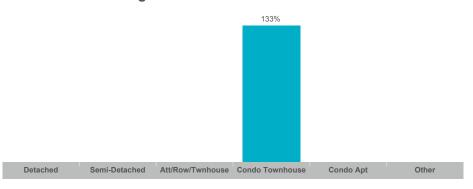
Average/Median Selling Price



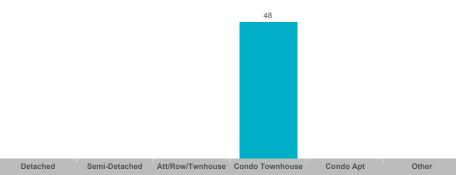
Number of New Listings



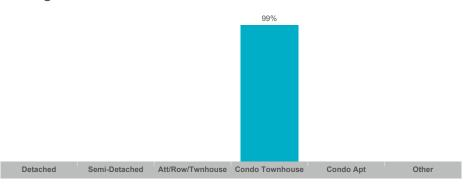
Sales-to-New Listings Ratio

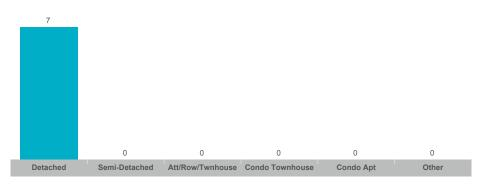


Average Days on Market



Average Sales Price to List Price Ratio

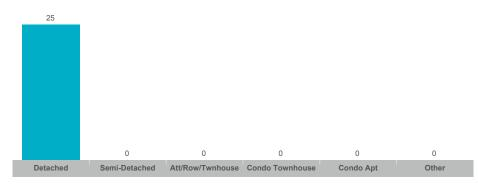




Average/Median Selling Price



Number of New Listings



Sales-to-New Listings Ratio

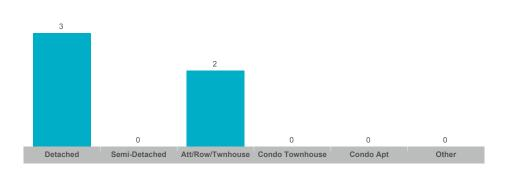


Average Days on Market



Average Sales Price to List Price Ratio

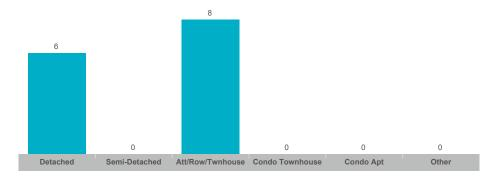




Average/Median Selling Price



Number of New Listings



Sales-to-New Listings Ratio

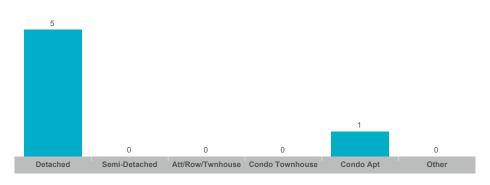


Average Days on Market



Average Sales Price to List Price Ratio

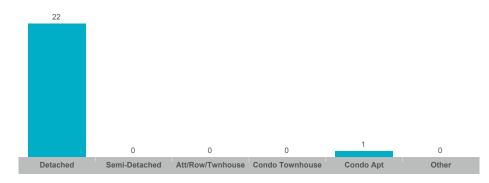





Average/Median Selling Price



Number of New Listings



Sales-to-New Listings Ratio

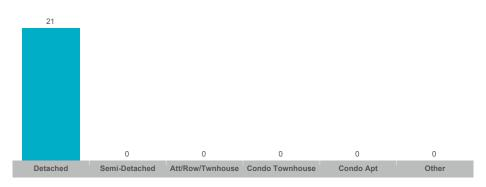


Average Days on Market



Average Sales Price to List Price Ratio

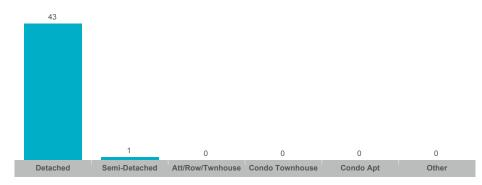




Average/Median Selling Price



Number of New Listings



Sales-to-New Listings Ratio

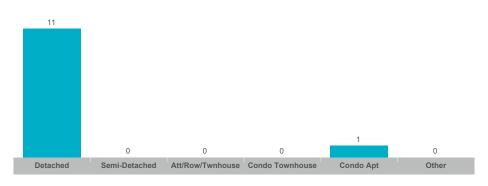


Average Days on Market



Average Sales Price to List Price Ratio

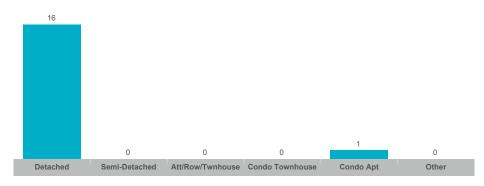




Average/Median Selling Price



Number of New Listings



Sales-to-New Listings Ratio

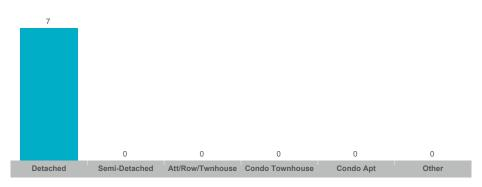


Average Days on Market



Average Sales Price to List Price Ratio

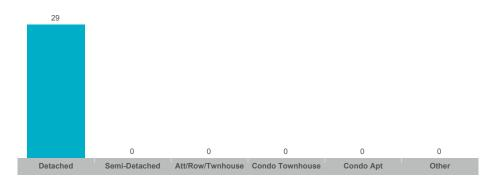




Average/Median Selling Price



Number of New Listings




Sales-to-New Listings Ratio

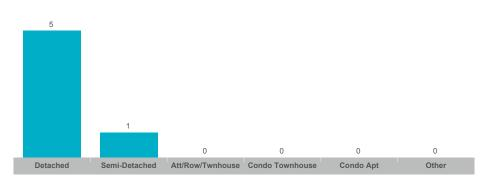


Average Days on Market



Average Sales Price to List Price Ratio

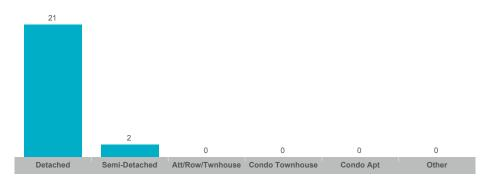




Average/Median Selling Price



Number of New Listings




Sales-to-New Listings Ratio

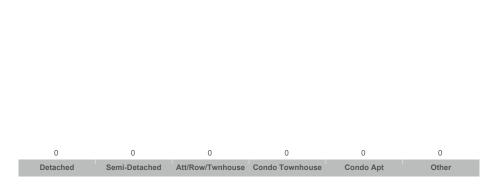


Average Days on Market



Average Sales Price to List Price Ratio





Average/Median Selling Price



Number of New Listings



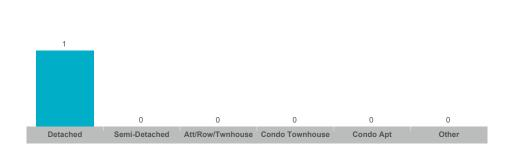
Sales-to-New Listings Ratio



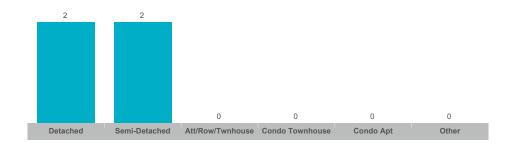
Average Days on Market

Average Sales Price to List Price Ratio

Detached Semi-	i-Detached Att/Row/Twnhouse	Condo Townhouse	Condo Apt	Other	Detached	Semi-Detached	Att/Row/Twnhouse	Condo Townhouse	Condo Apt	Other



Number of New Listings



Average Days on Market



Average/Median Selling Price

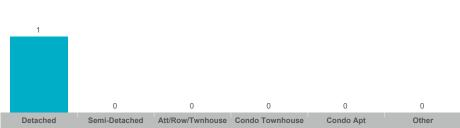


Sales-to-New Listings Ratio

Detached	Semi-Detached	Att/Row/Twnhouse	Condo Townhouse	Condo Apt	Other

Average Sales Price to List Price Ratio

Detached Semi-Detached Att/Row/Twnhouse Condo Townhouse Condo Apt Other



Average/Median Selling Price



Number of New Listings



Sales-to-New Listings Ratio



Average Days on Market

Average Sales Price to List Price Ratio

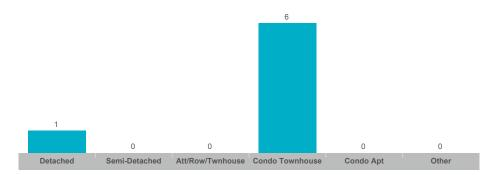
Detached	Semi-Detached	Att/Row/Twnhouse	Condo Townhouse	Condo Apt	Other	Detached	Semi-Detached	Att/Row/Twnhouse	Condo Townhouse	Condo Apt	Other

Number of Transactions 0 0 0 0 0 0 0 Detached Semi-Detached Att/Row/Twnhouse Condo Townhouse Condo Apt Other





Number of New Listings



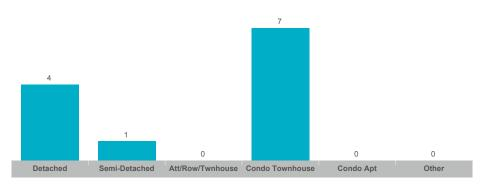
Sales-to-New Listings Ratio



Average Days on Market

Average Sales Price to List Price Ratio

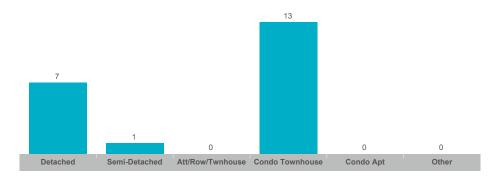
Detached	Semi-Detached	Att/Row/Twnhouse	Condo Townhouse	Condo Apt	Other	Detached	Semi-Detached	Att/Row/Twnhouse	Condo Townhouse	Condo Apt	Other



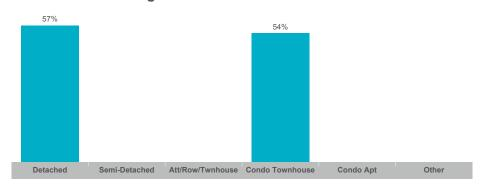
Average/Median Selling Price



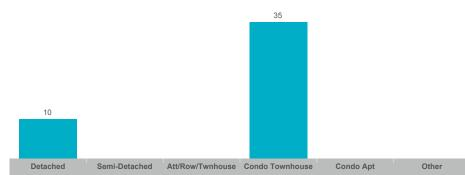
Number of New Listings



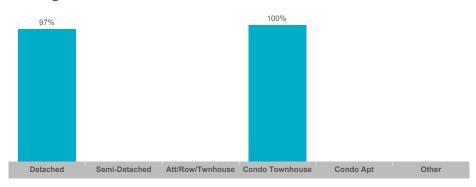
Sales-to-New Listings Ratio

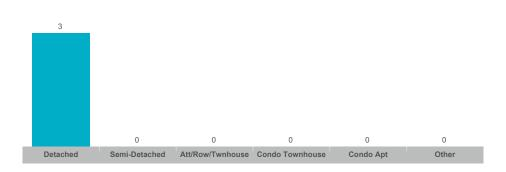


Average Days on Market



Average Sales Price to List Price Ratio

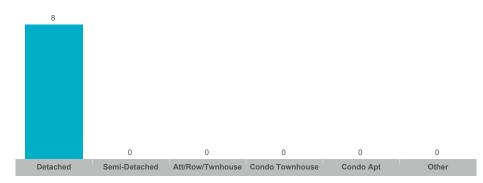




Average/Median Selling Price



Number of New Listings



Sales-to-New Listings Ratio



Average Days on Market



Average Sales Price to List Price Ratio



Number of Transactions 0 0 0 0 0 0 0 0 0 Detached Semi-Detached Att/Rov/Twnhouse Condo Townhouse Condo Apt Other





Number of New Listings





Detached Semi-Detached Att/Row/Twnhouse Condo Townhouse Condo Apt Other

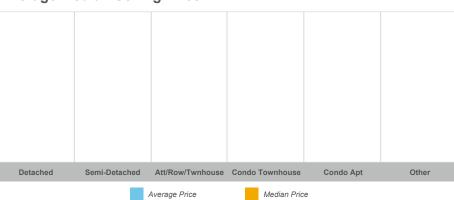
Average Days on Market

Average Sales Price to List Price Ratio

Detached Semi-Detached Att/Row/Twnhouse Condo Townhouse Condo Apt Other Detached Semi-Detached Att/Row/Twnhouse Condo Townhouse Condo Apt Other

Number of Transactions 0 0 0 0 0 0 0 0 Detached Semi-Detached Att/Row/Twnhouse Condo Townhouse Condo Apt Other





Number of New Listings



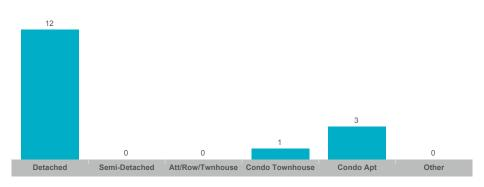


Detached Semi-Detached Att/Row/Twnhouse Condo Townhouse Condo Apt Other

Average Days on Market

Average Sales Price to List Price Ratio

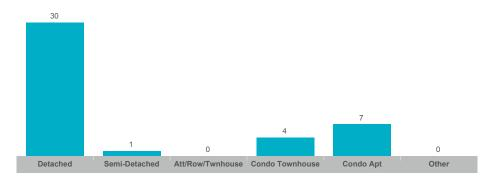
Detached Semi-Detached Att/Row/Twnhouse Condo Townhouse Condo Apt Other Detached Semi-Detached Att/Row/Twnhouse Condo Townhouse Condo Apt Other



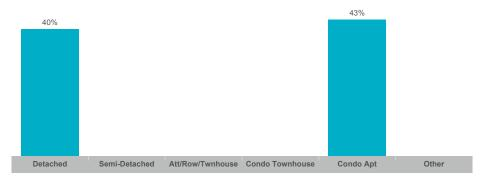
Average/Median Selling Price



Number of New Listings



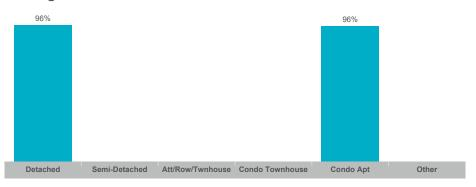
Sales-to-New Listings Ratio



Average Days on Market



Average Sales Price to List Price Ratio



Number of Transactions 0 0 0 0 0 0 0 Detached Semi-Detached Att/Row/Twnhouse Condo Townhouse Condo Apt Other





Number of New Listings



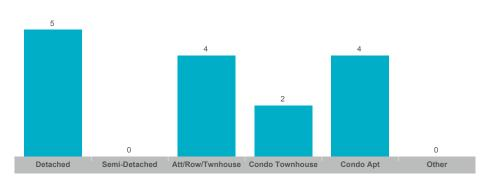


Detached Semi-Detached Att/Row/Twnhouse Condo Townhouse Condo Apt Other

Average Days on Market

Average Sales Price to List Price Ratio

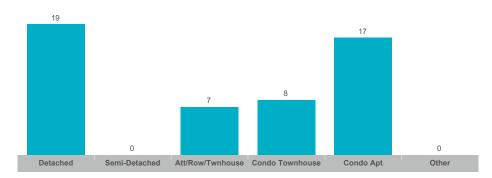
Detached Semi-Detached Att/Row/Twnhouse Condo Townhouse Condo Apt Other Detached Semi-Detached Att/Row/Twnhouse Condo Townhouse Condo Apt Other



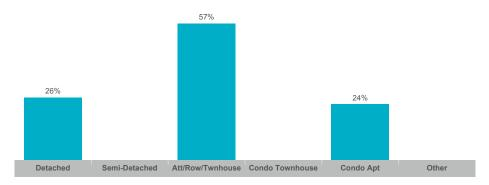
Average/Median Selling Price



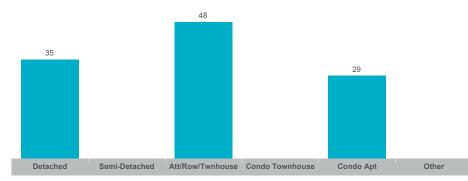
Number of New Listings



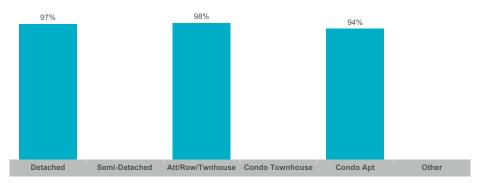
Sales-to-New Listings Ratio

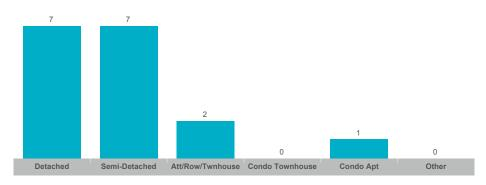


Average Days on Market

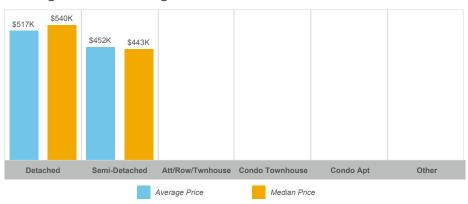


Average Sales Price to List Price Ratio

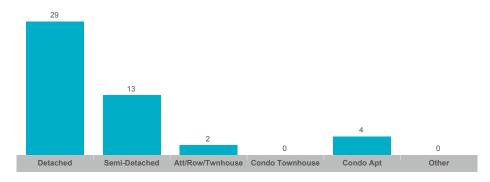




Average/Median Selling Price



Number of New Listings



Sales-to-New Listings Ratio

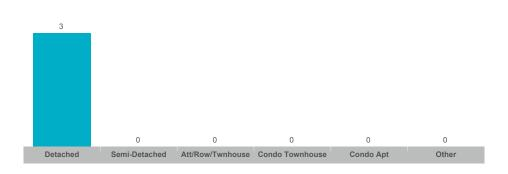


Average Days on Market



Average Sales Price to List Price Ratio

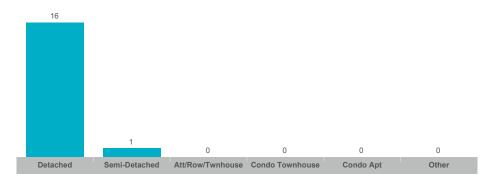




Average/Median Selling Price



Number of New Listings




Sales-to-New Listings Ratio

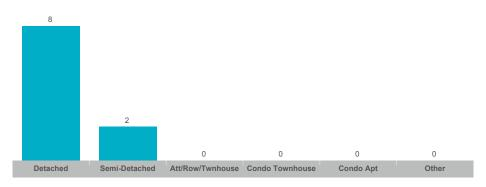


Average Days on Market



Average Sales Price to List Price Ratio

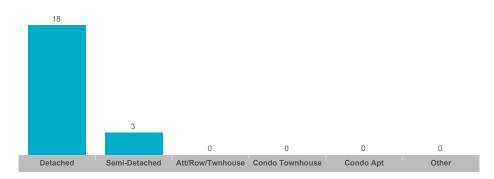




Average/Median Selling Price



Number of New Listings



Sales-to-New Listings Ratio



Average Days on Market



Average Sales Price to List Price Ratio

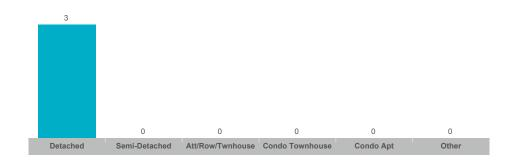




Average/Median Selling Price



Number of New Listings




Sales-to-New Listings Ratio



Average Days on Market

Average Sales Price to List Price Ratio

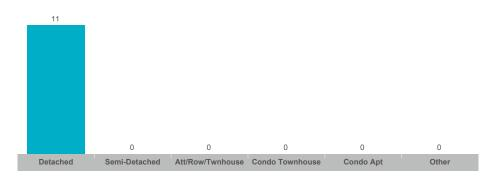
Detached	Semi-Detached	Att/Row/Twnhouse	Condo Townhouse	Condo Apt	Other	Detached	Semi-Detached	Att/Row/Twnhouse	Condo Townhouse	Condo Apt	Other



Average/Median Selling Price



Number of New Listings



Sales-to-New Listings Ratio

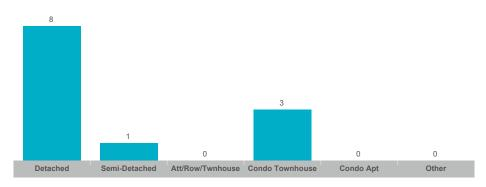


Average Days on Market



Average Sales Price to List Price Ratio

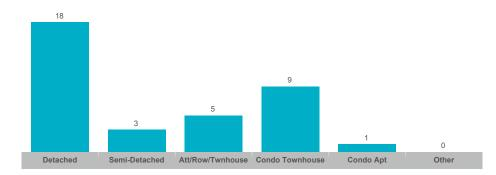




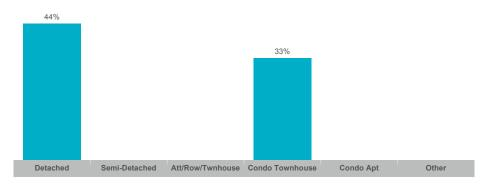
Average/Median Selling Price



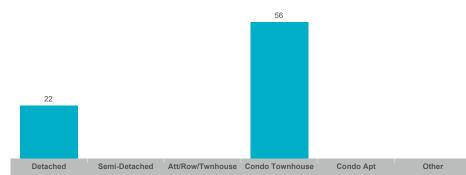
Number of New Listings



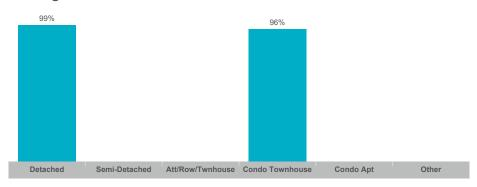
Sales-to-New Listings Ratio

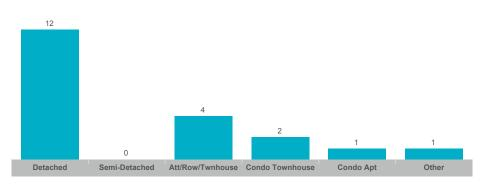


Average Days on Market



Average Sales Price to List Price Ratio

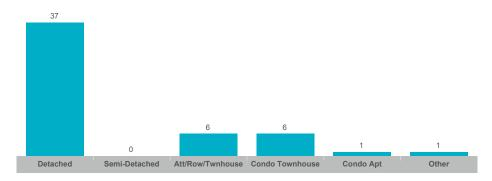




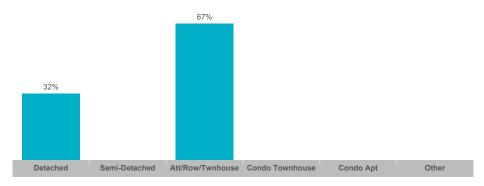
Average/Median Selling Price



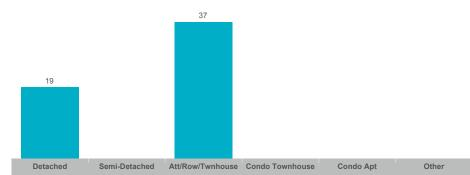
Number of New Listings



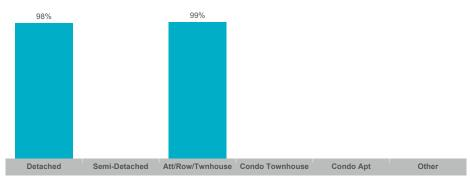
Sales-to-New Listings Ratio

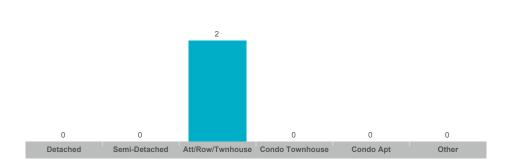


Average Days on Market

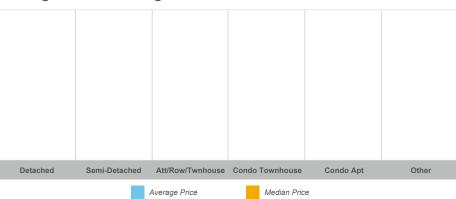


Average Sales Price to List Price Ratio

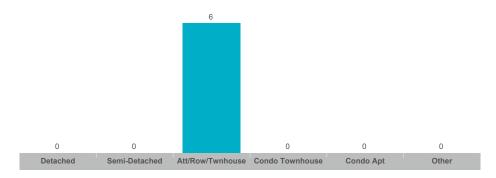




Average/Median Selling Price



Number of New Listings



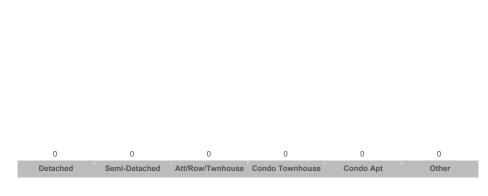
Sales-to-New Listings Ratio



Average Days on Market

Average Sales Price to List Price Ratio

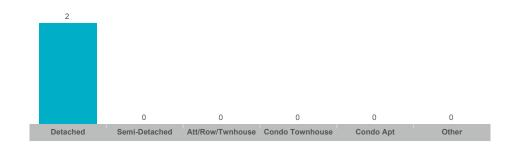
Detached	Semi-Detached	Att/Row/Twnhouse	Condo Townhouse	Condo Apt	Other	Detached	Semi-Detached	Att/Row/Twnhouse	Condo Townhouse	Condo Apt	Other



Average/Median Selling Price



Number of New Listings



Sales-to-New Listings Ratio



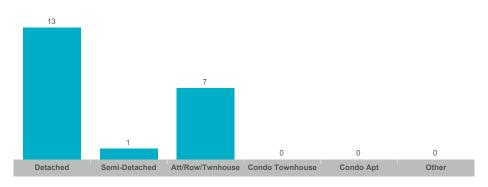
Average Days on Market

Average Sales Price to List Price Ratio

Detached	Semi-Detached	Att/Row/Twnhouse	Condo Townhouse	Condo Apt	Other	Detached	Semi-Detached	Att/Row/Twnhouse	Condo Townhouse	Condo Apt	Other

Hamilton: Mount Hope

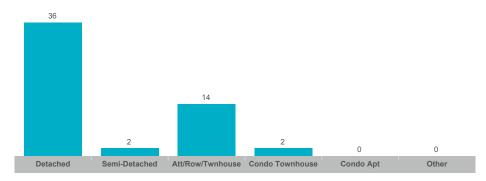
Number of Transactions



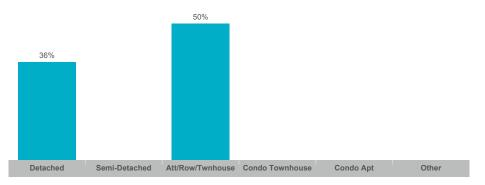
Average/Median Selling Price



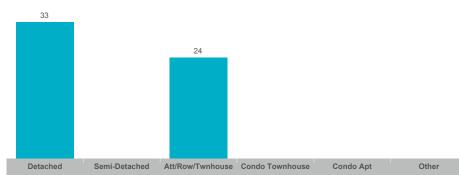
Number of New Listings



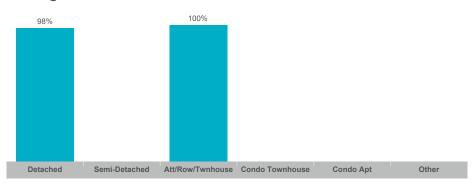
Sales-to-New Listings Ratio

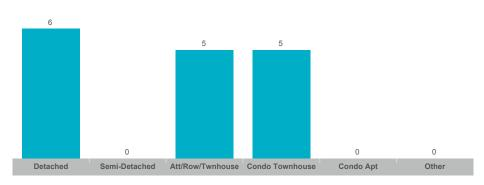


Average Days on Market



Average Sales Price to List Price Ratio

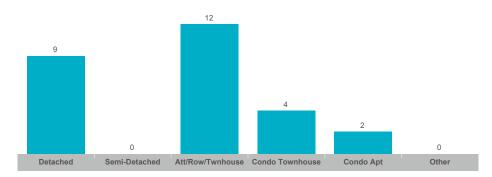




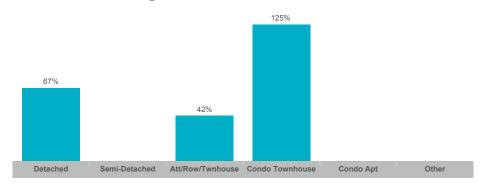
Average/Median Selling Price



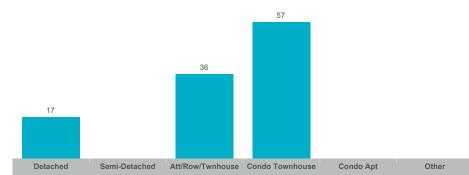
Number of New Listings



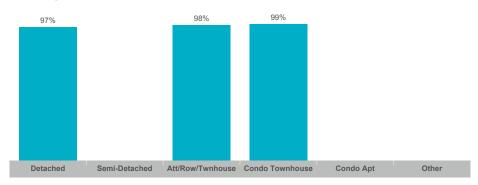
Sales-to-New Listings Ratio

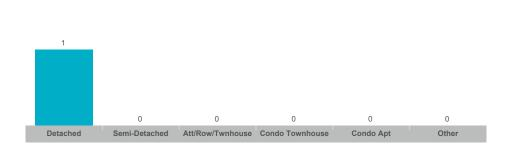


Average Days on Market



Average Sales Price to List Price Ratio

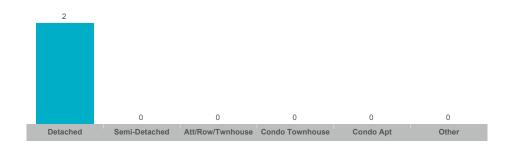




Average/Median Selling Price



Number of New Listings



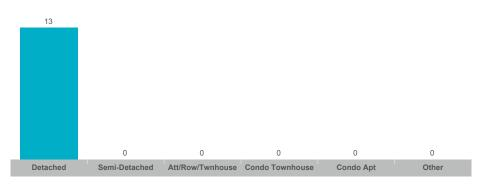
Sales-to-New Listings Ratio



Average Days on Market

Average Sales Price to List Price Ratio

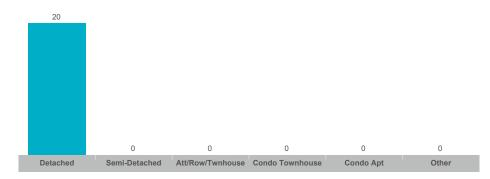
Detached Semi-Detached Att/Row/Twnhouse Condo Townhouse Condo Apt Other Detached Semi-Detached Att/Row/Twnhouse Condo Townhouse Condo Apt Other												
	Detached	Semi-Detached	Att/Row/Twnhouse	Condo Townhouse	Condo Apt	Other	Detached	Semi-Detached	Att/Row/Twnhouse	Condo Townhouse	Condo Apt	Other



Average/Median Selling Price



Number of New Listings



Sales-to-New Listings Ratio

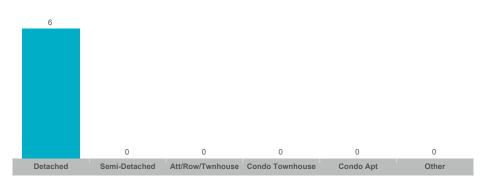


Average Days on Market



Average Sales Price to List Price Ratio

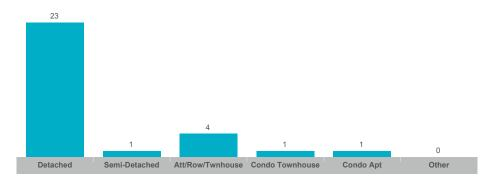




Average/Median Selling Price



Number of New Listings




Sales-to-New Listings Ratio



Average Days on Market



Average Sales Price to List Price Ratio



Number of Transactions 0 0 0 0 0 0 0 0 Detached Semi-Detached Att/Row/Twnhouse Condo Townhouse Condo Apt Other





Number of New Listings



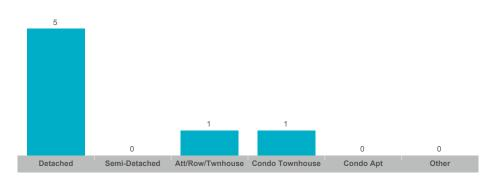


Detached Semi-Detached Att/Row/Twnhouse Condo Townhouse Condo Apt Other

Average Days on Market

Average Sales Price to List Price Ratio

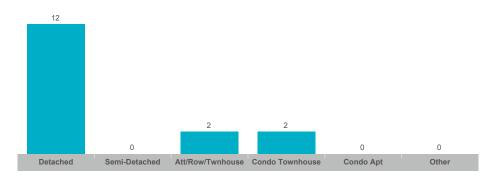
Detached Semi-Detached Att/Row/Twnhouse Condo Townhouse Condo Apt Other Detached Semi-Detached Att/Row/Twnhouse Condo Townhouse Condo Apt Other



Average/Median Selling Price



Number of New Listings



Sales-to-New Listings Ratio



Average Days on Market

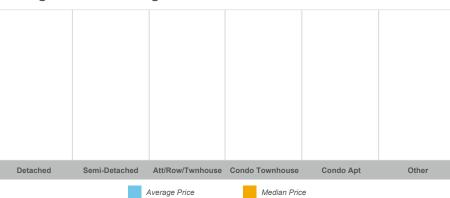


Average Sales Price to List Price Ratio



Number of Transactions 0 0 0 0 0 0 0 0 Detached Semi-Detached Att/Row/Twnhouse Condo Townhouse Condo Apt Other





Number of New Listings



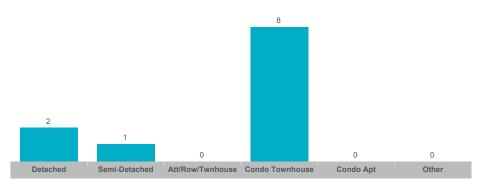


Detached Semi-Detached Att/Row/Twnhouse Condo Townhouse Condo Apt Other

Average Days on Market

Average Sales Price to List Price Ratio

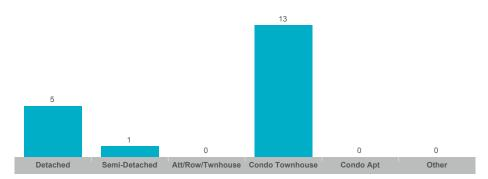
Detached Semi-Detached Att/Row/Twnhouse Condo Townhouse Condo Apt Other Detached Semi-Detached Att/Row/Twnhouse Condo Townhouse Condo Apt Other



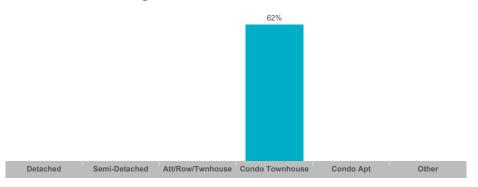
Average/Median Selling Price



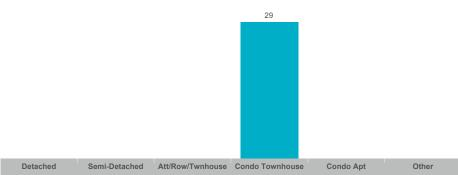
Number of New Listings



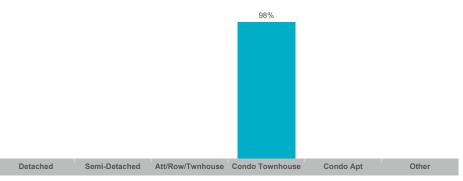
Sales-to-New Listings Ratio

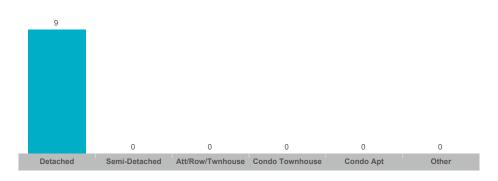


Average Days on Market



Average Sales Price to List Price Ratio

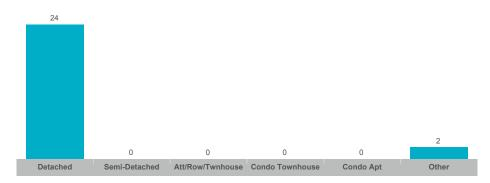




Average/Median Selling Price



Number of New Listings



Sales-to-New Listings Ratio

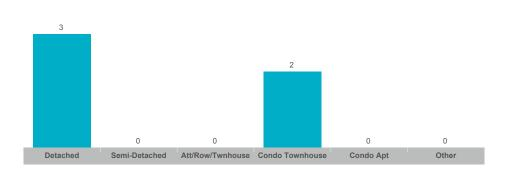


Average Days on Market



Average Sales Price to List Price Ratio

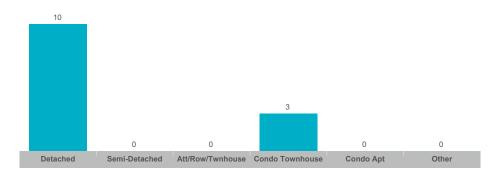




Average/Median Selling Price



Number of New Listings



Sales-to-New Listings Ratio

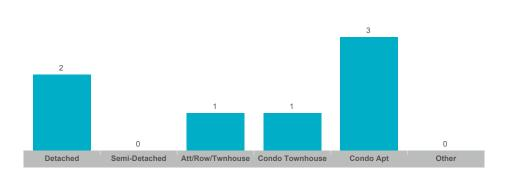


Average Days on Market



Average Sales Price to List Price Ratio

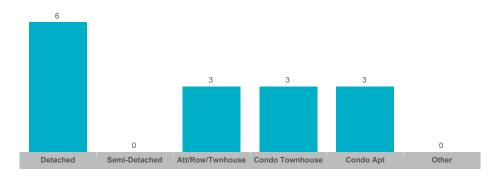




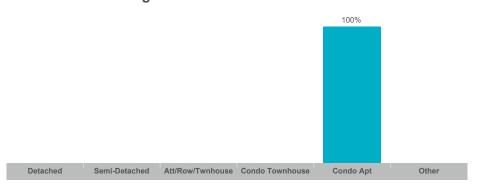
Average/Median Selling Price



Number of New Listings



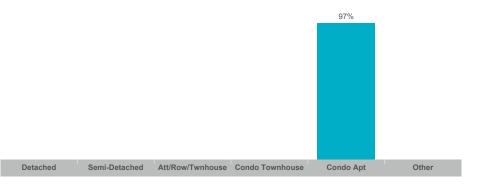
Sales-to-New Listings Ratio

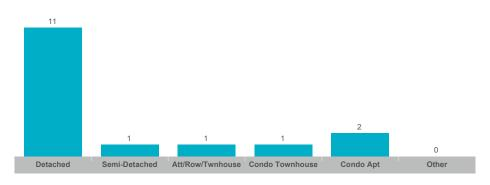


Average Days on Market



Average Sales Price to List Price Ratio

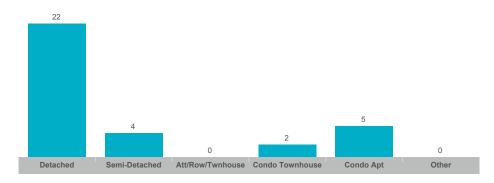




Average/Median Selling Price



Number of New Listings



Sales-to-New Listings Ratio

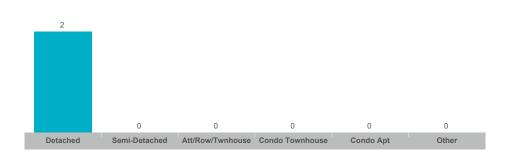


Average Days on Market



Average Sales Price to List Price Ratio

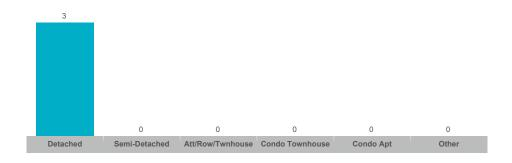




Average/Median Selling Price



Number of New Listings



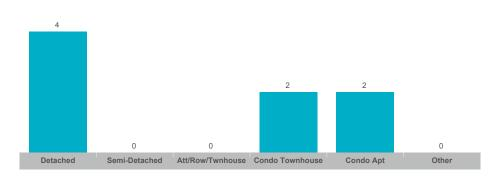
Sales-to-New Listings Ratio



Average Days on Market

Average Sales Price to List Price Ratio

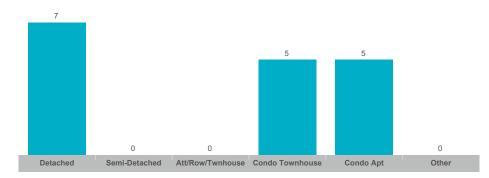
Detached	Semi-Detached	Att/Row/Twnhouse	Condo Townhouse	Condo Apt	Other	Detached	Semi-Detached	Att/Row/Twnhouse	Condo Townhouse	Condo Apt	Other



Average/Median Selling Price



Number of New Listings



Sales-to-New Listings Ratio

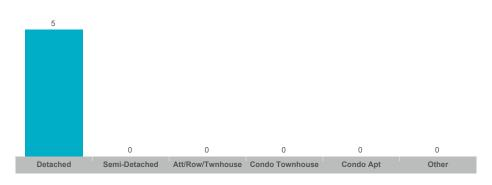


Average Days on Market



Average Sales Price to List Price Ratio

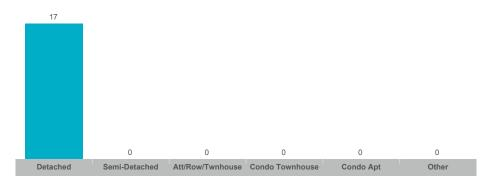




Average/Median Selling Price



Number of New Listings



Sales-to-New Listings Ratio

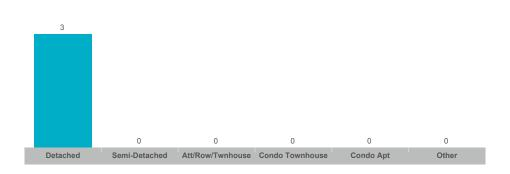


Average Days on Market



Average Sales Price to List Price Ratio

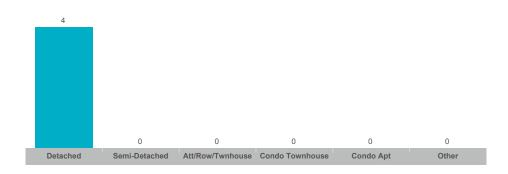




Average/Median Selling Price



Number of New Listings




Sales-to-New Listings Ratio



Average Days on Market



Average Sales Price to List Price Ratio



Att/Row/Twnhouse Condo Townhouse

0

Condo Apt

0

Other





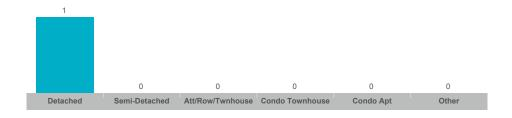
Number of New Listings

Semi-Detached

0

Detached



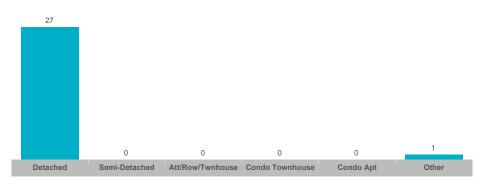


Detached Semi-Detached Att/Row/Twnhouse Condo Townhouse Condo Apt Other

Average Days on Market

Average Sales Price to List Price Ratio

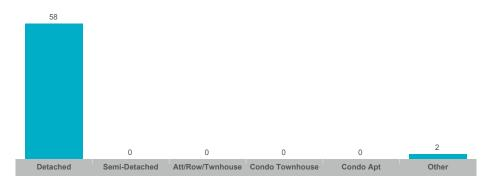
Detached	Semi-Detached	Att/Row/Twnhouse	Condo Townhouse	Condo Apt	Other	Detached	Semi-Detached	Att/Row/Twnhouse	Condo Townhouse	Condo Apt	Other



Average/Median Selling Price



Number of New Listings




Sales-to-New Listings Ratio

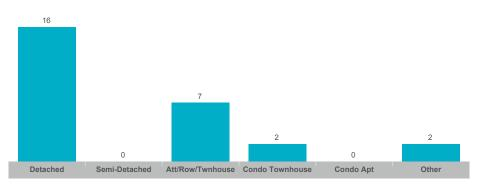


Average Days on Market



Average Sales Price to List Price Ratio

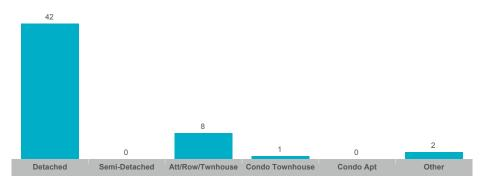




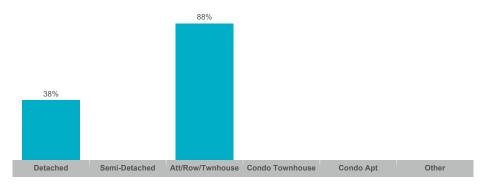
Average/Median Selling Price



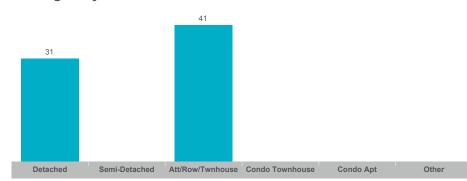
Number of New Listings



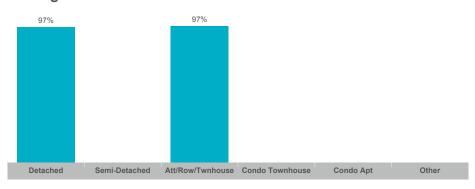
Sales-to-New Listings Ratio



Average Days on Market



Average Sales Price to List Price Ratio






Average/Median Selling Price



Number of New Listings



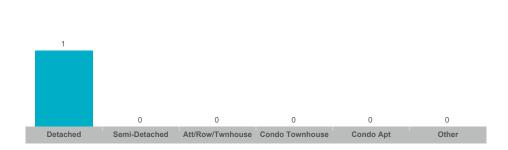
Sales-to-New Listings Ratio



Average Days on Market

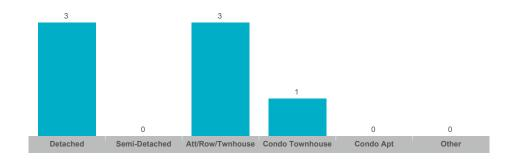
Average Sales Price to List Price Ratio

Detached S	Semi-Detached	Att/Row/Twnhouse	Condo Townhouse	Condo Apt	Other	Detached	Semi-Detached	Att/Row/Twnhouse	Condo Townhouse	Condo Apt	Other





Number of New Listings



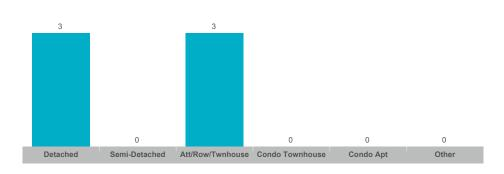
Sales-to-New Listings Ratio



Average Days on Market

Average Sales Price to List Price Ratio

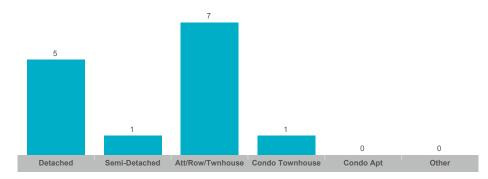
Detached	Semi-Detached	Att/Row/Twnhouse	Condo Townhouse	Condo Apt	Other	Detached	Semi-Detached	Att/Row/Twnhouse	Condo Townhouse	Condo Apt	Other



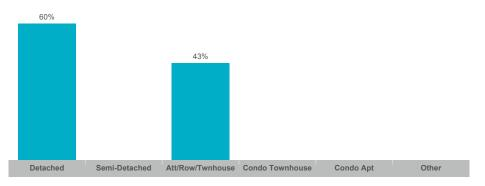
Average/Median Selling Price



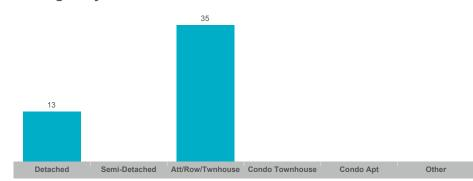
Number of New Listings



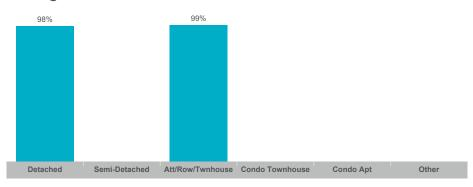
Sales-to-New Listings Ratio

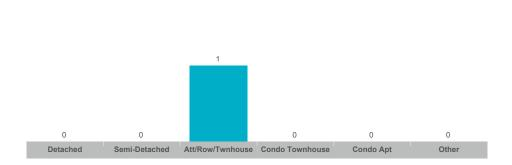


Average Days on Market

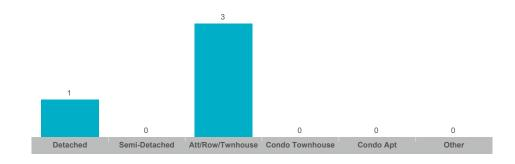


Average Sales Price to List Price Ratio





Number of New Listings



Average Days on Market



Average/Median Selling Price

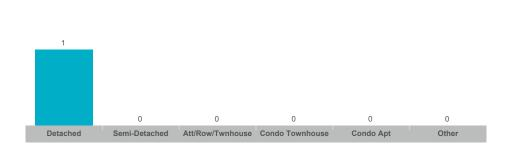


Sales-to-New Listings Ratio

Detached	Semi-Detached	Att/Row/Twnhouse	Condo Townhouse	Condo Apt	Other

Average Sales Price to List Price Ratio

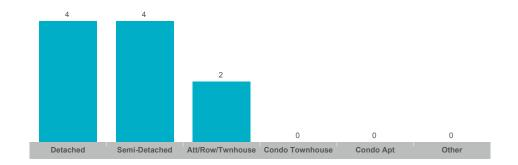
Detached Semi-Detached Att/Row/Twnhouse Condo Townhouse Condo Apt Other



Average/Median Selling Price



Number of New Listings



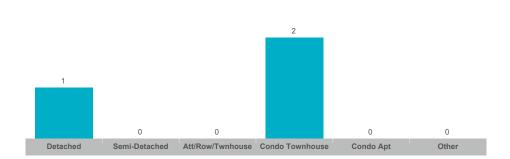
Sales-to-New Listings Ratio




Average Days on Market

Average Sales Price to List Price Ratio

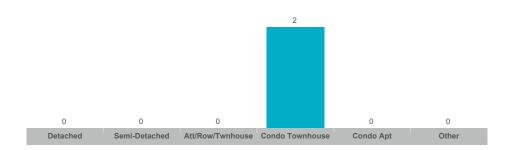
Detached	Semi-Detached	Att/Row/Twnhouse	Condo Townhouse	Condo Apt	Other	Detached	Semi-Detached	Att/Row/Twnhouse	Condo Townhouse	Condo Apt	Other



Average/Median Selling Price



Number of New Listings



Sales-to-New Listings Ratio



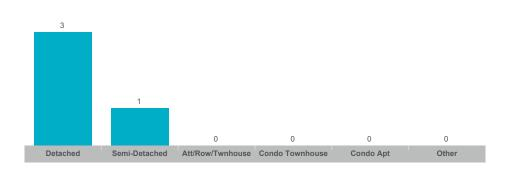
Average Days on Market

Average Sales Price to List Price Ratio

Detached	Semi-Detached	Att/Row/Twnhouse	Condo Townhouse	Condo Apt	Other	Detached	Semi-Detached	Att/Row/Twnhouse	Condo Townhouse	Condo Apt	Other

Hamilton: Southam

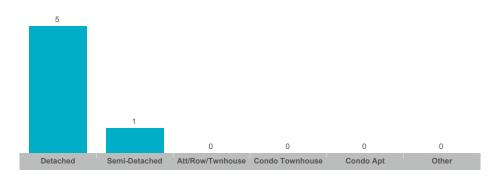
Number of Transactions



Average/Median Selling Price



Number of New Listings



Sales-to-New Listings Ratio

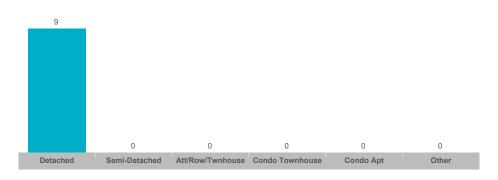


Average Days on Market



Average Sales Price to List Price Ratio

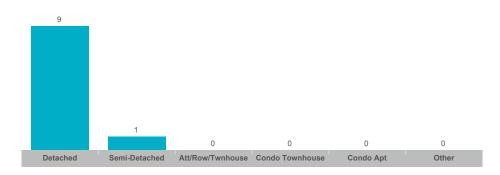




Average/Median Selling Price



Number of New Listings



Sales-to-New Listings Ratio

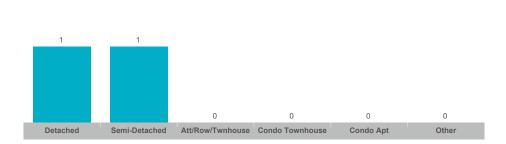


Average Days on Market



Average Sales Price to List Price Ratio

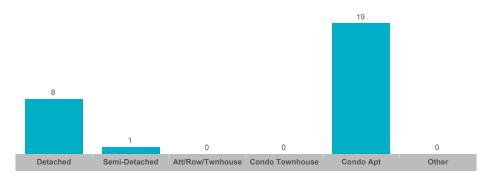




Average/Median Selling Price



Number of New Listings



Sales-to-New Listings Ratio



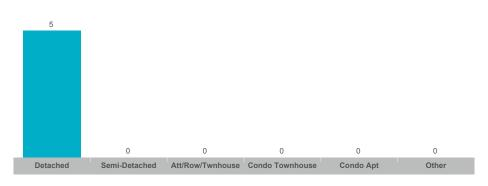
Average Days on Market

Average Sales Price to List Price Ratio

Detached	Semi-Detached	Att/Row/Twnhouse	Condo Townhouse	Condo Apt	Other	Detached	Semi-Detached	Att/Row/Twnhouse	Condo Townhouse	Condo Apt	Other

Hamilton: Stipley

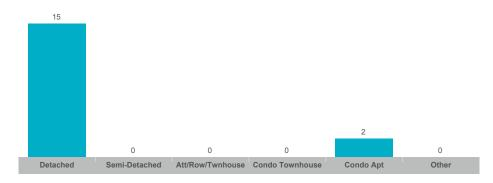
Number of Transactions




Average/Median Selling Price



Number of New Listings



Sales-to-New Listings Ratio



Average Days on Market

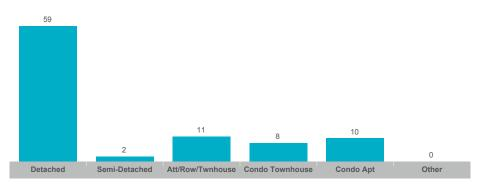


Average Sales Price to List Price Ratio



Hamilton: Stoney Creek

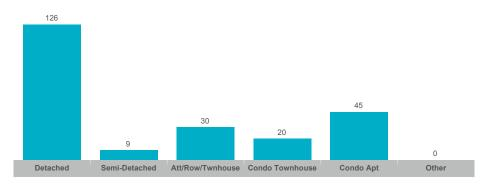
Number of Transactions



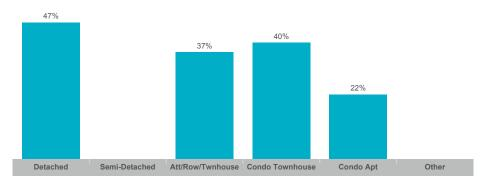
Average/Median Selling Price



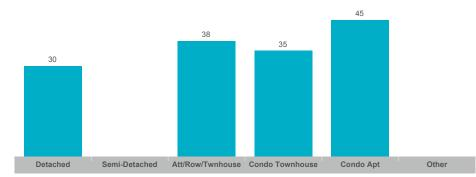
Number of New Listings



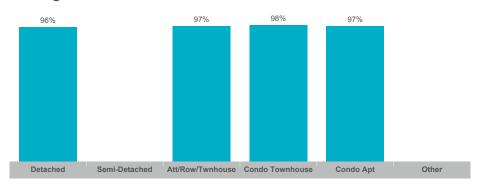
Sales-to-New Listings Ratio

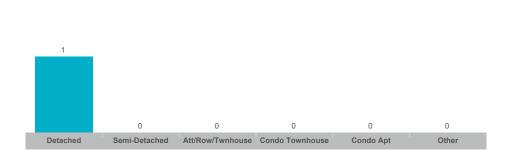


Average Days on Market



Average Sales Price to List Price Ratio

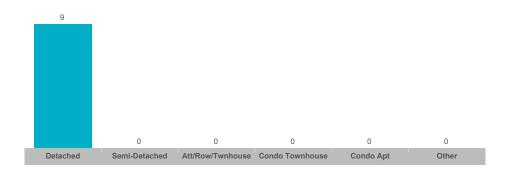




Average/Median Selling Price



Number of New Listings



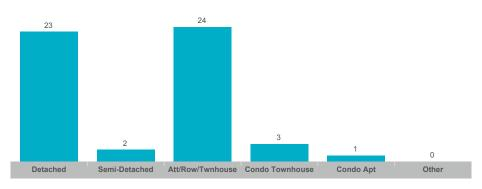
Sales-to-New Listings Ratio



Average Days on Market

Average Sales Price to List Price Ratio

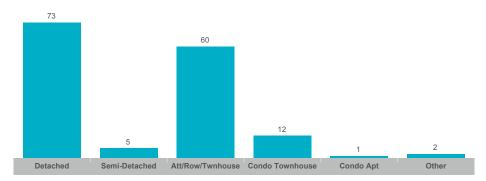
Detached	Semi-Detached	Att/Row/Twnhouse	Condo Townhouse	Condo Apt	Other	Detached	Semi-Detached	Att/Row/Twnhouse	Condo Townhouse	Condo Apt	Other



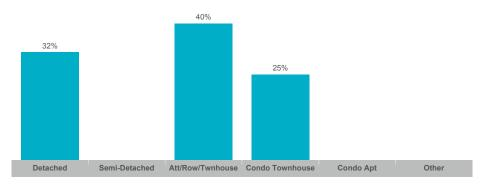
Average/Median Selling Price



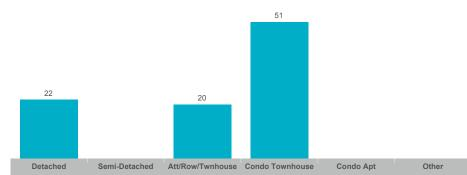
Number of New Listings



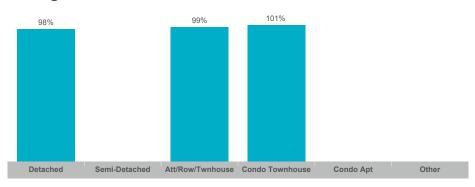
Sales-to-New Listings Ratio

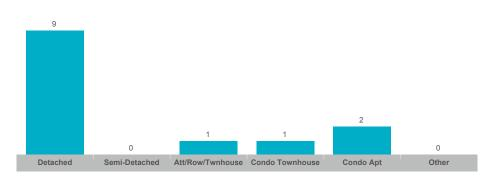


Average Days on Market



Average Sales Price to List Price Ratio

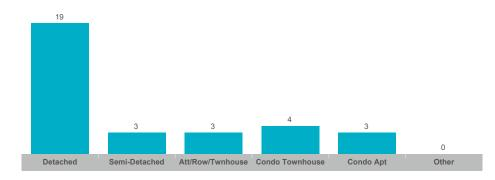




Average/Median Selling Price



Number of New Listings



Sales-to-New Listings Ratio



Average Days on Market



Average Sales Price to List Price Ratio



Number of Transactions 0 0 0 0 0 0 0 Detached Semi-Detached Att/Row/Twnhouse Condo Townhouse Condo Apt Other





Number of New Listings



Sales-to-New Listings Ratio



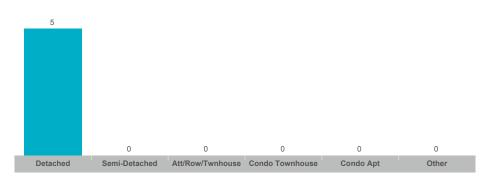
Average Days on Market

Average Sales Price to List Price Ratio

Detached Semi-Detached Att/Row/Twnhouse Condo Townhouse Condo Apt Other Detached Semi-Detached Att/Row/Twnhouse Condo Townhouse Condo Apt Other

Hamilton: Sunninghill

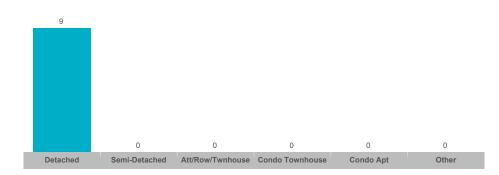
Number of Transactions



Average/Median Selling Price



Number of New Listings



Sales-to-New Listings Ratio



Average Days on Market

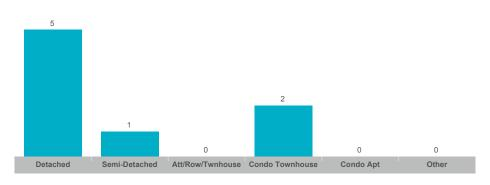


Average Sales Price to List Price Ratio



Hamilton: Templemead

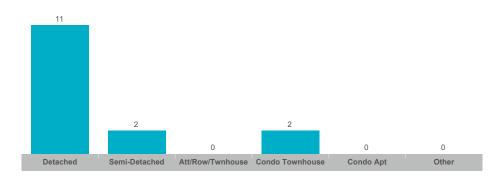
Number of Transactions



Average/Median Selling Price



Number of New Listings



Sales-to-New Listings Ratio

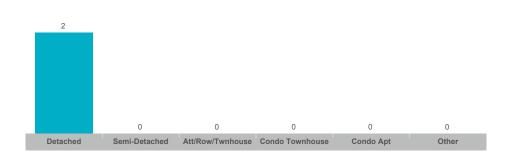


Average Days on Market



Average Sales Price to List Price Ratio

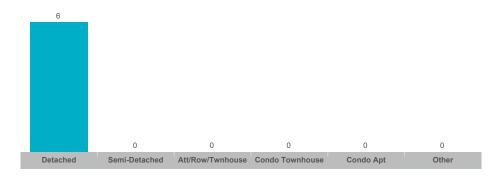




Average/Median Selling Price



Number of New Listings



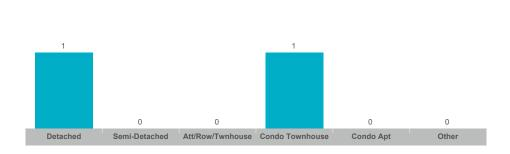
Sales-to-New Listings Ratio



Average Days on Market

Average Sales Price to List Price Ratio

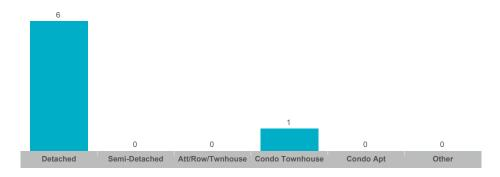
Detached	Semi-Detached	Att/Row/Twnhouse	Condo Townhouse	Condo Apt	Other	Detached	Semi-Detached	Att/Row/Twnhouse	Condo Townhouse	Condo Apt	Other



Average/Median Selling Price



Number of New Listings



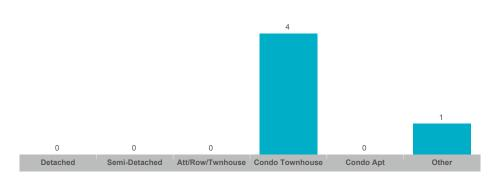
Sales-to-New Listings Ratio



Average Days on Market

Average Sales Price to List Price Ratio

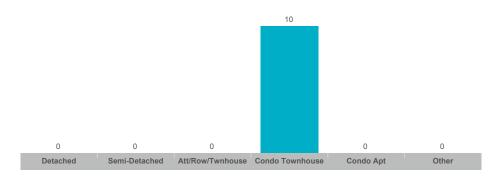
Detached	Semi-Detached	Att/Row/Twnhouse	Condo Townhouse	Condo Apt	Other	Detached	Semi-Detached	Att/Row/Twnhouse	Condo Townhouse	Condo Apt	Other



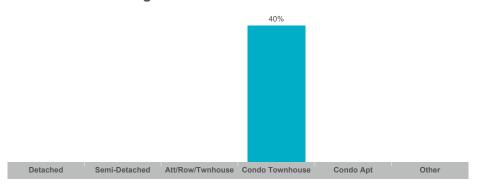
Average/Median Selling Price



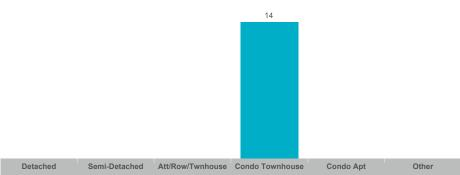
Number of New Listings



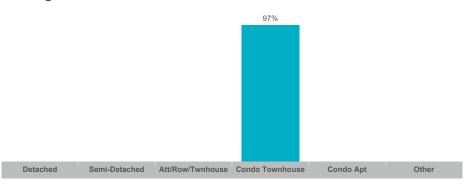
Sales-to-New Listings Ratio

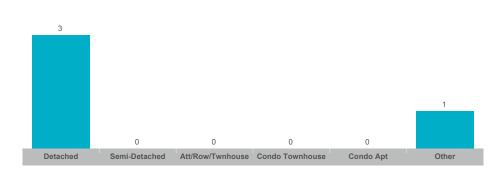


Average Days on Market



Average Sales Price to List Price Ratio

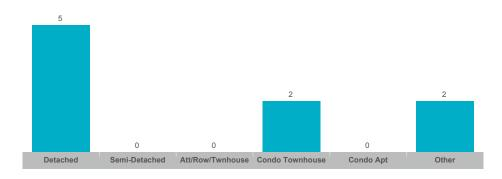




Average/Median Selling Price



Number of New Listings



Sales-to-New Listings Ratio

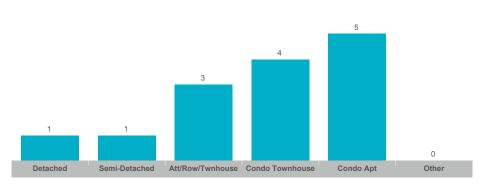


Average Days on Market



Average Sales Price to List Price Ratio

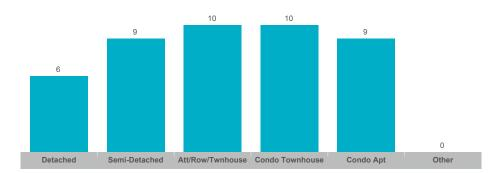




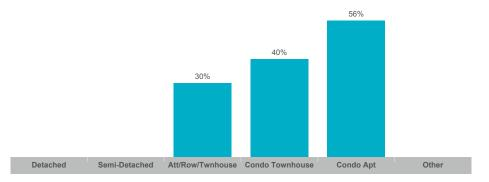
Average/Median Selling Price



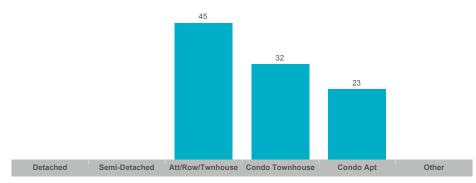
Number of New Listings



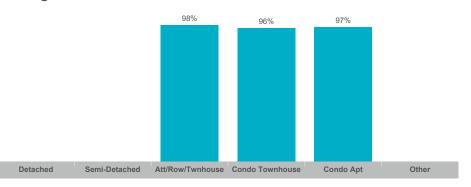
Sales-to-New Listings Ratio

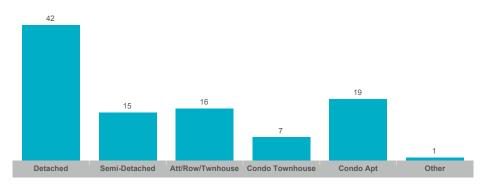


Average Days on Market



Average Sales Price to List Price Ratio

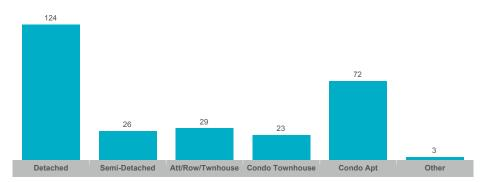




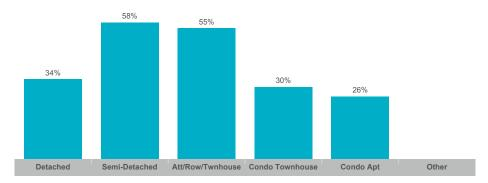
Average/Median Selling Price



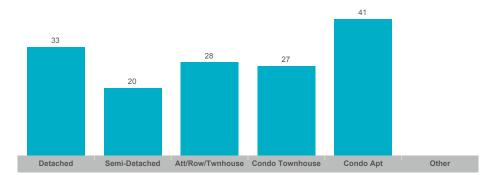
Number of New Listings



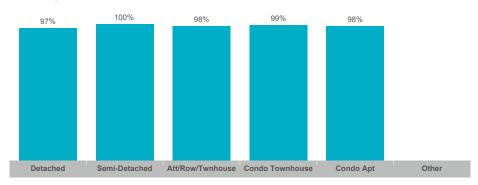
Sales-to-New Listings Ratio

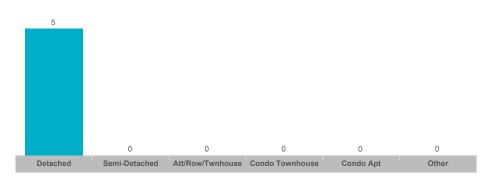


Average Days on Market



Average Sales Price to List Price Ratio

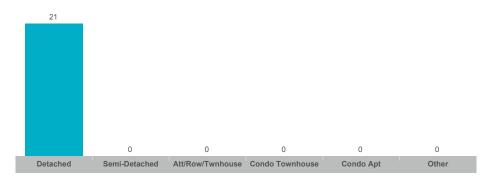




Average/Median Selling Price



Number of New Listings



Sales-to-New Listings Ratio

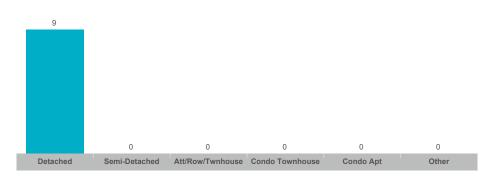


Average Days on Market



Average Sales Price to List Price Ratio

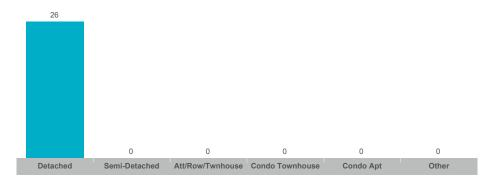




Average/Median Selling Price



Number of New Listings



Sales-to-New Listings Ratio

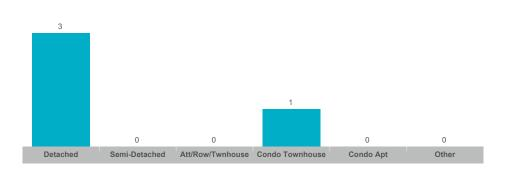


Average Days on Market



Average Sales Price to List Price Ratio

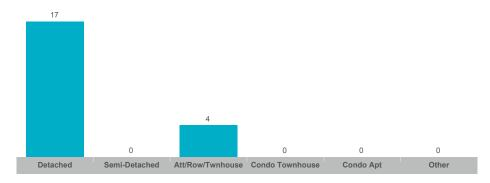




Average/Median Selling Price



Number of New Listings




Sales-to-New Listings Ratio

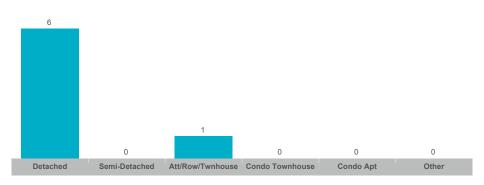


Average Days on Market



Average Sales Price to List Price Ratio

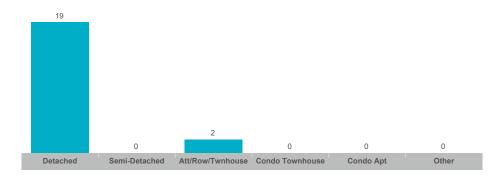




Average/Median Selling Price



Number of New Listings



Sales-to-New Listings Ratio



Average Days on Market



Average Sales Price to List Price Ratio



Other

Other

Condo Apt

Condo Apt

Number of Transactions 0 0 0 0 0 0 Detached Semi-Detached Att/Row/Twnhouse Condo Townhouse Condo Apt Other



Att/Row/Twnhouse Condo Townhouse

Median Price

Average Price

Number of New Listings

Sales-to-New Listings Ratio

Semi-Detached

Semi-Detached

Average Sales Price to List Price Ratio

Detached

Detached



Att/Row/Twnhouse Condo Townhouse

Average Days on Market

Detached Semi-Detached Att/Row/Twnhouse Condo Townhouse Condo Apt Other

Detached Semi-Detached Att/Row/Twnhouse Condo Townhouse

Townhouse Condo Apt

ot Other

Att/Row/Twnhouse Condo Townhouse

Condo Apt

Other

Average/Median Selling Price

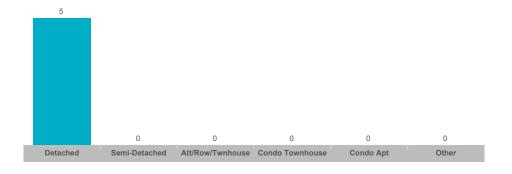


Number of New Listings

Semi-Detached

Detached







Average Days on Market

Average Sales Price to List Price Ratio

Detached Semi-Detached Att/Row/Twnhouse Condo Townhouse Condo Apt Other Detached Semi-Detached Att/Row/Twnhouse Condo Townhouse Condo Apt Other