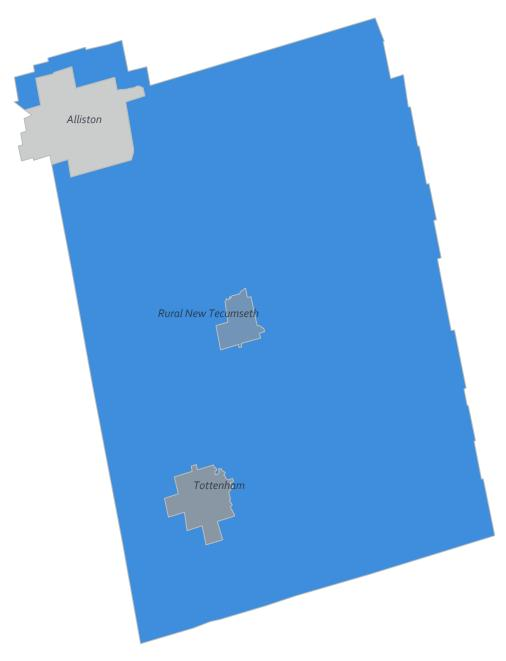
COMMUNITY HOUSING MARKET REPORT



SIMCOE - New Tecumseth

Q3 2024

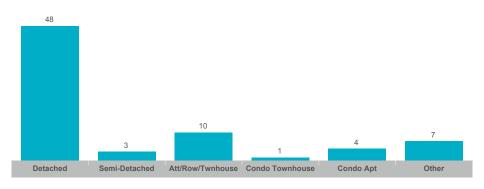


SUMMARY OF EXISTING HOME TRANSACTIONS

All Home Types 2024 Q3

New Tecumseth

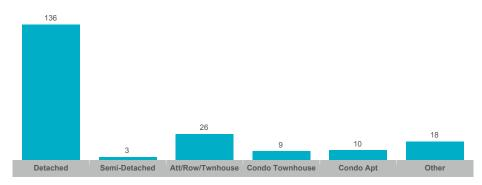
Community	Sales	Dollar Volume	Average Price	Median Price	New Listings	Active Listings	Avg. SP/LP	Avg. DOM
Alliston	73	\$59,636,228	\$816,935	\$810,000	202	129	98%	34
Beeton	16	\$12,036,500	\$752,281	\$735,500	36	21	97%	28
Rural New Tecumseth	18	\$19,328,100	\$1,073,783	\$837,500	67	49	97%	45
Tottenham	39	\$38,946,900	\$998,638	\$852,000	107	64	98%	37



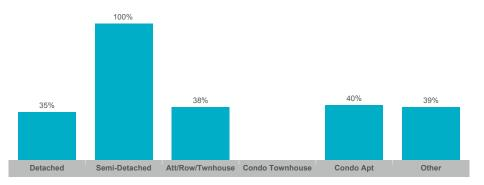
Average/Median Selling Price



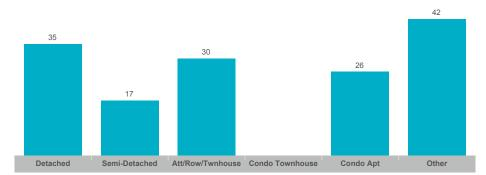
Number of New Listings



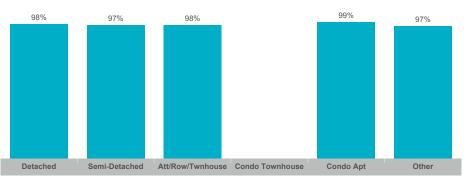
Sales-to-New Listings Ratio

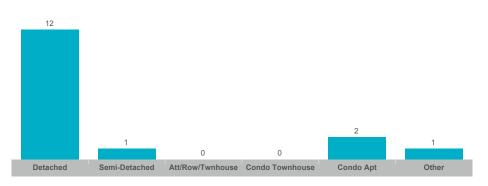


Average Days on Market



Average Sales Price to List Price Ratio

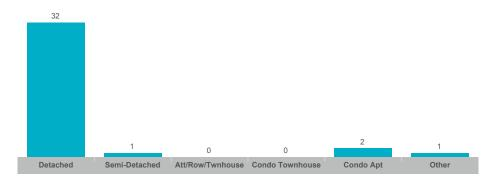




Average/Median Selling Price



Number of New Listings




Sales-to-New Listings Ratio

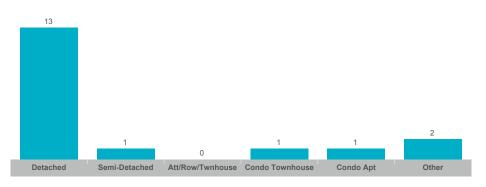


Average Days on Market



Average Sales Price to List Price Ratio

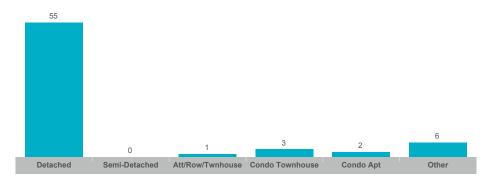





Average/Median Selling Price



Number of New Listings



Sales-to-New Listings Ratio

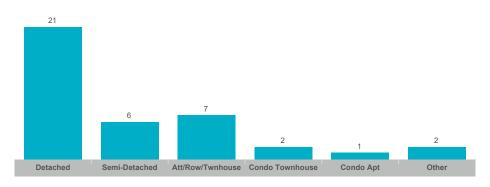


Average Days on Market



Average Sales Price to List Price Ratio

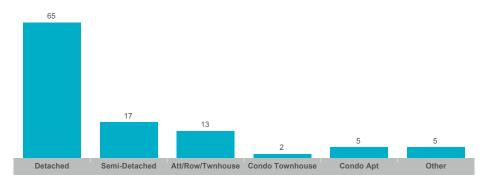




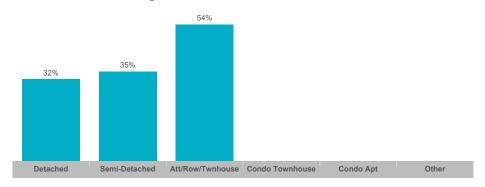
Average/Median Selling Price



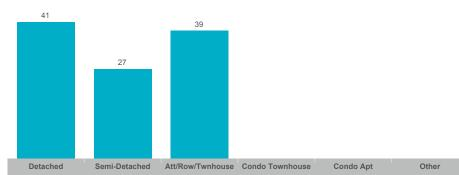
Number of New Listings



Sales-to-New Listings Ratio



Average Days on Market



Average Sales Price to List Price Ratio

