COMMUNITY HOUSING MARKET REPORT



NORTHUMBERLAND - Port Hope

Q3 2024



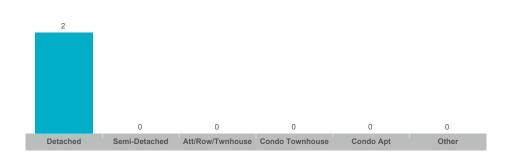
SUMMARY OF EXISTING HOME TRANSACTIONS

All Home Types 2024 Q3

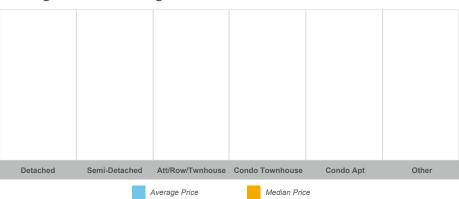
Port Hope

Community	Sales	Dollar Volume	Average Price	Median Price	New Listings	Active Listings	Avg. SP/LP	Avg. DOM
Garden Hill	2	•			1	1		
Port Hope	44	\$33,501,911	\$761,407	\$680,000	113	66	98%	28
Rural Port Hope	4	\$3,715,000	\$928,750	\$970,000	10	10	96%	33

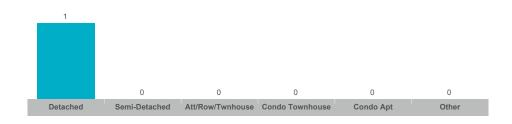
Number of Transactions



Average/Median Selling Price



Number of New Listings



Sales-to-New Listings Ratio

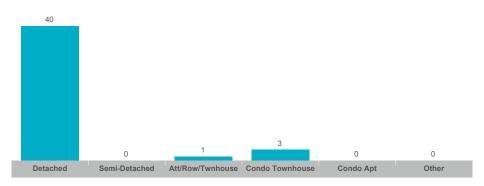


Average Days on Market

Average Sales Price to List Price Ratio

Detached Semi-Detached Att/Row/Twnhouse Condo Townhouse Condo Apt Other Detached Semi-Detached Att/Row/Twnhouse Condo Townhouse Condo Apt Other												
	Detached	Semi-Detached	Att/Row/Twnhouse	Condo Townhouse	Condo Apt	Other	Detached	Semi-Detached	Att/Row/Twnhouse	Condo Townhouse	Condo Apt	Other

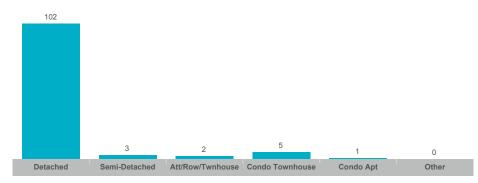
Number of Transactions



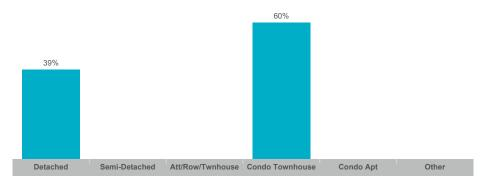
Average/Median Selling Price



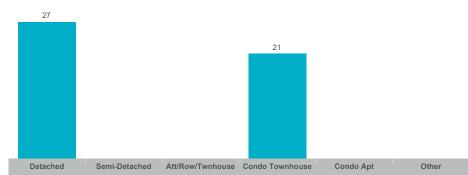
Number of New Listings



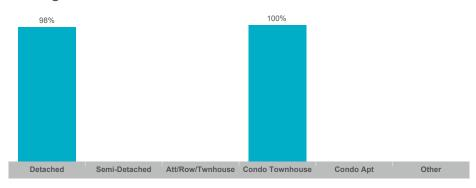
Sales-to-New Listings Ratio



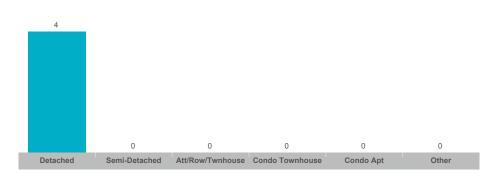
Average Days on Market



Average Sales Price to List Price Ratio



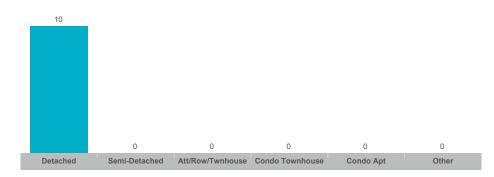
Number of Transactions



Average/Median Selling Price



Number of New Listings



Sales-to-New Listings Ratio



Average Days on Market



Average Sales Price to List Price Ratio

