# **COMMUNITY HOUSING MARKET REPORT**



**DURHAM - Scugog** Q3 2024 Rural Scugog Port Perry

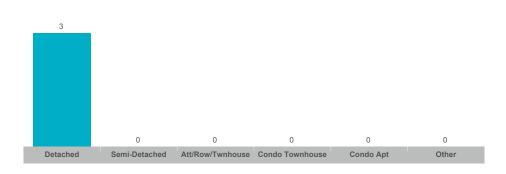
#### **SUMMARY OF EXISTING HOME TRANSACTIONS**

## All Home Types 2024 Q3

## Scugog

Community	Sales	Dollar Volume	Average Price	Median Price	New Listings	Active Listings	Avg. SP/LP	Avg. DOM
Blackstock	3	\$2,030,000	\$676,667	\$680,000	12	6	101%	40
Port Perry	39	\$43,319,315	\$1,110,752	\$998,800	102	51	99%	29
Rural Scugog	41	\$38,885,300	\$948,422	\$800,000	85	41	96%	34

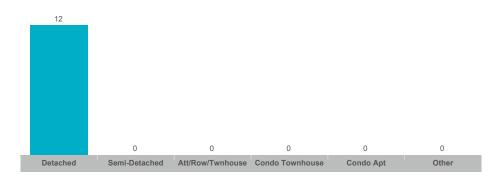
#### **Number of Transactions**



#### **Average/Median Selling Price**



#### **Number of New Listings**



#### Sales-to-New Listings Ratio



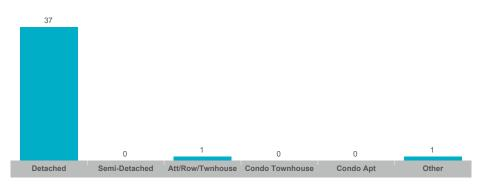
## **Average Days on Market**



#### **Average Sales Price to List Price Ratio**



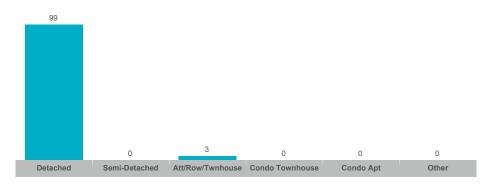
#### **Number of Transactions**



#### **Average/Median Selling Price**



#### **Number of New Listings**



#### Sales-to-New Listings Ratio



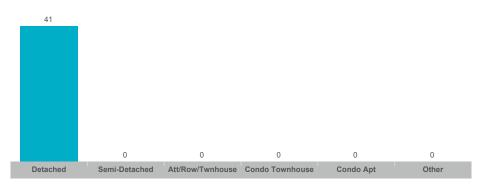
## **Average Days on Market**



## **Average Sales Price to List Price Ratio**



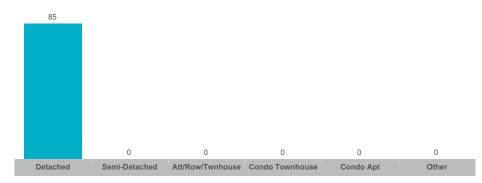
#### **Number of Transactions**



#### Average/Median Selling Price



#### **Number of New Listings**



#### Sales-to-New Listings Ratio



## **Average Days on Market**



## **Average Sales Price to List Price Ratio**

