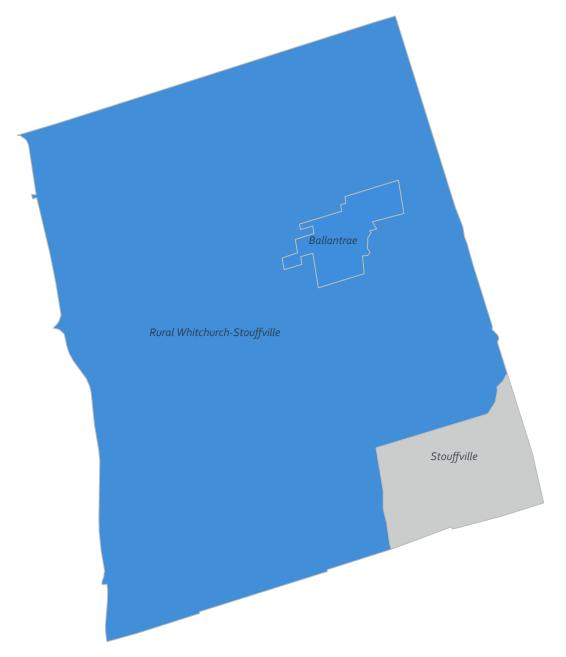
COMMUNITY HOUSING MARKET REPORT



YORK - Whitchurch-Stouffville

Q3 2024



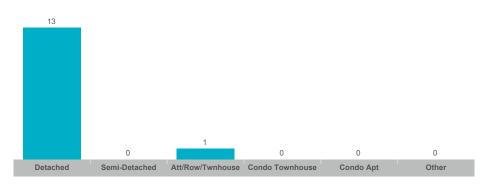
SUMMARY OF EXISTING HOME TRANSACTIONS

All Home Types 2024 Q3

Whitchurch-Stouffville

Community	Sales	Dollar Volume	Average Price	Median Price	New Listings	Active Listings	Avg. SP/LP	Avg. DOM
Ballantrae	14	\$19,850,000	\$1,417,857	\$1,332,500	45	32	96%	50
Rural Whitchurch-Stouffville	24	\$55,034,400	\$2,293,100	\$2,023,500	106	92	94%	45
Stouffville	102	\$120,390,841	\$1,180,302	\$1,113,000	268	149	99%	28

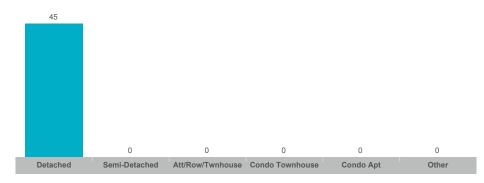
Number of Transactions




Average/Median Selling Price



Number of New Listings



Sales-to-New Listings Ratio



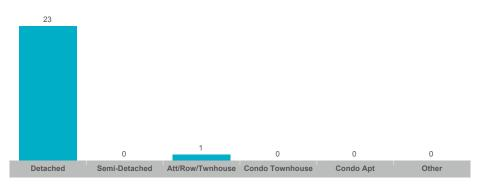
Average Days on Market



Average Sales Price to List Price Ratio



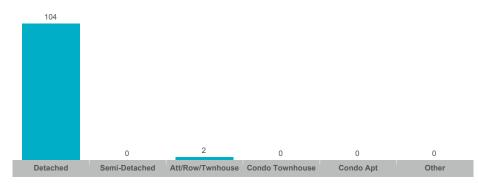
Number of Transactions



Average/Median Selling Price



Number of New Listings



Sales-to-New Listings Ratio



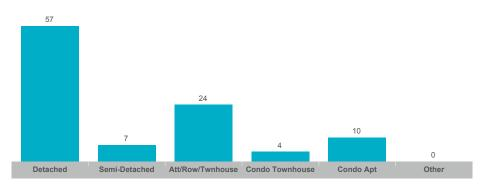
Average Days on Market



Average Sales Price to List Price Ratio



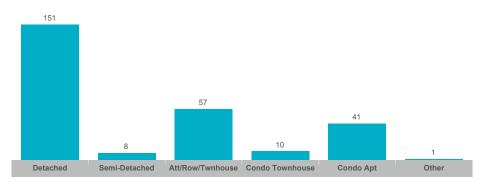
Number of Transactions



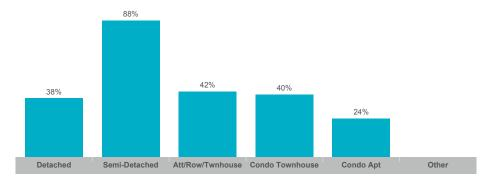
Average/Median Selling Price



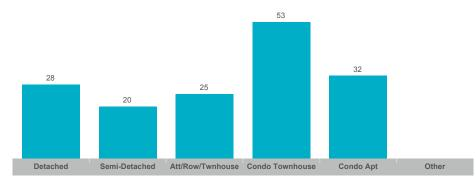
Number of New Listings



Sales-to-New Listings Ratio



Average Days on Market



Average Sales Price to List Price Ratio

