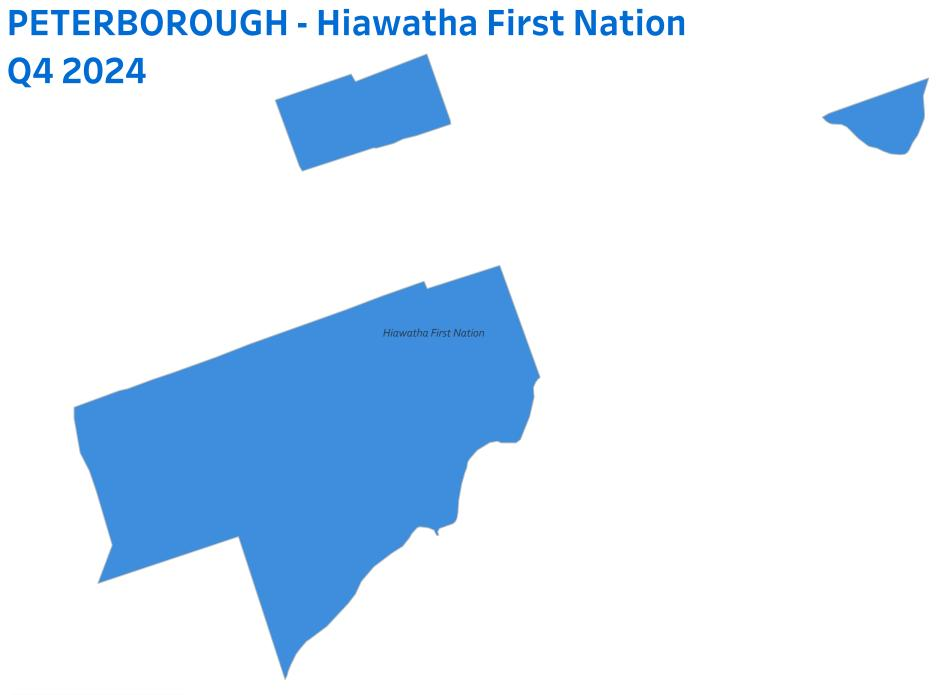
COMMUNITY HOUSING MARKET REPORT





SUMMARY OF EXISTING HOME TRANSACTIONS

All Home Types 2024 Q4

Hiawatha First Nation

Community	Sales	Dollar Volume	Average Price	Median Price	New Listings	Active Listings	Avg. SP/LP	Avg. DOM
Hiawatha First Nation	1				0.000	0.000		

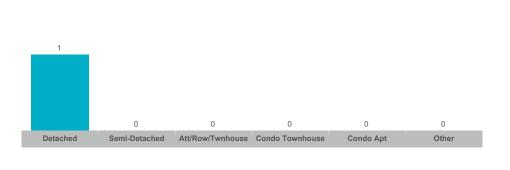
The source of all slides is the Toronto Regional Real Estate Board. Some statistics are not reported when the number of transactions is two (2) or less. Statistics are updated on a monthly basis. Quarterly community statistics in this report may not match quarterly sums calculated from past TRREB publications.

1

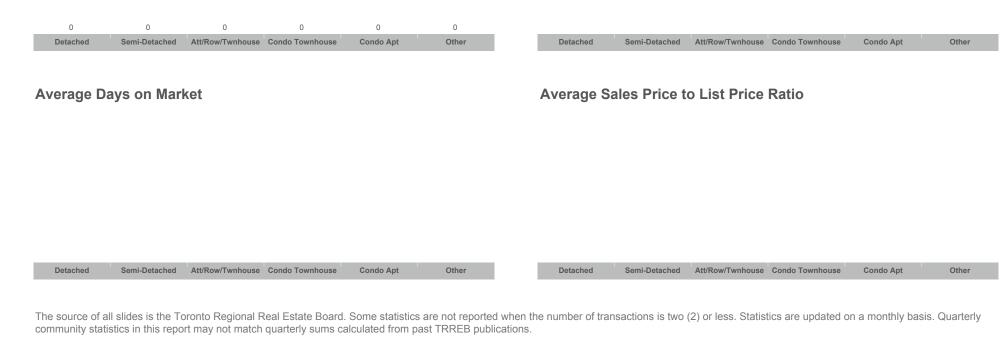
2

Toronto Regional Real Estate Board

Number of Transactions



Number of New Listings



Average/Median Selling Price



Sales-to-New Listings Ratio